JSE Derivatives Trading System API Equity and Commodity Derivatives, Global Market



Created by: STT

Reviewed by: Matthias Kempgen

Quality Assured: Project Office; Matthias Kempgen

Approved by: Matthias Kempgen
Date: 06 April 2011
Version: Ver.2 Rev.16

Table of Contents

1.	Refer	rences	9
2.	Versi	ion Control	9
3.	Inten	ded Audience	21
4.	Syste	em Description	21
4.1	Ir	ntroduction	21
4.2	С	Connecting to a market	21
4.3	Т	CP/IP Transport system	21
4.4	F	ield Formats	22
4.5	M	Message Headers	22
4.6	С	Compression	24
4.7	L	arge Data Transmission	25
4.8	s	Subscription to Instrument Update Messages	25
4.9	Α	acknowledgement of messages	25
4.1	0 C	Complex Instruments	26
4.1	1 P	Process Flow	27
4	1.11.1 T	he Login Process	27
4	l.11.2 l'ı	m Alive from Orion System	27
2	I.11.3 H	leartbeat to the Orion System	27
2	1.11.4 C	Changing Password	27
4	1.11.5 R	Requesting Data	27
4	I.11.6 S	Subscribing to Contract Display Updates	27
2	1.11.7 U	In-Subscribing from Contract Display Updates	28
2	1.11.8 R	Re-Request of Display Updates	28
4	I.11.9 O	Onscreen Activity	28
2	1.11.10	Report Only Activity	28
2	1.11.11	Post Deal Management Activity	29
	1.11.12	Entity Administration Activity	29

4.11.1	Agricultural Physical Delivery and Silo Certificate Activity	29
4.11.1	14 Auto Quote Activity	29
4.12	Authorisation of messages and Initial Margin Limits	30
4.13	Market Data levels on 59 and 99 messages	31
4.14	Principle Agency indicator	31
4.15	Servicing message from TCP IP	31
4.16	Anonymous Trading – ADDED to API Version 2 published on 18 32	8 February 2009
4.17	Mutual Market Access	32
4.18	Automated Applications connecting to NUTRON	33
5. Lo	g In Process Message	35
5.1	Establish a connection to the market	35
5.2	Market encryption key	35
5.3	Sending the login message	35
5.3.1	Encrypted Password, User Name and Domain	36
5.4	I'm Alive	36
6. Da	ta Sources	37
6.1	Historical Data	37
6.2	Error and Information Messages	37
6.3	DOS Date Format	37
6.4	Requesting Data	38
6.5	123 Messages vs. 36 Messages	38
6.6	Market Display data	38
6.7	Instrument, Date and Strike Sequences	39
6.8	Entity Codes	40
6.9	Contract Character Convention	41
6.9.1	Type Convention	41
6.9.2	Year Convention	41
6.9.3	Month Convention	41
6.9.4	Day Convention	41

6.9.5	Contract Code Description and Implementation	41
6.10	Origin field Descriptions	42
6.11	Reason field Descriptions	43
7. Inp	ut Messages	44
7.1	Connection Messages	44
7.1.1	Encryption	44
7.1.2	Log in Message – Message type 0	44
7.1.3	Log out Message – Message type 4	45
7.1.4	Re Request – Message type 3	45
7.1.5	Password Change Message – Message type 88	46
7.2	Subscription Messages	46
7.2.1	Unsubscribe Contract – Message type 42	46
7.2.2	Option Contract Subscription – Message type 67	47
7.2.3	Future Contract Subscription – Message type 99	47
7.2.4	Option Statistics Request – Message type 135	47
7.3	Order Insert/Suspend/Cancel Messages	48
7.3.1	Suspend/Delete Active Order Message – Message type 8	48
7.3.2	Delete Order Message – Message type 15	48
7.3.3	Resubmit Order Message – Message type 27	48
7.3.4	Order Insert Message – Message type 56	49
7.3.5	Cancel All Active Orders Message – Message type 85	51
7.3.6	Reduce Active Order Quantity – Message type 104	52
7.3.7	Edit Suspended Order – Message type 118	52
7.3.8	Edit Active Order By Active Order Sequence Number– Message type 160	53
7.3.9	Edit Active Order By User Reference Number- Message type 161	54
7.3.10	Cancel Order By User Reference Number- Message type 162	55
7.4	Report Only Messages	55
7.4.1	Split Deal Message – Message Type 22	55
7.4.2	Cumulate Deal Message – Message type 24	56

7.4.3	Edit Report Only Deal – Message type 26	56
7.4.4	Insert Report Only Deal – Message type 28	56
7.4.5	Other Reported Transactions – Message type 29	56
7.4.6	Unmatched Deal Delete – Message type 30	59
7.4.7	Option Exercise – Message type 31	59
7.4.8	Option Abandon – Message type 33	60
7.4.9	Unmatched Deal Accept – Message type 40	60
7.4.10	7 Tri-part Deal Entry – Message type 62	61
7.4.1	1 Assign Deal – Message type 64	61
7.4.12	2 Position Roll Forward – Message type 115	61
7.5	Entity Administration Messages	62
7.5.1	Change Member Message Subscription – Message Type 7	62
7.5.2	Change Member Limits – Message type 6	62
7.5.3	Create Client Message – Message type 102	63
7.5.4	Client Verification message – Message type 124	66
7.6	Physical Delivery/Silo Certificate messages (Agricultural Market only)	67
7.6.1	Add Silo Certificate – Message type 129	67
7.6.2	Edit Silo Certificate – Message type 131	67
	Edit Silo Certificate – Message type 131 se see 7.6.1 for the message structure.	67 67
Pleas	5 ,,	
Pleas 7.6.3	se see 7.6.1 for the message structure.	67
Pleas 7.6.3 7.6.4	se see 7.6.1 for the message structure. Add new Physical Delivery – Message type 128	67 67 68
Pleas 7.6.3 7.6.4 7.6.5	Add new Physical Delivery – Message type 128 Allocation of Delivery – Message type 137	67 67
Pleas 7.6.3 7.6.4 7.6.5 7.6.6	Add new Physical Delivery – Message type 128 Allocation of Delivery – Message type 137 Delete Silo Certificate – Message type 136	67 67 68 69
Pleas 7.6.3 7.6.4 7.6.5 7.6.6	Add new Physical Delivery – Message type 128 Allocation of Delivery – Message type 137 Delete Silo Certificate – Message type 136 Verify Silo Certificate – Message type 129	67 67 68 69
Pleas 7.6.3 7.6.4 7.6.5 7.6.6 7.6.7	Add new Physical Delivery – Message type 128 Allocation of Delivery – Message type 137 Delete Silo Certificate – Message type 136 Verify Silo Certificate – Message type 129 Mark Delivery as EFP – Message type 143	677 688 699 699 699
Pleas 7.6.3 7.6.4 7.6.5 7.6.6 7.6.7	Add new Physical Delivery – Message type 128 Allocation of Delivery – Message type 137 Delete Silo Certificate – Message type 136 Verify Silo Certificate – Message type 129 Mark Delivery as EFP – Message type 143 Request data retrieval	67 67 68 69 69
Pleas 7.6.3 7.6.4 7.6.5 7.6.6 7.6.7 7.7.1	Add new Physical Delivery – Message type 128 Allocation of Delivery – Message type 137 Delete Silo Certificate – Message type 136 Verify Silo Certificate – Message type 129 Mark Delivery as EFP – Message type 143 Request data retrieval Request data retrieval – Message type 36	677 688 699 699 699
Pleas 7.6.3 7.6.4 7.6.5 7.6.6 7.6.7 7.7 7.7.1	Add new Physical Delivery – Message type 128 Allocation of Delivery – Message type 137 Delete Silo Certificate – Message type 136 Verify Silo Certificate – Message type 129 Mark Delivery as EFP – Message type 143 Request data retrieval Request data retrieval – Message type 36 Request Daily Trend - Message type 61	67 68 69 69 69 69 72

7.11.1	Subscribing to contract – Message 151	73
7.11.2	2 Entering a bid during auction – Message 130	73
7.11.3	B Deleting a bid during auction – Message 132	73
7.11.4	Retrieving Depth on Silo Certificate Auction Contract – Message 152	73
7.11.5	5 Overview of process flow	74
8. Ou	tput Messages	78
8.1	Session key Challenge - Message 16	78
8.2	Successful log in response – Message 1	78
8.3	Display/Price Update Message - Message Type 59	79
8.3.1	Display Update Message – Message Type 59 Display	79
8.3.2	Display Update Message – Message Type 59 Depth Data	81
8.4	Info and Error Return Messages – Message 125	82
8.5	Order Rejection Message – Message 126	82
8.6	Daily Trend Reply – Message 61	83
8.7	Heart Beat – Message 10	83
8.8	Market Time Change – Message 140	83
9. Do	wnload data structures	85
9.1	Request Data Header – Message Type 36 and 123	85
9.2	Unmatched Deal Data - Number 10	85
9.3	Instruments data – Number 2	87
9.4	Contract Dates – Number 3	89
9.5	Strike data – Number 4	92
9.6	MTM Data – Number 16	92
9.7	Holiday Data – Number 18	93
9.8	Market Display data – Number 1	93
9.9	Active Orders data – Number 5	94
9.10	Completed Orders data - Number 7	95
9.11	Deals data – Number 8	97
9.12	Positions data – Number 9	99

9.13	Dealer data – Number 14	99
9.14	Client data - Number 12	100
9.15	Member data – Number 15	101
9.16	Skew data – Number 19	101
9.17	Dealer Risk Value Limits data – Number 24	102
9.18	Daily Rates – Number 25	102
9.19	Message Type data – Number 38	103
9.20	Tripartite Setup data – Number 61	103
9.21	Custom Future data – Number 63	104
9.22	Trace deal data – Number 64	104
9.23	Clearing member data – Number 65	105
9.24	Message Subscription data – Number 67	106
9.25	Group Definition data – Number 78	106
9.26	Fee data – Number 79	107
9.27	Fee scale data – Number 80	108
9.28	Fee Calculation data – Number 81	108
9.29	Transfer Client Member data – Number 83	109
9.30	Transfer Client data – Number 82	109
9.31	Transfer Member data – Number 84	110
9.32	Transfer Member Clearing member data – Number 85	110
9.33	Physical Grade data – Number 73	111
9.34	Silo Owner data – Number 72	111
9.35	Silo Location data – Number 71	111
9.36	Delivery Notices data – Number 68	111
9.37 86) data	Delivery Notices Report (Number 87) and Allocation Notices Report (Nur 112	nber
9.38	Certificate Origin data – Number 75	113
9.39	Silo Certificates – Number 69	113
9.40	Daily Account Summary – Number 70	114
9.41	Client Detail – Number 66	116

9.42	Exchange Announcements – Number 89	118
9.43	Delivery Allocation data – Number 91	119
9.44	Delivery No Physical (Exchange for Physical) data – Number 90	120
9.45	Options Traded data – Number 94	120
9.46	Early Valuations Data – Number 100	121
9.47	Dividend Payments Data – Number 101	121
9.48	Client Member Margin Multiplier Data – Number 102	122
9.49	First Trade of the day – Number 103	122
9.50	Silo Certificate Auction Contract – Number 104	122
9.51	Silo Certificate Auction Bid – Number 105	123
9.52	Options Concentration Risk – Number 107	124
10. SS	F Auto Quote	128
10.1	Auto Quote Message – Message type 121	128
10.2	Subscription	129
10.2.	1 Data Download of available Equity Contracts (File Type 29)	129
11. Fu	tures Close Out Iteration Minute by Minute	130
11.0	Overview	130
11.1	Subscription – Message Type 142	130
11.2	Futures Close Out Prices	130
11.2.	1 Index Price Item – Message Type 143	130
11.2.2	2 Index Constituent Price Item – Message Type 144	130
12. Erı	or and Information Messages	131
12.0	Information Message	131
12.1	Error Messages	132
12.2	Market Period Announcements	139
13. Ap	pendix A: Links to algorithms	141
13.1	Encryption URL	141
13.2	Compression URL	141

14.	Distribution	142
15.	Glossary	142
16.	Sign-Off	143

1. References

Document	Author	Version	Issue Date

2. Version Control

Version	Author	Date	Reason for Changes
Ver.01 Rev.00	J. Hodgson L. Bonthuys A. Murrell	17 March 2005	Creation of Document
Ver.01 Rev.01	L. Bonthuys J. Marais	22 May 2006	Differentiation between Private and Public messages Inclusion of error codes from the Trading System to the API Explanation of subscription process Inclusion of SSF Auto Quote parameters, messages and setup
Ver.01 Rev.03	L. Bonthuys	28 June 2006	Update / Amendment
Ver.01 Rev.04	L. Bonthuys	29 June 2006	Update / Amendment
Ver.01 Rev.05	T. Lewis	3 August 2006	Update / Amendment
Ver.01 Rev.06	L. Bonthuys	23 August 2006	Update / Amendment
Ver.01 Rev.08	L. Bonthuys	28 September 2006	Updated 56 message • User Reference number in other bid message Updated messages for Principle Agency field. Added skew download table
Ver.01 Rev.09	Neil (JSE)	November 2006	Update
Ver, 01 Rev. 10	L. Bonthuys	27 November 2006	Added More EOD reference and Level reference. Updated for Neil.

Version	Author	Date	Reason for Changes
Ver. 01 Rev. 11	M. Kempgen	09 February 2007	Section 5.1 – Protocol Details now refer to Section 1.3 – 1.5
			Section 9.1 – Instruments Data – added
			fields resulting in change to message layout
			Section 9.2 – Contract Dates – added fields
			resulting in change to message layout
			Section 9.6 – MTM Data – added fields
Var 04	I Donthuus	40 Fabruari	resulting in change to message layout
Ver 01 Rev 12	L Bonthuys	16 February 2007	Added retrieval details for: 9.18 Group Definition data – Number 78
Rev 12		2007	9.19 Fee data – Number 79
			9.20 Fee scale data – Number 80. 9.21 Fee
			Calculation data – Number 81
Ver 01	G Theunissen	19 February	Unmatched structure – Added type field
Rev 13		2007	and renamed fields that is not filled in to
			Unused
			Active Orders- Added gash fields for exchange usage
			Completed Orders – Added Fields for
			surveillance usage and order tracking from
			positions, and added exchange fields.
			Positions – added fields for the calculation
			of fees on physical positions and deliveries.
Ver 01	L Bonthuys/G	24 February	Added more info on login message for
Rev 14	Theunissen	2007	information subscribers.
			Transfer Client
			Transfer Client member data
			Transfer member
			Transfer member Clearing member
			Physical grades Silo Owner
			Silo Owner
			Delivery Notices
			Certificate Origin
			Silo Certificates
			Delete Physical Delivery
			Edit Silo Certificate
			Add Silo Certificate
			Daily Account Summary
Ver 01	A Murrell	26 February	Added input message for loading a new
Rev 15		2007	physical delivery

Ver 01 Rev 16 A Murrell 24 April 2007 Table 1.2 Time field corrected Rev 16 Table 1.2 Time field corrected Table 1.2 Time field corrected Encryption Description corrected and elaborated DOS Date Format elaborated DOS Date Format elaborated Password Change Message changed Change Member Message Subscription changed First Bid Message Makeup changed First Bid Message Makeup changed Edit Sub Account Message Split Deal Message changed Insert Report Only Deal changed Insert Report Only Deal changed Position Roll Forward change Change Member Limits changed Position Roll Forward changed Create Client Message corrected Add Silo Certificate changed Possible Data Transmissions table updated Session Key Challenge Message corrected Successful Log in Response Message corrected Daily Trend Reply changed Request Data Upload Header corrected Unmatched Deal Data changed Request Data Upload Header corrected Unmatched Deal Data changed Completed Orders Data corrected Market Display Data changed Positions Data changed Positions Data changed Positions Data changed Dealer Data c
elaborated DOS Date Format elaborated Password Change Message changed Change Member Message Subscription changed First Bid Message Makeup changed Edit Suspended Order corrected Edit Suspended Order corrected Edit Sub Account Message Split Deal Message changed Insert Report Only Deal changed Assign Deal changed Assign Deal changed Position Roll Forward change Change Member Limits changed Create Client Message corrected Add Silo Certificate changed Edit Silo Certificate changed Possible Data Transmissions table updated Session Key Challenge Message corrected Successful Log in Response Message corrected Display/Price Update Message corrected and changed Daily Trend Reply changed Request Data Upload Header corrected Unmatched Deal Data changed Instruments Data corrected Contracts Dates corrected Market Display Data changed Completed Orders Data corrected Deals Data changed Positions Data changed Positions Data changed Dealer Data corrected
DOS Date Format elaborated Password Change Message changed Change Member Message Subscription changed First Bid Message Makeup changed Edit Suspended Order corrected Edit Sub Account Message Split Deal Message changed Insert Report Only Deal changed Insert Report Only Deal changed Assign Deal changed Position Roll Forward change Change Member Limits changed Create Client Message corrected Add Silo Certificate changed Edit Silo Certificate changed Edit Silo Certificate changed Session Key Challenge Message corrected Successful Log in Response Message corrected Display/Price Update Message corrected and changed Daily Trend Reply changed Request Data Upload Header corrected Unmatched Deal Data changed Instruments Data corrected Contracts Dates corrected Market Display Data changed Completed Orders Data corrected Deals Data changed Positions Data changed Positions Data changed Dealer Data corrected
Password Change Message Subscription changed First Bid Message Makeup changed Edit Suspended Order corrected Edit Suspended Order corrected Edit Sub Account Message Split Deal Message changed Insert Report Only Deal changed Insert Report Only Deal changed Assign Deal changed Assign Deal changed Position Roll Forward change Change Member Limits changed Create Client Message corrected Add Silo Certificate changed Edit Silo Certificate changed Possible Data Transmissions table updated Session Key Challenge Message corrected Successful Log in Response Message corrected Display/Price Update Message corrected and changed Daily Trend Reply changed Request Data Upload Header corrected Unmatched Deal Data changed Instruments Data corrected Contracts Dates corrected Market Display Data changed Completed Orders Data corrected Deals Data changed Positions Data changed Positions Data changed
Change Member Message Subscription changed First Bid Message Makeup changed Edit Suspended Order corrected Edit Sub Account Message Split Deal Message changed Insert Report Only Deal changed Tri-part Deal Entry changed Assign Deal changed Position Roll Forward change Change Member Limits changed Create Client Message corrected Add Silo Certificate changed Edit Silo Certificate changed Fossible Data Transmissions table updated Session Key Challenge Message corrected Successful Log in Response Message corrected Display/Price Update Message corrected and changed Daily Trend Reply changed Request Data Upload Header corrected Unmatched Deal Data changed Instruments Data corrected Contracts Dates corrected Market Display Data changed Completed Orders Data corrected Deals Data changed Positions Data changed Dealer Data corrected
changed First Bid Message Makeup changed Edit Suspended Order corrected Edit Sub Account Message Split Deal Message changed Insert Report Only Deal changed Tri-part Deal Entry changed Assign Deal changed Position Roll Forward change Change Member Limits changed Create Client Message corrected Add Silo Certificate changed Edit Silo Certificate changed Possible Data Transmissions table updated Session Key Challenge Message corrected Successful Log in Response Message corrected Display/Price Update Message corrected and changed Daily Trend Reply changed Request Data Upload Header corrected Unmatched Deal Data changed Instruments Data corrected Contracts Dates corrected Market Display Data changed Completed Orders Data corrected Deals Data changed Positions Data changed Positions Data changed
First Bid Message Makeup changed Edit Suspended Order corrected Edit Sub Account Message Split Deal Message changed Insert Report Only Deal changed Tri-part Deal Entry changed Assign Deal changed Position Roll Forward change Change Member Limits changed Create Client Message corrected Add Silo Certificate changed Edit Silo Certificate changed Edit Silo Certificate changed Possible Data Transmissions table updated Session Key Challenge Message corrected Successful Log in Response Message corrected Display/Price Update Message corrected and changed Daily Trend Reply changed Request Data Upload Header corrected Unmatched Deal Data changed Instruments Data corrected Contracts Dates corrected Market Display Data changed Completed Orders Data corrected Deals Data changed Positions Data changed Positions Data changed Dealer Data corrected
Edit Suspended Order corrected Edit Sub Account Message Split Deal Message changed Insert Report Only Deal changed Tri-part Deal Entry changed Assign Deal changed Position Roll Forward change Change Member Limits changed Create Client Message corrected Add Silo Certificate changed Edit Silo Certificate changed Possible Data Transmissions table updated Session Key Challenge Message corrected Successful Log in Response Message corrected Display/Price Update Message corrected and changed Daily Trend Reply changed Request Data Upload Header corrected Unmatched Deal Data changed Instruments Data corrected Contracts Dates corrected Market Display Data changed Completed Orders Data corrected Deals Data changed Positions Data changed Positions Data changed
Edit Sub Account Message Split Deal Message changed Insert Report Only Deal changed Tri-part Deal Entry changed Assign Deal changed Position Roll Forward change Change Member Limits changed Create Client Message corrected Add Silo Certificate changed Edit Silo Certificate changed Possible Data Transmissions table updated Session Key Challenge Message corrected Successful Log in Response Message corrected Display/Price Update Message corrected and changed Daily Trend Reply changed Request Data Upload Header corrected Unmatched Deal Data changed Instruments Data corrected Contracts Dates corrected Market Display Data changed Completed Orders Data corrected Deals Data changed Positions Data changed Dealer Data changed
Split Deal Message changed Insert Report Only Deal changed Tri-part Deal Entry changed Assign Deal changed Position Roll Forward change Change Member Limits changed Create Client Message corrected Add Silo Certificate changed Edit Silo Certificate changed Possible Data Transmissions table updated Session Key Challenge Message corrected Successful Log in Response Message corrected Display/Price Update Message corrected and changed Daily Trend Reply changed Request Data Upload Header corrected Unmatched Deal Data changed Instruments Data corrected Contracts Dates corrected Market Display Data changed Completed Orders Data corrected Deals Data changed Positions Data changed Positions Data changed
Insert Report Only Deal changed Tri-part Deal Entry changed Assign Deal changed Position Roll Forward change Change Member Limits changed Create Client Message corrected Add Silo Certificate changed Edit Silo Certificate changed Possible Data Transmissions table updated Session Key Challenge Message corrected Successful Log in Response Message corrected Display/Price Update Message corrected and changed Daily Trend Reply changed Request Data Upload Header corrected Unmatched Deal Data changed Instruments Data corrected Contracts Dates corrected Market Display Data changed Completed Orders Data corrected Deals Data changed Positions Data changed Positions Data changed Dealer Data corrected
Tri-part Deal Entry changed Assign Deal changed Position Roll Forward change Change Member Limits changed Create Client Message corrected Add Silo Certificate changed Edit Silo Certificate changed Possible Data Transmissions table updated Session Key Challenge Message corrected Successful Log in Response Message corrected Display/Price Update Message corrected and changed Daily Trend Reply changed Request Data Upload Header corrected Unmatched Deal Data changed Instruments Data corrected Contracts Dates corrected Market Display Data changed Completed Orders Data corrected Deals Data changed Positions Data changed Positions Data changed
Assign Deal changed Position Roll Forward change Change Member Limits changed Create Client Message corrected Add Silo Certificate changed Edit Silo Certificate changed Possible Data Transmissions table updated Session Key Challenge Message corrected Successful Log in Response Message corrected Display/Price Update Message corrected and changed Daily Trend Reply changed Request Data Upload Header corrected Unmatched Deal Data changed Instruments Data corrected Contracts Dates corrected Market Display Data changed Completed Orders Data corrected Deals Data changed Positions Data changed Positions Data changed
Position Roll Forward change Change Member Limits changed Create Client Message corrected Add Silo Certificate changed Edit Silo Certificate changed Possible Data Transmissions table updated Session Key Challenge Message corrected Successful Log in Response Message corrected Display/Price Update Message corrected and changed Daily Trend Reply changed Request Data Upload Header corrected Unmatched Deal Data changed Instruments Data corrected Contracts Dates corrected Market Display Data changed Completed Orders Data corrected Deals Data changed Positions Data changed Positions Data changed
Create Client Message corrected Add Silo Certificate changed Edit Silo Certificate changed Possible Data Transmissions table updated Session Key Challenge Message corrected Successful Log in Response Message corrected Display/Price Update Message corrected and changed Daily Trend Reply changed Request Data Upload Header corrected Unmatched Deal Data changed Instruments Data corrected Contracts Dates corrected Market Display Data changed Completed Orders Data corrected Deals Data changed Positions Data changed Dealer Data corrected
Add Silo Certificate changed Edit Silo Certificate changed Possible Data Transmissions table updated Session Key Challenge Message corrected Successful Log in Response Message corrected Display/Price Update Message corrected and changed Daily Trend Reply changed Request Data Upload Header corrected Unmatched Deal Data changed Instruments Data corrected Contracts Dates corrected Market Display Data changed Completed Orders Data corrected Deals Data changed Positions Data changed Dealer Data corrected
Edit Silo Certificate changed Possible Data Transmissions table updated Session Key Challenge Message corrected Successful Log in Response Message corrected Display/Price Update Message corrected and changed Daily Trend Reply changed Request Data Upload Header corrected Unmatched Deal Data changed Instruments Data corrected Contracts Dates corrected Market Display Data changed Completed Orders Data corrected Deals Data changed Positions Data changed Dealer Data corrected
Possible Data Transmissions table updated Session Key Challenge Message corrected Successful Log in Response Message corrected Display/Price Update Message corrected and changed Daily Trend Reply changed Request Data Upload Header corrected Unmatched Deal Data changed Instruments Data corrected Contracts Dates corrected Market Display Data changed Completed Orders Data corrected Deals Data changed Positions Data changed Dealer Data corrected
Session Key Challenge Message corrected Successful Log in Response Message corrected Display/Price Update Message corrected and changed Daily Trend Reply changed Request Data Upload Header corrected Unmatched Deal Data changed Instruments Data corrected Contracts Dates corrected Market Display Data changed Completed Orders Data corrected Deals Data changed Positions Data changed Dealer Data corrected
Successful Log in Response Message corrected Display/Price Update Message corrected and changed Daily Trend Reply changed Request Data Upload Header corrected Unmatched Deal Data changed Instruments Data corrected Contracts Dates corrected Market Display Data changed Completed Orders Data corrected Deals Data changed Positions Data changed Dealer Data corrected
corrected Display/Price Update Message corrected and changed Daily Trend Reply changed Request Data Upload Header corrected Unmatched Deal Data changed Instruments Data corrected Contracts Dates corrected Market Display Data changed Completed Orders Data corrected Deals Data changed Positions Data changed Dealer Data corrected
Display/Price Update Message corrected and changed Daily Trend Reply changed Request Data Upload Header corrected Unmatched Deal Data changed Instruments Data corrected Contracts Dates corrected Market Display Data changed Completed Orders Data corrected Deals Data changed Positions Data changed Dealer Data corrected
and changed Daily Trend Reply changed Request Data Upload Header corrected Unmatched Deal Data changed Instruments Data corrected Contracts Dates corrected Market Display Data changed Completed Orders Data corrected Deals Data changed Positions Data changed Dealer Data corrected
Daily Trend Reply changed Request Data Upload Header corrected Unmatched Deal Data changed Instruments Data corrected Contracts Dates corrected Market Display Data changed Completed Orders Data corrected Deals Data changed Positions Data changed Dealer Data corrected
Request Data Upload Header corrected Unmatched Deal Data changed Instruments Data corrected Contracts Dates corrected Market Display Data changed Completed Orders Data corrected Deals Data changed Positions Data changed Dealer Data corrected
Unmatched Deal Data changed Instruments Data corrected Contracts Dates corrected Market Display Data changed Completed Orders Data corrected Deals Data changed Positions Data changed Dealer Data corrected
Instruments Data corrected Contracts Dates corrected Market Display Data changed Completed Orders Data corrected Deals Data changed Positions Data changed Dealer Data corrected
Market Display Data changed Completed Orders Data corrected Deals Data changed Positions Data changed Dealer Data corrected
Completed Orders Data corrected Deals Data changed Positions Data changed Dealer Data corrected
Deals Data changed Positions Data changed Dealer Data corrected
Positions Data changed Dealer Data corrected
Dealer Data corrected
Added Daily Rates output message
Deliver Notices Data corrected
Added Allocation and Delivery Notices
Report output message Silo Certificates changed
Daily Account Summary changed
Error and Information Messages updated
End and information wessages updated

Version	Author	Date	Reason for Changes
Ver 01 Rev 17	A Murrell	2 May 2007	Contract Date Corrected (pg54) Error Messages Added (pg83) Delete Silo Certificate Message (type 136) added (pg44) Login Message Corrected(pg30) Display Update Changes (pg48) Insert Report Only Deal corrected (pg37) Instruments Data Corrected (pg52) Added more information about the company and version numbers section 5.5. Added more descriptive display data type for display message 5.7
Ver 01 Rev 18	D Esterhuyse	16 May 2007	Re-request Message (3) added (pg31) Password Change Message (88) corrected (pg32) Insert Report Only Deal (26) changed (pg38) Login reply (1) updated (pp50) Display Update Message (59) Structure change (pg51) Heart beat Message 10 added(pp53) Instruments data (2) corrected (pp56), Contract dates (3) updated, (pg57), Market Display Data (1) updated (pg60), Positions Data (9) Message structure change (pg71) Fee data (79) Description updated (pg76), Delivery notice report (87) updated, (pg81), Daily Account summary (70) updated, (pg83)
Ver 01 Rev 19	L Bonthuys	22 May 2007	123 vs 36 (6.6) Important NOTE Added (pg27) Added table for Origin field Descriptions (6.15) and Reason field Descriptions (6.16) (pg31) Password Change Message (88) Explanation Added (pg33) Order Message (56) field definition changes (pg36) Cancel Active Order Message (85) Corrected (pg38) Edit sub account message (7.4.1) Updates to indicate that it should work off 2 unmatched messages. (pg39) Cumulate Deal Message (24) Field Length Explanation (pg40) Insert Report Only Deal (29) Fixed incorrect field lengths (pg40) Option Exercise message(31) Corrected (pg 42) Option Abandon (33) Added (pg43) Change Member Limits (6) Updated — Onscreen, Option and Report only is a double was an integer in document (pg44) Create Client (102) Corrected field types and Changed (pg44)

Version	Author	Date	Reason for Changes		
70.000			Add Silo Certificate (129) Field Lengths		
1			corrected (pg47)		
			Add new Physical Delivery (128) Type		
1			changed (pg48)		
1			Request data retrieval (36) Corrected		
1			(pg48)		
1			36 message table (4.1) Updated (pg49)		
			Successful Login Response (1) Market		
			Offline time added and fields Corrected		
			(pg51)		
1			Request Data Upload Header (9.1)		
			Corrected field type and field Descriptions		
			(pg55)		
			Instruments Data (2) Corrected field type		
			definitions (pg57)		
1			Contract Dates (3) Corrected field type		
			definitions and Updated field Descriptions		
1			(pg59)		
1			Deals Data (8) Changed (pg73)		
			Skew Data (19) Updated field length Descriptions (pg77)		
1			Descriptions (pg/7) Dealer Risk Value Limits data message		
1			(24) Added (pg77)		
1			Available Equity Instruments data (29).		
1			Added (pg78)		
1			Message Type Data (38) Added (pg78)		
			Tripartite Setup message (61) Added		
1			(pg79)		
1			Changed Flex future to Custom future (63)		
			(pg79)		
1			Custom Future Data (63) Added (pg79)		
			Trace Deal download (64) Added (pg80)		
1			Clearing member download (65) Added		
			(pg81)		
			Message subscription (67) Added (pg81)		
			Group Definition (78) Corrected field type definitions (pg82)		
			Fee Data (79) Corrected field Descriptions		
1			(pg82)		
			Physical Grade (73) Corrected case		
1			Descriptions (pg86)		
			Silo Owner (72) Corrected case		
			Descriptions (pg86)		
			Silo Location data (71) Corrected case		
1			Descriptions (pg87)		
1			Delivery Notices (68) Corrected field length		
			Description (pg87)		
1			Delivery Notice Report (87) Corrected field		
			type, and case Description (pg88)		
			Certificate Origin (75) Corrected case		
			Description (pg88)		
			Silo Certificates (69) Corrected field		
			Description (pg89) Daily Account summary (70) Corrected		
			case Description (pg90)		
			Client Detail Record Layout (66) Added		
			(pg91)		
			(Kac.)		
	<u> </u>				

Version	Author	Date	Reason for Changes		
Ver 1 Rev 20	A. Murrell	11 June 2007	Added Holiday download type 18 (pg64) Added Exchange Announcement download type 89 (pg 88) Change to Display Update Message type 59 to include time stamp (pg 56) General – Added descriptions for messages and downloads General – Added message lengths General – Added process flow diagram (pg 20) General – Large Data transmission description updated (pg 17) Order Type definitions added (pg 38)		
Ver 1 Rev 21	L. Bonthuys	15 June 2007	Cancel Flag table added in Order Insert Message (type 56) (pg 37) Added indicator in Information and Error messages (message 125) to indicate if the message is an error or information message (pg 56). Instrument Type Number table added for Instruments data (Number 2) (pg 60) Changed Active Order data (type 5) field Original Qty to not used as this is for Yield (pg 65) Reason field added to Completed Orders (type 7) (pg 66)		
Ver 1 Rev 21	A. Murrell	26 June 2007	Quote Format and Price Format definition updated in Contract Dates (Number 3) (pg 61) Price Rounder and Quote Rounder made unused in Contract Dates (Number 3) (pg 61) SSF Auto Quote (type 121) field definitions improved (pg 90) Error and Information messages (Section 11) grouped (pg 92) General – User Reference standard across all messages.		
Ver 1 Rev 22	A. Murrell	13 July 2007	Added Physical Settlement field to instruments data (pg 62) Added definition for Equity Price Update Message Type 60 (pg 94) Added definition for Equity Price Subscription Message Type 98 (pg 94) Added Member field to Client Verification (pg 51) General – Added mandatory fields Unmatched message definitions and usage expanded (pg 46) Corrected length completed orders (pg 70) Unmatched Deal Accept Message 40 updated explanation (pg 46) Explained Exception Handling on Order Insert Message 56 (pg 38) Previous Business Day corrected in login response Message Type 1 (pg 56)		

Version	Author	Date	Reason for Changes
Ver 1	A. Murrell	25 July 2007	Updated exception handling of Order Insert
Rev 23		,	Message 56 (pg 38)
			Description added for updates to Display
			Update Message 59 (pg 58)
			Order Rejection Message 126 Added (pg
			59)
			Re-instated trade date on Deals Data
			download type 8 (pg 71)
			Added Information Message for Mark to
			Market Rates ready for download (pg 95)
			Added error messages (pg 100)
			Added additional explanation for SSF Auto
			Quote Message 121 (pg 91)
Ver 1	A. Murrell	4 August 2007	Added a description for contract code
Rev 24			conventions (pg 33)
			Added new message type Physical Delivery
			Allocation Message Type 137 (pg 55)
			Added new download type Delivery
			Allocations Type 91 (pg 57)
			Added Group Description to Instruments
			Data Download (pg 66)
			Added Download Data for Delivery
			Allocation Type 91 (pg 93) Added new Information Message for Daily
			Rates available to download (pg 99)
			Corrected error message error code (pg
			106)
			Added a note on password policy and
			encryption (pg 27)
Ver 1	A. Murrell	3 September	General – Standardized the use of
Rev 25		2007	Instrument Sequence.
			Market Data Levels corrected (pg 25)
			Note added for unsubscribe (pg 37)
			Note added to Message Type 8 and
			Message Type 15 for deleting or
			suspending orders (pg 38)
			Correction made to Create Client Message
			102 (pg 50)
			Note added to Display Update Message 59
			(pg 60)
			Correction made to display update
			message type 59 (pg 60)
			Settlement Margin field made available on
			Instruments data 2 (pg 66) Completed Orders Data download
			corrected to remove Counterparty (pg 73)
			Download of Delivery No Physical
			(Exchange for physical) 90 added (pg 94)
			Error message 84 added (pg 104)
			(19.6.)

Version	Author	Date	Reason for Changes
Ver 1 Rev 26	A. Murrell	17 September 2007	Changed report only structure to include field for Future Price when reporting option trades. (pg 47) Changed unmatched deal data download to include Future Price. (pg 66) Error message added (pg 106)
Ver 1 Rev 27	A. Murrell	10 October 2007	August month code changed from O to Q (pg 33) Delivery Notice Reference Number added to Delivery Allocation download (pg 95)
Ver 1 Rev 28	A. Murrell	21 January 2008	Added description for Contract Status in Display Update Message 59 (pg 60)
Ver 1 Rev 29	A. Murrell	25 March 2008	Corrected the description of Display field in Market Display Data Download (pg 71)
Ver 1 Rev 30	A. Murrell	31 March 2008	Added note for message handling (pg 26) Removed Equity Price Subscription (pg 97) Origin field type added (pg 35) Added note for re-request messaging (pg 37) Auction notifications expanded (pg 107)
Ver 1 Rev 31	A. Murrell	21 May 2008	Added note for re-request handling (pg 37) Added note for Exchange Reference Numbers and Versions (pg 75) Added note for allocation vs assignment messaging (pg 44) Added note regarding subscription and global sequence number (pg 39)
Ver 1 Rev 32	A. Murrell	18 June 2008	Added note regarding subscription and the information provided in the display file. (pg 72 and pg 39) Corrected Fill or Kill and Take or Kill order type numbers (pg 41) Added Market Period Announcements (pg 108)
Ver 1 Rev 33	A. Murrell	3 July 2008	Updated to include Option Statistics Request (Message Type 135) pg 39
Ver 1 Rev 34	A. Murrell	4 September 2008	Inclusion of new Deal Origin Types (pg 36) Inclusion of new Deal Reason Types (pg 36) 36) Added Single Leg identifier to report only message (pg 47)

Version	Author	Date	Reason for Changes	
			Added description for Trade Correction Process (pg 47) Clarified use of instrument type number (pg 69) Added additional Instrument Types (pg 71) Updated Reference number descriptions of deal data download (pg 77)	
Ver 1 Rev 35	A. Murrell	23 September 2008	Added Price Reference field to unmatched message structure (pg 49, pg 69) Added Market Time Change message type 140 (pg 66) Added Updated description for Days History Request (pg 65) Added new download data Options Traded (pg 99)	
Ver 1 Rev 36	A. Murrell	8 December 2008	Added new deal origin "Principle Correction" (pg 36) Updated description for reporting trade corrections (pg 47)	
Ver 2 Rev 1	A. Murrell	15 January 2009	Added Description for Anonymous Trading (pg 28) – available in JSE Test environment on 24 February 2009 Change to Login Response Message (pg 63) – available in JSE Test environment on 24 February 2009 Changes to Display Update Message (pg 64) – available in JSE Test environment on 24 February 2009 Changes to Contract Date Data Download (pg 73) – available in JSE Test environment on 24 February 2009 Futures Close Out Iteration Publishing (pg 105) – available in JSE Test environment on 24 March 2009 Early Valuations Data download added (pg 102) – available in JSE Test environment on 24 March 2009 Early Valuations Data ready for download message added. (pg 107) – available in JSE Test environment on 25 Test environment on 26 March 2009	
Ver 2 Rev 2	A. Murrell	26 February 2009	Roll Over Trade functionality description added (pg 48)	
Ver 2 Rev 3	A. Murrell	8 May 2009	Added Download for Dividend Payments (pg 107) Added new <i>Dividend Paid</i> field to Instrument Data Download (pg 74) Added <i>Dividend Payment Field</i> to Daily Account Summary Data Download (pg 100) Added <i>Entered Time and Allocation Time Field</i> to Deals Data Download (pg 84) Modified Buy Sell Description for Unmatched Data Downloads – Clearing Member Only accepted W and D status (pg	

Version	Author	Date	Reason for Changes
			72)
			Added Multiplication Factor field to client data download (pg 86)
			Added Short Name field to Set Limit Message (pg 54)
			Added Short Name field to Dealer Risk Value Limit Data Download (pg 87)
			Added new message for Mark Delivery as EFP (pg 62)
			Added new Download structure <i>Dividend</i> Payments Data- Number 100 (page 107)
Ver 2 Rev 4	L Bonthuys	2 June 2009	Added Download for Client Margin Multiplier Data Number 101 p114
			Added Insert/Edit Message for Client Margin Multiplier Number 150 p64
Ver 2 Rev 5	A. Murrell	4 August 2009	Added note for the setting of dealer risk value limits (pg 56) Added Download for First Trade of the day (pg 108) Added additional Instrument Types (pg 77)
Ver 2 Rev 6	A. Murrell	13 October 2009	Added field to Transfer Member Clearing Member data structure (pg 97) Added field to Transfer Client Member data structure (pg 95) Added new Origin type (pg 39) Added new field to Delivery Notice data structure (pg 98) Added new field to Display data structure (pg 81) Added new field to Contract Date data structure (pg 78) Added note for Early Valuations (pg 108) Change Client Detail download (pg 106) Change Create Client message (pg 60)
Ver 2 Rev 7 – Draft ONLY	A. Murrell	31 December 2009	Changed the layout of Completed Orders Data (pg 86) Changed delivery notice allocation data (pg 108) Changed transfer member clearing member structure (pg 99) Changed transfer client member structure (pg 97) Added additional download Comprehensive Orders (pg 113) Added new Deal Origin type (pg 40) Added new field in Contract Dates download for minimum reported volume (pg 81) Differentiated between standard and other reported transactions with the introduction of message 28 (pg 51)

ers a (pg ember ture ture ther tion (pg
ember ture ne (pg ther tion
ember ture ne (pg ther tion
ture ne (pg ther tion
ture ne (pg ther tion
ne (pg other otion (pg
ne (pg other otion (pg
ther tion (pg
ther tion (pg
ther tion (pg
tion (pg a
tion (pg a
ípg a
a
a
a
ad
au
120)
nd
II
Roll
arket
ails
gs
s (pa
s (pg
s (pg
ctive
•
ctive
1

Version	Author	Date	Reason for Changes	
			messages(pg 52)	
Ver 2 Rev 16	A. Murrell	20 April 2011	Added last active date to client data download (pg 96) Added Hold Over Date and Iceberg quantity to active orders data download (pg 90) Added Manual Zero Fee to deals data download (pg 94) Added additional user reference to Order Insert Message (pg 49) Added additional user reference to Edit Order by order sequence number message (pg 53) Added additional user reference, Holdover Date and Iceberg Quantity to edit suspended order message (pg 52) Added additional user reference to edit order by user reference message (pg 54) Added additional user reference to completed orders data (pg 92) Added additional user reference to unmatched data download message (pg 83) Added additional user reference to insert report only message (pg 58) Added create option strategy message (pg 73) Added Strategy sequence number to the contract dates download data message (pg 89) Added option strategy reference data and order data download structures. (pg 123) Added delete option strategy order message (pg 76)	

3. Intended Audience

This document is intended for review by relevant JSE internal departments as well as external/market review by:

- Equity Derivative Members:
- Agricultural Products Members;
- Clearing Members:
- Public Information Subscribers;
- Software Providers

Please note that while this document is equally important for trading and clearing member firms and their software providers, as well as Information Subscribers.

4. System Description

4.1 Introduction

The new JSE Derivatives Trading System is an exchange layer of markets that allow for the trading and dissemination of multiple product types using one system, through a common API. These products can be diverse, each containing their own set of values. Products are further separated into different markets.

Products do contain links between them to facilitate the trading of spreads and switches (also called splits).

4.2 Connecting to a market

The system consists of several server programs. A set of server programs constitutes a market. Each market has an interface which allows external systems to communicate with it. The protocol used to interface to the system is TCP/IP. Each market may have its own IP Address and Port number.

The programmer who wishes to use this API specification must first ensure that they can establish a streamed TCP/IP permanent socket connection to the appropriate port.

From this point onwards, all communication is done using message packets. Every message packet, either in or out, must carry a **Transport Header**, which consists of 4 bytes. A description of the transport header can be found in **Table 1.1**.

The transport header is followed by a **Message Header**. The message header contains the indication of who the user is, the details of the transaction performed, etc. A description of the Message Header can be found in **Table 1.2**.

4.3 TCP/IP Transport system

The TCP/IP transport system may or may not send a message in its entirety. Due to the nature of the routers, carriers, etc, it is likely that in some cases a message that consists of large number bytes is transmitted in smaller pieces, the length of each being random. The API programmer must ensure the receipt of not only a complete and valid transport header, but also a complete number of message bytes before acting on the contents of the message.

4.4 Field Formats

Throughout the document the following **field types** will be referred to:

- I: Intel Integer format; the length is defined
- U: Intel unsigned integer; the length is defined
- D: Intel/IEEE floating point; 8 byte format
- P: Pascal type string with leading length byte, maximum length is the defined length 1. All strings are represented in this manner.

Example:

A string representation of the word MITS into a 6 long field would be sent in the following manner:

Ī	0	1	2	3	4	5
Ī	4	М	I	Т	S	

The system will validate the string only in this context using the byte 0 as the length.

- B: The field is made up of 1 or more bytes of type U
- C: Single character; ASCII equivalent

A **field description** will also be given which describes the contents:

- A: Alpha only
- N: Numeric only Default for types I.U.D
- AN: Alpha numeric

Time Format

All times given in this document are given as 4 byte values in the following format:

Byte 0 = Hours

Byte 1 = Minutes

Byte 2 = Seconds

Byte 3 = 0

Please Note: Mandatory fields in this specification are market with an asterisk (*). All non-mandatory fields which are not going to be filled in should be sent with 0 for numeric values, and empty strings or padded with null (0) for alpha fields.

4.5 Message Headers

Table 1.1 Transport Header

Name	Length	Comment
Byte 1*	1	255 or FF
Byte 2*	1	Low byte of the message length (not including the 4 byte
		transport header)
Byte 3*	1	High byte of the message length (not including the 4 byte
		transport header)
Byte 4*	1	XOR of bytes 2 and 3

Total Length: 4 Bytes

Table 1.2 Message Header

Name	Length	Туре	Description	Case	Example	Comment
Sequence Number	4	I	N	n/a	123	Used for message trace purposes. This is a sequence number per socket and is incremented with each message sent.
User Code*	6	P	AN	U	ABMN	Logged in Member Code. This is the member code the user used to log into the system.
User Dealer*	4	P	AN	U	JOE	Dealer code of logged in dealer. This is the dealer code the user used to log into the system.
User Number*	4	I	N	n/a	66	Any user integer. This is kept by the system and returned to the user unchanged.
Market Number*	1	В	N	n/a	3	See Table 1.3
Time*	4	В	N	n/a	11, 56, 55, 0	Time Format: Hours, Minutes, Seconds, 0
Message Type*	1	В	N	n/a	36	Message Number.
Member Code*	6	Р	AN	U	ABMN	This is the member code that would be referred to when the exchange handles the message. For information subscribers this must be set to 'DATA'.
Dealer Code/User Code*	4	Р	AN	U	JOE	This is the dealer code that would be referred to when the exchange handles the message. For information subscribers this must be set to the user code supplied.

Total Length: 34 Bytes

Note: The Member Code and Dealer Code may differ from the User Code and User Dealer, for example: A Clearing Member acting on behalf of a Member.

Data in the message portion of the packet will then follow the Message Header.

Name	Length	Туре	Description	Case	Example	Comment
Message	MAX -	В	AN	n/a		Defined or compressed
	5466					message.

The messages are defined in two groups:

- Input Messages sent by the API user.
- · Output Messages sent to the API user.

These defined groups contain message types that can be defined into two further groups:

- Private Messages
 - These are messages that contain confidential information that is specific for an individual dealer or an individual member firm. An example of this is the 123 Message with deal update/insert indicator.
- Public messages
 - These are non-confidential messages that contain information that is market specific and available to all users who subscribe to public data. For example: a last price change on a contract would be received by the whole market. Information Subscribers will be key users of these messages.

These messages are Asynchronous; therefore, they may be received in any order.

All header messages contain a market indicator number; Table 1.3 contains market numbers

Table 1.3 Market Number

Market Number	Market Abbreviation	Full Market Name
1	EDM	Equity Derivatives Market
2	APD	Agricultural Product Division
4	MUT	Mutual Market

4.6 Compression

A large number of the messages contain data which is considered amenable to compression. Therefore, this data is compressed using the LZH algorithm. The data contains an LZH header defining the decompression criteria, and once a complete compressed data string of bytes has been received, it must be decompressed. The structure of the DECOMPRESSED data is given in this document.

Details of the LZH decompression algorithm can be found at the following URL:

http://www.programmersheaven.com/download/2215/download.aspx

4.7 Large Data Transmission

Message Packet (Message Type 123 and 36)

Transport Header	Message Header	Message Sub Header	Data Section
4 Bytes	34 Bytes	14 Bytes (Section 9.1)	Max 5000 Bytes

Message Packet (Message Type 59)

Transport Header	Message Header	Message Sub Header	Data Section
4 Bytes	34 Bytes	1 Byte (Section 8.3)	Max 5000 Bytes

All Data Sections transmitted to users will have a maximum size of 5000 bytes. When the compressed data buffer is greater than 5000 bytes the system will split this data buffer into a series of Data Sections. These Data Sections will all have a length of 5000 bytes, except the last Data Section which will contain the remainder of the data.

Each data section will then be sent with its own transport header, message header and message sub-header. The message sub-header will indicate if this is the final message of a series. The data will inevitably be in compressed format. Upon receipt of the final message, all Data Sections can be appended and decompressed as a whole.

Only messages 36 (data retrieval), 59 (contract update) and 123 (data update) are compressed, all other messages are not compressed.

4.8 Subscription to Instrument Update Messages

The system works on a subscriber basis for all instrument and depth updates. The user will have to send a subscription request message to subscribe to a contract. The list of all configured and active contracts are available through the API specification using a 36 type message (Section 6.6 Market Display data).

In order to subscribe to a contract, the user would send a type 99 message. This message would contain all the contracts for which the user would like to receive updates. In order to unsubscribe from a contract, the user would send in a type 42 message. This message would contain a list of the contracts from which the user would like to unsubscribe.

The result of sending a type 99 message is a type 59 message containing all the details of the instruments the user subscribed to. When an order is added to the instrument or any depth of the instrument changes the user would receive a type 59 message on the instrument with the updated details automatically. Thus the user only has to subscribe to the instrument once and thereafter they would receive all updates to the instrument. This has to be done for each session.

Subscription is per instrument, date, and expiry and not on the instrument alone. For example the user has to subscribe to DEC 2010 FBWC and not just the FBWC instrument. For more information on contracts see Section **6.6 Instrument, Date and Strike Sequences**.

4.9 Acknowledgement of messages

The system is transactional and asynchronous. This means that no ACK or NACK is sent on the application layer to confirm the receipt of messages. Instead a transaction response is sent when a message has been processed by the system.

There are three types of transaction responses:

• 123 Message (Data update)

This is the positive response to the transaction. The data in the message informs the user of the data change and the action taken on the data i.e. Insert, Update or Delete.

• 59 Message (Contract update)

This is the positive response to the transaction. The data in the message contains the updated instrument information and depth on the instrument.

125 Message (Error and information messages).

These responses are either negative or positive. A list of common messages can be found in **Section 11**.

In all these message types the Sequence Number in the message header is incremented by each send to the specific socket.

4.10 Complex Instruments

Complex instruments are two contracts that are grouped together to make up one contract. The following Complex Instruments can be traded:

- Spread
 - A Spread is a contract that constitutes one instrument and two expiries.
 - Example: a spread can be traded between the DEC 2007 FBWC and the FEB 2008 FBWC contracts
- Switches
 - A Switch consists of 2 different instruments with the same expiry date.
 - Example: a switch is contract that is traded between the DEC 2007 FBWC and DEC 2007 ALSI contracts.

4.11 Process Flow

4.11.1 The Login Process

API Application		Orion System
User Establishes TCP Connection.		
	←	Message Type 16 with daily key is sent.
User sends Message Type 0.		
	←	Message Type 1 OR Message Type 125.

4.11.2 I'm Alive from Orion System

API Application		Orion	Syst	em
		Messa	age T	ype 10 is
	-	sent	at	regular
		interva	als.	

4.11.3 Heartbeat to the Orion System

API Application	Orion System
User sends Message Type 84.	

4.11.4 Changing Password

API Application		Orion System
User sends Message Type 88.		
	←	Message Type 125 is returned.

4.11.5 Requesting Data

API Application		Orion System
User sends Message Type 36		
	←	Message Type 36 OR 125 is returned.

4.11.6 Subscribing to Contract Display Updates

API Application		Orion System
User sends Message Type 99 OR 67		
	—	Message Type 59 OR Message Type 125 is returned.

Subsequent Display Updates are sent.


4.11.7 Un-Subscribing from Contract Display Updates

API Application			Orion System
User sends Message			
Type 42			
			Display updates for
			supplied contracts
	—		will no longer be
	•		sent. A Message
			Type 125 may be
			returned.


4.11.8 Re-Request of Display Updates

API Application		Orion System
User sends Message Type 3		
	←	One or more Message Type 59 messages OR Message Type 125 will be returned

4.11.9 Onscreen Activity



4.11.10 Report Only Activity




4.11.11 Post Deal Management Activity

API Application	Orion System
User sends Message	
Type 22 OR	
Message Type 24	
OR Message Type	
31 OR Message	
Type 33 OR	
Message Type 62	
OR Message Type	
64 OR Message	
Type 115	
	One or more File
	Update (123)
	Messages are
	 returned AND/OR
	Message Type 59
	OR Message Type
	125

4.11.12 Entity Administration Activity


API Application		Orion System	1
User sends Message Type 6 OR Message Type 7 OR Message Type 102 OR Message Type 109 OR Message Type 120 OR Message Type 124	-		
	←	File Update Message returned Message Type	(123) is OR e 125


4.11.13 Agricultural Physical Delivery and Silo Certificate Activity



4.11.14 Auto Quote Activity

API Application	Orion System
User Sends Message Type 98	
Type 96	





API Application		Orion System
User Sends Message Type 121		
	+	Any Price Update for the contract specified will be returned as Message Type 59

4.12 Authorisation of messages and Initial Margin Limits

This section does not apply to information subscribers, as the exchange will authorise subscription to messages for information subscribers.

The system contains levels of authorisation that defines which messages are accepted by entities. (Please see Message Type 7) It also contains authorisation for initial margin limits for each entity (Please see Message Type 6).

The levels of authorisation are as follows starting from the top entity:

- The Exchange
 - The exchange can control all the entities and set all entities' limits and access rights.
- The Clearing Member
 - The Clearing Member limits are set by the exchange; they can lessen the limits set by the exchange but cannot exceed the limits.
 - The Clearing Member can set limits for all members and member branches that belong to this clearing house.
- The Member / Member Branch
 - The compliance officer for this member can set limits for all dealers on his trading floor.
 - The compliance officer cannot increase any dealer limits higher than their own.
- The Dealer
 - The dealer can set their own limits lower than what was assigned to them, but not higher.

Limits include messages that are allowed to be sent to the exchange and initial margin limits

Example A:

- 1. The exchange sets a clearing members initial margin limit at R100
- 2. The clearing member can alter the limits of his members to R50 each. He cannot set it higher than his limits of R100.
- 3. The compliance officer can set each of the dealers on the floors limits to R30, but not higher than his limit of R50.

Example B:

- 1. The exchange sets the limits for a clearing member and allows him to insert and verify the loading of a client.
- 2. The clearing member does not want his members' dealers to verify clients as he would like to do this himself, but does allow them to insert the client.
- 3. He thus restricts his members' dealers to only use the insert client message and not the verify message.

4.13 Market Data levels on 59 and 99 messages

This section only applies to Information Subscriber users.

The system allows for 2 levels of subscription for the screen update message (59).

- Level 1 Best Bid or Offer (Allows the user to only see the top of the depth)
- Level 2 Full Depth (Allows the user to see the full depth on a contract)

These levels are setup by the Exchange on the subscription profile of the user. The message received by the user is the same in both cases only the number of depth items changes.

4.14 Principle Agency indicator

Each deal must contain a Principle/Agency indicator. This indicator shows the intention of the deal booked. This indicator has to be sent through in all insert messages of orders and report only deals.

The rule for Principle and Agency is the following.

- An 'A' Agency or 'P' Principle has to be specified on inserting an active order, and on the report only deal entry.
- Agency and Principle deals cannot be accumulated together.
- On Agency trades the price cannot be changed when assigning a deal.
- On Principle trades the price can be changed when assigning a deal.

4.15 Servicing message from TCP IP

Under high amounts of volume, it is imperative that users service the messages from their TCP/IP socket in an efficient manner. The exchange system has controls in place to ensure that users who are not servicing messages in an efficient manner, and thus causing their queue on the communications layer of the exchange system to build up, are disconnected to avoid a build up of pending messages.

A recommended solution to this would be to remove messages from the socket as soon as they arrive, and create an application resident queue of messages. This application resident queue can then be used to process messages. This will then send acknowledgement of receipt of the message to the exchange system as soon as messages arrive, and avoid the potential of being disconnected.

4.16 Anonymous Trading – ADDED to API Version 2 published on 18 February 2009

Some instruments will be listed as anonymously traded instruments. The Contract Date download message (Download Message Number 3) includes flags (Future Anonymous and Options Anonymous) to identify the anonymously traded instruments.

The Display Update Messages (59's) published on these instruments will be flagged as anonymous, and the member codes previously displayed will not be published.

The member codes on these display updates will be replaced with uniquely identifiable numbers. Each user will be assigned a number upon login, and this same number will be present in the display update messages. This will allow users to identify their own orders in the market depth.

To cater for anonymously traded instruments user will need to cater for changes to the following messages:

- Change to login response message (Message 1)
- Change to display update message (Message 59)
- Change to contract dates data download message (Message 3 download structure)

4.17 Mutual Market Access

A new initiative launched by the JSE will provide access to a set of contracts to members of the Equity Derivatives and Commodity Derivatives divisions of the JSE. This will be facilitated by a separate instance of the exchange application.

Users who wish to access and trade on this market will be required to establish a connection to new TCP/IP port number for this market. Normal processing will then follow as per the defined API. The following points should be noted:

Download notes

 To provide easier access to data, requests downloaded from the primary markets will be inclusive of the mutual market data. For example the download of MTM data, when requested from primary market will include primary market as well as mutual market entries for MTM data. (The primary market is defined as either Equity Derivatives or Commodity Derivatives). This holds true for the following data requests:

Name	Data Type number	
Display Data	1	
Instruments data	2	
Contract Dates	3	
Strike Data	4	
Active Orders Data	5	
Completed Orders	7	
Deal Data	8	
Positions data	9	
Unmatched deal data	10	
MTM data	16	
Skew	19	
Daily Rates	25	
Trace Deal data	64	
Daily Account Summary	70	
Group definitions	78	
Fee data	79	
Fee Scale data	80	
Fee Calculation data	81	
Exchange Announcements	89	
Early Valuations	100	
First Trade of the day	103	
Comprehensive Orders	106	

- When sending a download request to the mutual market, data will only be returned for the mutual market. For example the download of MTM data, when requested from the mutual market will only include entries for the mutual market
- To determine which contracts are available on the mutual market, a download of the Display Data can be sent to the mutual market.
- Any transactions on contracts which are listed on the mutual market, these
 transactions should be sent to the connection established to the mutual market. For
 example when sending a Order Insert Message for an instrument listed on the mutual
 market, this message should be sent to the connection established to the mutual
 market.
- When logging into the mutual market instance the credentials of either CDD or EDM user should be used.
- Similarly when changing a password on the primary market, and these credentials
 are used on the mutual market, the change password message must be sent to the
 mutual market as well.

4.18 Automated Applications connecting to NUTRON

Any applications used for market making or algo trading purposes must be declared as such before connecting them to the JSE environments.

Applications used for automated trading/quoting activity should make use of the single bid / offer per principal functionality to prevent excessive cancellation of order messages into the exchange. See section 7.3.4 and the Cancel Flag field in the Insert Order Structure.

Further the JSE requests all applications of this type to be linked to a user code that is flagged as a Market Maker account. The Market Maker flag changes the behavior of the API slightly. The flagging of the user code as a Market Maker can be requested from the JSE at any time.

Please refer to example below for details:

1. Orders

- a. Active order confirmations will be sent to the user as per normal.
- b. The Active Order Sequence number sent is an official record of the receipt of the active order, and can be used to cancel or replace the active order.
- c. When logging out, the setting "Delete orders on lost connection" is enabled by default, regardless of the user's login message. Therefore any log out, or lost connection will result in all the users active orders being cancelled from the order book.

2. Matching of active orders

- a. Active orders placed by the users which result in a match will be cancelled, and a new "physical" copy of this active order will be issued.
- b. The above means that a new active order sequence number will be generated, and sent to the user, and this active order sequence number will be recorded as the matching active order.
- An active order delete message (123) will be sent for the previous active order.
- d. Consider the below example:
 - i. Active Order is placed to Buy 100 DEC ALSI at 2500
 - ii. In reply active order sequence number 1 is returned by the exchange
 - iii. Another user then trades this active order.
 - A 123 Delete message will be sent for active order sequence number
 - v. A new physical copy of this active order will be recorded in the database, and a 123 insert message for sequence number 2 will be sent to the user, with a copy of the details from sequence number 1.
 - vi. A 123 insert message for completed order, deal and/or position will be returned to the user.
 - vii. A 123 delete message will be sent for sequence number 2, to indicate that it has matched.

5. Log In Process Message

5.1 Establish a connection to the market

Refer to Section 4.2 for protocol details.

The user must create a TCP/IP socket and attach this to the listening market, using the appropriate IP Address and Port number. This connection must be maintained throughout the life cycle of the session. Any break in this connection would be seen as an irregularity in the system and the user would be removed from the market at the exchange's end.

5.2 Market encryption key

When the system accepts a new connection a message (type 16) will be generated and sent to the user who established the connection. This message contains the normal headers. The data part of the message contains a key for the session.

5.3 Sending the login message

When the session key is obtained the user can send their login message. The structure of this message is defined in section **7.1.2 Log in Message**. An example of this log on message is provided in table 2.1.

Table 2.1

Field	Example	Description
Working Directory	C:\Derivtrading\	The working/running directory of the application. This is used for tracking and user assistance.
Company Code*	API USER	The code of the company developing the software that is logging in. The exchange will assign this code to the developing software company after conformance test.
Version*	1.0.0.1	The version number of the application. This is user defined.
View All Dealer Data*	1	Compliance officers of a member firm can use this to get information on data for other dealers in the firm.
		If this is set to true the user logging in will receive all deals, orders, completed orders and unmatched deals from all dealers in the member firm
Delete Orders on lost connection**	1	If this field is set, the system will delete all orders when a socket error is received from the user.
		* This is not needed for Information subscribers.
Encrypted password*	#@\$#@\$	See description below.
Active Directory User Name*	APIUSER	See description below.
Domain*	JSE	See description below.

5.3.1 Encrypted Password, User Name and Domain

- The Encryption Key Buffer is made up of:
 - Session key + Member code + Dealer code + Password
- The Data Buffer is made up of:
 - Member code + Dealer code + Date (CCYYMMDD)
- The encryption key is used to encrypt the data, which is then sent in the Encrypted Password field.
- The system will reply with a login acceptance message. (Refer to Message type 1) if authentication succeeds.
- If the system does not authenticate the user an error message will be sent. The user is then restricted to only changing their password. After the user has done this successfully, they can login again using the same session key.

When encrypting the password it is important that the buffers used to hold the key and data are 0 filled for unused characters, as the blowfish algorithm uses block sizes of 8 bytes. Thus a password of length 11 will encrypt to 16 bytes, and the 5 unused bytes need to be null or 0.

Please note that the member code and dealer code / user code are applicable to all API users, not only to trading participants. In the message header, the member code field for Information Subscribers must be 'DATA', the user code that the Exchange supplies must be filled into the user code field in the login message.

The password must comply with the following standards:

- Minimum length 8 characters
- Complexity: Any three of the following four:
 - o Uppercase
 - o Lowercase
 - o Numeric
 - Special character

5.4 I'm Alive

The system will transmit to the API user an 'I'm alive' message (message 10, **Section 8.5**). This will only be transmitted if no message has been sent from the system to the user in the last 45 seconds, or a pre-configured amount of time set by the Exchange.

The API user must send a Heart beat message (message 84, **Section 7.9**) to the system if there has not been a message sent from the user in the last 45 seconds, or a pre-configured amount of time set by the Exchange.

6. Data Sources

Data can be requested from the system by sending a request message (See **6.3 Requesting Data**). A series of compressed message packets will be sent to the user in response to the request. Each of these packets will be preceded with a Transport Header, Message Header and Request Data Header. (See **Section 4.7** for the handling of the response)

In the Request Data Header (**Section 9.1**) the Data Type defines the structure of the data. The size of the decompressed data will be a multiple of the size of the defined structure. This decompressed data can therefore be type cast into a series of records.

Example:

- 1. Request data for MTM File (Type 16)
- 2. Received a complete data buffer of 414 bytes (After decompression).
- 3. Number of records contained = Length of Decompressed Buffer (414) / Size of MTM Structure (46) = 9
- 4. 9 Records returned by Download.

6.1 Historical Data

Data can be requested for the previous business day. The Data Request message contains a date parameter, and must be set to download data for the required date.

Table 4.1 contains a reference to data sets available for historical data retrieval.

6.2 Error and Information Messages

IT IS SUGGESTED THAT THE API USER ENSURES THAT THE ERROR AND INFORMATION MESSAGE (TYPE 125) HAS BEEN CATERED FOR, AND HANDLED.

These messages are sent to users specifically when;

- An error occurs as a result of a message sent
- When a requested process cannot be completed,
- When the exchange wishes to make an announcement of any sort.

Certain announcement messages are generated automatically by the system, for example, warnings on market open, auction start, etc. These messages contain an integer field indicating the error number, this is followed by a byte field indicating if the message is an error message or a information message. These fields are followed by the messages in text format. The exact text of the message may vary as the message may include contract information.

(Refer to Error and Information Messages see Section 11)

6.3 DOS Date Format

This format is the compressed DOS 2 byte date (ISO 8601 MS theta-1980) consisting of 16 bits where the day is stored in bits 0-4, the month in bits 5-8, and the year, with base of 1980, is stored in the remaining bits.

0	1	2	3	4	5	6	7	8	9	10	11	12	13	14	15
Day					Mont	:h			Year						

This is the equivalent of a small integer (date).

The standard formula for calculating a DOS date format is:

```
todaydate = ((Year - 1980) * 512) + (Month * 32) + (Day);
```

The formula for decoding the dos date is:

```
int day = date & 0x1F;
int month = (date & 0x1E0) >> 5;
int year = ((date & 0xFE00) >> 9) + 1980;
```

6.4 Requesting Data

There are several different data retrievals that have a data type associated with them. Once the data has been requested a 36 message(s) is returned with the requested data. See **Section 4.7.**

To obtain a data download, 256 is added to the Data Type field. For example referring to the 36 message above the Data Type for Active Orders is a 5. A 36 request for a Data Type 261 will be sent to download the Active Orders data.

6.5 123 Messages vs. 36 Messages

The 123 and 36 Messages are received when downloading or receiving private and public data from the exchange.

Updates or inserts are received intra-session with message type 123, which always contains only one record.

When an input message 36 is sent; messages containing multiple records can be received.

NOTE: Data retrieved when input message 36 is sent is identified by the Data Type + 256, whereas Data received via the 123 message is identified by Data Type without the 256 addition.

Example:

When a 36 Message is sent to the exchange containing data set Number 257 (Market Display), multiple records will be received.

During the trading session a 123 Message (Data Update) can be received containing data type indicator Number 1 (Market Display). This will only contain one record, an insert, update or delete for the display data.

Example:

On a Report only Deal insert message, the user would receive a 123 message with indicator set to unmatched and action set to insert.

6.6 Market Display data

To facilitate the ease of trading, a data set is available through the API specification that contains the entire set of contracts available for real-time trading on each market. The Market Display data contains all relevant links of each contract (Instrument, Date and Strike Sequences. See **Section 6.6**). The market display data also contains the information for that contract that is relevant for trading of the contract in the current market session.

The data set structure is available for retrieval as a Message 36 in Request Data Header – Message Type 36 and 123.

6.7 Instrument, Date and Strike Sequences

The system defines contracts by an Instrument, Date and Strike Sequence. These are all linked (Display Data Set) and together define a contract. Each sequence refers to a specific record within a data set that holds information about a specific Contract. For example the instrument sequence number can be linked to the instrument data set, and the instrument data set contains all the relevant information of that instrument.

Each combination of instrument, date and strike sequences is an individual and unique contract.

The **Instrument** refers to the underlying type. These values contain information about the instrument.

The **Date** refers to the expiry in the Contract. This contains information that is specific to this expiry date.

The **Strike** refers to the option on the Contract. If the strike sequence is zero the contract is a Future, otherwise the contract is an Option. The strike contains the information for the option or delta.

Example table of instrument, date and strike sequences used:

Key
IS – Instrument Sequence
CS – Contract Date Sequence
SS – Strike Sequence

INSTRUMENT	DATE	STRIKE	CONTRACT CODE	DESCRIPTION
ALSI	DEC 2006	SS 0	FZ615 ALSI	Future
IS 1	CS 1			
ALSI	DEC 2006	1500 Put	YZ615 ALSI	Option
IS 1	CS 1	SS 1	1500 P	
ALSI	DEC 2007	1500 Call	YZ715 ALSI	Option
IS 1	CS 2	SS 2	1500 C	
ALSI	DEC 2007	SS 0	FZ715 ALSI	Future
IS 1	CS 2			
FBWC	DEC 2006	SS 0	FZ615 FBWC	Future
IS 2	CS 3			
FBWC	DEC 2006	1500 Put	YZ615DFBWC	Delta Option
IS 2	CS 3	SS 3	1500 P	
FBWC	DEC 2007	1500 Call	YZ715DFBWC	Delta Option
IS 2	CS 4	SS 3	1500 C	
FBWC	DEC 2007	SS 0	FZ715 FBWC	Future
IS 2	CS 4			

The date sequence 1 is connected to the ALSI instrument and is a date of the ALSI. The FBWC instrument will have its own set of date sequences. Data sequences are not interchangeable on instruments as they contain information relating to an instrument for the expiry.

Complex instruments are linked in a similar fashion. An extra set of sequence numbers is available in the Market Display data set called Second Instrument Sequence and Second Date Sequence, using the table below and the following complex instruments will be created by the system:

INSTRUMENT	SECOND INSTRUMENT	DATE	SECOND DATE	STRIKE	CONTRACT CODE	DESCRIPTION
ALSI IS 1	ALSI IS 1	DEC 2006 CS 1	DEC 2007 CS 2	SS 0	ZZ6Z7 ALSI	Spread between DEC 2006 and DEC 2007 ALSI
FBWC IS 2	FBWC IS 2	DEC 2006 CS 3	DEC 2007 CS 4	SS 0	ZZ6Z7 FBWC	Spread between DEC 2006 and DEC 2007 FBWC
ALSI IS 1	FBWC IS 2	DEC 2006 CS 1	DEC 2006 CS 3	SS 0	XZ6Z6 ALSI/FBWC	Switch between DEC 2006 ALSI and FBWC
ALSI IS 1	FBWC IS 2	DEC 2007 CS 2	DEC 2007 CS 4	SS 0	XZ7Z7 ALSI/FBWC	Switch between DEC 2007 ALSI and FBWC

Contract **Inheritance** flows from the instrument to strike. Thus the valuation date on the strike will override the expiry date on the contract date.

The contracts available on the market and the sequence numbers that make up the contract are available in the Market Display Data.

6.8 Entity Codes

The following Entities used currently exist in the system:

- Member
 - Members are 5 byte long Pascal type strings
 - o Example: ABCD
- Dealer
 - o Dealers are 4 byte long Pascal type strings
 - o Example: JOE
- Clients
 - Clients are 7 byte long Pascal type strings. 3 Alpha, followed by 3 numeric characters
 - Example: CLI001
- Sub-Accounts
 - Sub-accounts are 6 byte long Pascal type strings, that do not end in 'C'
 - o Example: SUB99
- Clearing Members
 - o Clearing members are 6 long Pascal type strings
 - Clearing members always end with a character C in byte 5
 - o Example: ABCDC

6.9 Contract Character Convention

6.9.1 Type Convention

CHARACTER	CONTRACT	Position	EXAMPLE
F	Future	1	FG427 ALSI
Υ	Option	1	Y G427 ALSI 12.13 C
Z	Spread	1	Z G4H4 ALSI
Х	Split / Switch	1	XG4G4 ALSI/INDI

6.9.2 Year Convention

NUMERAL	YEAR	Position	EXAMPLE
7	2007	3	JG 7 30 JBAR
8	2008	3	FG 8 27 R153
9	2009	3	HG 9 27 JROD
Α	2010	3	FG A 27 ALSI
В	2011	3	FG B 12 FINI
С	2012	3	FHC01 GOVI
		3	FH#01 FBWC

6.9.3 Month Convention

CHARACTER	Month	Position	EXAMPLE
F	January	2 (+ 4 Spreads)	F F 427 ALSI
G	February	2 (+ 4 Spreads)	Y G 527 ALSI 15000 C
Н	March	2 (+ 4 Spreads)	F H 627 ALSI
J	April	2 (+ 4 Spreads)	F J 730 ALSI
K	May	2 (+ 4 Spreads)	F K 827 ALSI
M	June	2 (+ 4 Spreads)	F M 927 ALSI
N	July	2 (+ 4 Spreads)	Y N 527 ALSI 15000 C
Q	August	2 (+ 4 Spreads)	FQ730 ALSI
U	September	2 (+ 4 Spreads)	F U 404 ALSI
V	October	2 (+ 4 Spreads)	FV404 ALSI
X	November	2 (+ 4 Spreads)	F X 427 ALSI
Z	December	2 (+ 4 Spreads)	F Z 721 ALSI

6.9.4 Day Convention

Note: When the contract code refers to a complex instrument (referring to 2 contracts), the 'day' field is not used. This is retrieved from the underlying contract dates that make up the complex instrument.

CHARACTER	DAY	Position	EXAMPLE
XX	27	4 & 5	FG4 27 ALSI
(where XX equal			
days of the month			
and XX is <= to			
31)			

6.9.5 Contract Code Description and Implementation

The contract code will be presented in the following format in all contract code fields. The format is give as:

0	1	2	3	4	5	6	7	8	9	10	11	12	13	14	15	16	17	18	19
%	Т	М	Υ	D	D	d	С	C	C	С	S	S	S	S	S	S	S	S	С

- % Length of the contract code string
- T Instrument Type (See 6.9.1)
- M Month Character (See 6.9.3)
- Y Year Character (See 6.9.2)
- D Day Characters (See 6.9.4)
- d Delta Option indicator
- C Instrument Name
- S Strike Value
- c Call or Put Indicator

The following are some examples:

6.9.5.1 Future Contract (May 2007 ALSI)

	0	1	2	3	4	5	6	7	8	9	10	11	12	13	14	15	16	17	18	19
ſ	10	F	Κ	7	2	1		Α	L	S										

6.9.5.2 Naked Option Contract (May 2007 ALSI 26 000 Call)

0	1	2	3	4	5	6	7	8	9	10	11	12	13	14	15	16	17	18	19
19	Υ	K	7	2	1		Α	L	S		2	6	0	0	0		0	0	С

6.9.5.3 Naked Option Contract (May 2007 TKGQ 2.53 Put)

0	1	2	3	4	5	6	7	8	9	10	11	12	13	14	15	16	17	18	19
19	Υ	K	7	2	1		Т	K	G	Q	2		5	3	0	0	0	0	Р

6.9.5.4 Delta Option Contract (May 2007 CDAG 25 603.65 Put)

0	1	2	3	4	5	6	7	8	9	10	11	12	13	14	15	16	17	18	19
19	Υ	K	7	2	1	D	C	D	Α	G	2	5	6	0	3		6	5	Р

6.10 Origin field Descriptions

The Origin field is an indicator of the process that was followed which caused an unmatched trade, trade or completed order. For example if the origin is Accumulate it then indicates that the trade is the result of an accumulation.

NAME	CHARACTER	DESCRIPTION
None	' ' – byte 32	No activity recorded on trade
Accumulate	А	Trade Accumulation occurred with this trade as result
Principle Change	D	A trade was split with a change in the principle from the original
Assign Send	Q	This trade has been assigned This trade cant be accumulated, assigned or split again
Assign Receive	F	This trade is a result of a trade that was assigned to another party, and this is the opposite leg generated.
Rolling forward position	R	This trade is a result of a roll forward on a position.
Tripartite Receive	Т	This trade is the result of a tripartite allocation

		forward leg.
On Screen	0	This trade is the result of an On Screen trade
Report Only	Р	This trade is the result of report only trade that occurred
Sub Account Modification	S	This trade is the result of a sub-account modification
Option Exercise	E	This trade is the result of a option exercise
Option Abandon	В	This trade is the result of a option abandon
Tripartite Send	W	This trade was allocated to the client of another member.
		This trade cannot be assigned, accumulated, split or used in another tripartite allocation
Allocate Send	L	The trade was used in a split transaction. This trade cannot be accumulated, split again, used in a tripartite allocation or assigned.
Allocate Receive	М	This trade is the client's leg of a split or allocation. This trade cannot be split again.
Corporate Action	С	This trade is the result of a corporate action.
Sub Account Change	Н	This indicates that a sub account has been changed on a trade leg.
Allocation Error	G	This indicates that this trade has been corrected as the client was incorrect
Allocation Correction	I	This indicates that this trade is a correction trade for a client trade which was booked incorrectly
Principle Correction	N	This indicates that this trade is a correction trade for a client trade that was booked incorrectly and subsequently moved back to the member's account.
Transfer	K	Indicates this trade was as a result of a transfer.
Report Only After Roll	8	Is to be used for input purposes only when reporting Roll Over Trades. Please see "Reporting Roll Over Trades" (pg 53) for additional details.

6.11 Reason field Descriptions

The Reason field is an indication of why an unmatched trade is booked.

NAME	CHARACTER
Correction Trade	A
Mis-deal	В
Mis-match	С
Structured Trade	D
Normal Trade	N or byte 32 (space)
Corporate Action	R
Allocation Correction	L
Exchange For Physical	E
ExchangeForRisk	F
DeltaOptionTrade	G
StructuredOptionTrade	Н
NettOffClient	I
RingFencedTrade	J

7. Input Messages

7.1 Connection Messages

7.1.1 Encryption

The encryption method used is Blowfish. The following URL can be referenced for example and explanations for the blowfish encryption methodology.

http://www.schneier.com/blowfish-download.html

Encryption is required in the following two scenarios:

- When the API user sends a Login Message (Message Type 0)
- When the API user sends a Password Change Message (Message Type 88)

The encryption algorithm uses the following values:

- Hash Mode: Sha1
- Cipher Mode: Blowfish is a variable-length key block cipher
- Block size: 8 bytes 64 bits
 Max key: 56 bytes 448 bits

Test vectors are available on the following website for testing purposes: http://www.schneier.com/code/vectors.txt

Some samples from this website include:

Key Used	Bytes Encrypted	Encrypted Bytes
0000000000000000	0000000000000000	4EF997456198DD78
FFFFFFFFFFFFFF	FFFFFFFFFFFFFF	51866FD5B85ECB8A
3000000000000000	1000000000000001	7D856F9A613063F2
1111111111111111	1111111111111111	2466DD878B963C9D
0123456789ABCDEF	1111111111111111	61F9C3802281B096
1111111111111111	0123456789ABCDEF	7D0CC630AFDA1EC7
0000000000000000	000000000000000	4EF997456198DD78
FEDCBA9876543210	0123456789ABCDEF	0ACEAB0FC6A0A28D
7CA110454A1A6E57	01A1D6D039776742	59C68245EB05282B

7.1.2 Log in Message – Message type 0

Name	Length	Туре	Description	Case	Example	Comment
Working Directory	255	Р	AN	UL	C:\API	Current Working directory of application
Company Code*	20	Р	AN	UL	APIUSER	Company Code assigned to you by the exchange.
Version*	10	P	AN	U	1.0.0.1	Version number accepted as current version of API solution, as agreed with exchange.
View All Dealer Data*	1	В	N	n/a	1 – True 0 – False	The logged in user can see all other dealers data (only master dealer)
Delete Orders on lost connection*	1	В	N	n/a	1 – True 0 – False	Delete the dealer's order if he disconnects, or loses

						connection from the exchange
Encrypted password*	24	В	AN	n/a	"@!#%@#"	See description below
Active Directory User Name*	255	Р	AN	n/a	APIUSER	The Active Directory user name assigned to you by the exchange
Domain*	255	Р	AN	n/a	JSE	The domain name assigned to you by the exchange.

Total Length: 821 Bytes

Encrypting the password:

- The Encryption Key Buffer is made up of:
 - Session key + Member code + Dealer code + Password
- The Data Buffer is made up of:
 - Member code + Dealer code + Date (CCYYMMDD)
- The encryption key is used to encrypt the data, which is then sent in the **Encrypted Password** field.

7.1.3 Log out Message – Message type 4

- This message does not contain any details.
- The exchange will log the user out of the market, and if "Delete Orders on Lost Connection" is selected in the login message, all active orders on the market would be deleted.

7.1.4 Re Request – Message type 3

Re Request of 59 messages. The Display Update (Message Type 59) contains the sequence numbers required to facilitate this request. The From Sequence and To Sequence are both inclusive in the result set. The exchange will reply in result sets of 100 sequences at a time, for the supplied sequence number range.

When the user is disconnect, and re-connects they are advised to re-request missing messages starting with the last global sequence number received. This is to ensure that any updates to the last global sequence number received are taken into account.

The user is also advised that live messages should be received in conjunction with the response to re-requests. This is to avoid missing live messages whilst re-requests are being received.

It is also advised that if a sequence number is received out of order, the user should build functionality that manages any triggers for re-request. This functionality could potentially make use of a counter that only after 3 checks, triggers a re-request for a missing sequence number. This will cater for the possibility that a sequence number is received out of order due to message routing or other factors, and allow the user to ensure all data is received in good order.

Name	Length	Type	Description	Case	Example	Comment
From	4	I	N	n/a	12	From this sequence
Sequence*						number
To Sequence*	4	1	N	n/a	112	To this sequence
						number

Total Length: 8 Bytes

7.1.5 Password Change Message – Message type 88

The password encryption works similarly to the login password except that the new and old passwords are the encrypted data that is transferred.

The following are NOT length prefixed:

- Daily Key
- Member Code
- Dealer Code
- Old Password
- New Password
- Key Buffer
- Data Buffer
- Encrypted Result

The process is as follows for encrypting the old password.

- o Key Buffer: Daily key + member code + dealer code + old password
- o Data Buffer: old password
- o The encrypted result is then sent in the Old Password field.

The process is as follow for encrypting the new password.

- o Key Buffer: Daily key + member code + dealer code + old password
- o Data Buffer: new password
- o The encrypted result is then sent in the New Password field.

Name	Length	Type	Description	Case	Example	Comment
Old Password*	24	В	AN	n/a	@@#*%	The previous password in encrypted format.
New Password*	24	В	AN	n/a	%%@&\$	The new password in encrypted format.
Active Directory User Name*	255	Р	AN	n/a	APIUSER	The Active Directory user name assigned to you by the exchange.
Domain*	255	Р	AN	n/a	JSE	The domain name assigned to you by the exchange.

Total Length: 558 Bytes

7.2 Subscription Messages

7.2.1 Unsubscribe Contract – Message type 42

To inform the system that the user no longer wants to receive Display Updates on a particular contract, a user must send a Message Type 42 with the list of contracts that they wish to unsubscribe from. This message caters for up to 40 contracts per message. To unsubscribe to all options on the market, the message can be sent with a quantity of 1 and an empty list of contracts.

Name	Length	Type	Description	Case	Example	Comment
Quantity*	2	1	N	n/a	3	Number of
						contracts to
						unsubscribe from.
Contracts to	40*20	Р	AN	U	FG603 ALSI,	List of contracts
unsubscribe*					FG603 INDI,	names to
					FG603 FINI	unsubscribe from

Total Length: 802 Bytes

7.2.2 Option Contract Subscription – Message type 67

Sending this message type will result in the API user receiving Display Updates (Message Type 59) on the contracts listed in the Option Contract Subscription Message.

The following scenarios are catered for:

- If the message contains the future contract the user will be subscribed to all option strikes' depths on the future expiry.
- If the message is empty all the options on the market on which an order has been placed, will be subscribed to.
- If a single option is specified only this contract will be subscribed to.

When subscribing to a contract using the 67 message, further updates will be sent when activity is recorded on that contract. To receive an initial state of the contract in terms of market statistics the display file will contain the latest information for this contract. It is advised that the information in the display data download is used as an initial state of the contract, and that the 67 message is used to subscribe to further updates.

Name	Length	Туре	Description	Case	Example	Comment
Contract	20	Р	AN	U	FG503	See explanation above for
Name*					ALSI	implementation.

Total Length: 20 Bytes

7.2.3 Future Contract Subscription – Message type 99

Sending this message type will result in the API user receiving Display Updates (Message Type 59) on the contracts listed in the Future Contract Subscription Message. Up to 40 contracts are catered for in this message.

Name	Length	Type	Description	Case	Example	Comment
Quantity*	2	I	N	n/a	2	The number of contracts for request.
Contracts Requested For Display*	40*20	Р	AN	U	FG625 ALSI, FG612 INDI	This field displays all the contract names that have been requested.

Total Length: 802 Bytes

7.2.4 Option Statistics Request – Message type 135

The Option Statistics Request allows a user to receive a Display Update (Message Type 59) which will include information for all option contracts traded since the beginning of the trading session. Therefore statistics included in the Display Update Message such as volume, last price, days high and days low will be filled with the details for option contracts traded.

The contract name field of this message should be left empty when sending this request.

Name	Length	Туре	Description	Case	Example	Comment
Contract	20	Р	AN	U		See explanation above for
Name*						implementation.

Note regarding subscription and global sequence number

When subscribing to an update on a contract, the resulting 59 message will contain a global sequence number of the last global sequence number sent, and will not increment. Therefore 59 messages received as a reply to a subscription message (message type 99) should not be used as part of any global sequence number processing, as these updates do not fall in line with the normal sequence number series. Any subsequent 59 messages after subscription has been processed will continue with the normal global sequence number series.

7.3 Order Insert/Suspend/Cancel Messages

7.3.1 Suspend/Delete Active Order Message – Message type 8

The Suspend Order message informs the system to either suspend or delete the order with the specified exchange order sequence. The activity (suspend or delete) is controlled by the suspend / delete flag in the message. This message should be used for suspending or deleting orders which are currently on the order book as active.

Name	Length	Туре	Description	Case	Example	Comment
Exchange Order Sequence*	4	Ι	N	n/a	2563	Sequence number of order to suspend or delete
Contract Name*	20	P	AN	U	FG503 ALSI	Name of contract on which order will be suspended. Only used for suspending an order.
Buy or Sell*	1	С	A	U	В	Indicates whether the order being suspended/deleted is a Buy(B) or Sell(S)
Suspend/Delete Flag*	1	С	A	U	S	S – Suspend, D - Delete

Total Length: 26 Bytes

7.3.2 Delete Order Message – Message type 15

The Delete Order message allows the user to delete an order with the specified exchange order sequence which are either currently suspended or active. This message should be used for deleting orders which are currently suspended. This message cannot be used to delete orders which are currently active.

Name	Length	Туре	Description	Case	Example	Comment
Exchange Order Sequence*	4	I	N	n/a	6262	Order Sequence number of order to delete

Total Length: 4 Bytes

7.3.3 Resubmit Order Message – Message type 27

The Resubmit Order Message allows a user to resubmit a particular order with the specified order sequence number. This will submit the order onto the live trading screen, and a subsequent display update will be returned, if an error does not occur.

Name	Length	Туре	Description	Case	Example	Comment
Order Sequence number*	4	I	N	n/a	100015	Order Sequence number of suspended order to be resubmitted. This will make the suspended order

		an active order.

Total Length: 4 Bytes

7.3.4 Order Insert Message – Message type 56

- Order messages are stacked and 11 orders can be inserted on different contracts in one message.
- The message is preceded with a number of orders and a first order message, followed by the other orders that can be inserted.
- The following fields apply to all orders:
 - o Order Principal
 - o Order Type
 - o User Member
 - o User Dealer
 - o Order Timeout
 - Cancel Flag
- The number of orders indicates the total orders to be inserted including the first order.

Exception Handling:

When processing multiple order entries in this message, each order will be validated
individually and processed. Order rejection messages (message type 126) will be
returned for each order which is rejected, with an indication of the order reference
and the error number and message. Orders which are successfully processed will be
acknowledged with the appropriate file update message (message type 123).

Order message makeup

Name	Length	Type	Description	Case	Example	Comment
Number of orders (NOB)*	1	В	N	n/a	2	Only values 1 – 11 are valid
First Order*	Size of First Order	First Order	n/a	n/a		First Order structure
Other Orders	10 * Size of Other Order	Other Order	n/a	n/a		Can handle up to 10 items of Other Orders structures

Total Length: 686 Bytes

First Order Structure

Name	Length	Туре	Description	Case	Example	Comment
Contract Name*	20	Р	AN	U	FG503 ALSI	Name of contract on which the order will be inserted
Buy Or Sell*	1	С	A	U	B, S	This indicates whether the order being inserted is a Buy(B) or Sell(S)
Order Value*	8	D	N	n/a	19543.00	Quoted value of order.
Quantity*	4	I	N	n/a	10	This field indicates the number of contracts involved in the order message
Iceberg Quantity	4	I	N	n/a	10	This field indicates the number of contracts in total if the order is of type

						Iceberg.
Order Principal*	8	Р	AN	U	AAAA / ABC678	This field displays the code of the Principal to the deal
Order Type*	1	В	N	n/a	0 - Normal; 1 - Take or Kill; 2 - Fill or Kill; 4 - Iceberg; 8 - Stop Order; 16 - At Best Order; 32 - All or Nothing Order; 128 - At Close Order	Currently supported: 0 – Normal 1 – Take or Kill 2 – Fill or Kill 4- Iceberg Order
User Reference*	10	P	AN	U	FFS2232S	Reference number to appear on order message.
User Dealer*	4	Р	A	U	XXZ	Dealer code of intended dealer.
Order timeout	4	1	N	n/a	45	This field displays the number of seconds until the order expires
User Member*	6	Р	AN	U	AAAA	Member code of intended member.
Cancel Flag	4	I	N	n/a	1	See Explanation below for implementation.
Unused	4	В	n/a	n/a		·
Unused	4	В	n/a	n/a		
Hold Over Date	3*4	I	N	n/a	2007, 5, 15	Date until which the order is good for. This order will be resubmitted at the start of trading until this order is satisfied.
Principle Agency*	1	С	A	U	'P' or 'A'	Principle Agency indicator
Additional User Reference	10	Р	AN	n/a	ABCD123	Additional user reference field

Total Length: 105 Bytes

Other Order Structure

Name	Length	Туре	Description	Case	Example	Comment
Contract Name*	20	Р	AN	U	FG503 ALSI	Name of contract on which order will be inserted
Buy Or Sell*	1	С	A	U	B, S	Buy/Sell field of the order being inserted
Order Value*	8	D	N	n/a	19426.45	The quoted value of the order.
Quantity*	4	I	N	n/a	10	This field displays the number of contracts involved in the deal.
Unused	4	В	n/a	n/a		

Principle Agency*	1	С	А	U	'P' or 'A'	Principle Agency indicator
User Reference*	10	Р	AN	U	FFS2232S	Reference number to appear on order message.
Additional User Reference	10	Р	AN	n/a	ABCD123	Additional user reference field for users to place an order

Total Length: 58 Bytes

Cancel Flag	Description
0	No cancel
1	Cancel all orders for this dealer currently on this contract, on the specified buy or sell stack
2	Cancel all orders for this principle currently on this contract, on the specified buy or sell stack

Order Type Definitions

- Iceberg Order The bid message has place for a quantity and Iceberg Quantity.
 When the Iceberg Order Type is selected an order with Quantity 10 and Iceberg
 Quantity 100, an order will be place on screen for a quantity of 10, and when hit, an
 order will automatically be submitted for a further 10 contracts, when this is hit
 another order will be submitted automatically etc. until the Iceberg Quantity of 100 is
 reached.
- At Best Order This order takes no price, and an order will be submitted onto the
 exchange automatically at the best price on top of the stack. The order price will
 follow the best price until completely satisfied.
- Stop Order This is an At Best Order and will follow the best price. If the market price
 goes below the stop price specified in the price field of the order message, the order
 will automatically be pulled.
- All Or Nothing This is an order which must be completely satisfied before it is removed from the stack. An order can therefore be submitted onto the system and will remain until completely satisfied.
- At Close Order This order is placed onto the system and only appears at market close. At the close of on screen trading period, all at close order orders are submitted onto the market and matched if possible.

7.3.5 Cancel All Active Orders Message – Message type 85

The Cancel All Active Orders Message allows a user to delete all active orders currently on the market. There are various options for cancelling all orders which are detailed in the Cancel Flag description.

Name	Length	Туре	Description	Case	Example	Comment
Contract	20	Р	AN	U	FG503	Name of contract to be
Name					ALSI	cancelled. Applicable only

						when Cancel Flag 0, 1, 2, 3
Cancel	2	I	N	n/a	4	See explanation below for
Flag*						implementation.
Buy Sell	1	С	Α	U	B or S	Buy or sell side to cancel.
						Applicable only if Cancel
						Flag not 4.

Total Length: 23 Bytes

Name	Cancel Flag
Top Bid or Offer on Contract	0
All Bids or Offers on Contract	1
All Bids or Offers on all Expiries for Instrument	2
All Bids or Offers on Contract's market sector	3
All Bids and Offers on market	4

7.3.6 Reduce Active Order Quantity – Message type 104

The reduce order allows the user to decease the quantity of an order without changing the place in the stack.

Name	Length	Туре	Description	Case	Example	Comment
Exchange	4	I	N	n/a	53335	Exchange Order
Order						Sequence of order to
Sequence*						be reduced.
Future	20	Р	AN	U	FG503	Name of contract on
contract					ALSI	which order will be
name*						reduced
Quantity*	4	I	N	n/a	10	New Quantity of order.
Buy Or Sell*	1	С	Α	U	B, S	This field indicates
						whether the order being
						reduced is a Buy(B) or
						Sell(S)

Total Length: 29 Bytes

7.3.7 Edit Suspended Order – Message type 118

The Edit Suspended Order Message allows a user to edit the details of a particular suspended order with the specified order sequence.

Name	Length	Type	Description	Case	Example	Comment
Contract Name*	20	Р	AN	n/a	FG625 ALSI	Contract of order to be suspended.
Buy Or Sell*	1	С	A	U	B, S	This indicates whether the suspended order being edited is a Buy(B) or Sell(S)
Order Value*	8	D	N	n/a	19232.00	This indicates the value of the order in Rand terms.
Quantity*	4	I	N	n/a	10	This field displays the number of contracts.
Principal*	8	Р	AN	U	ABC343	Principal for new order.
User Reference*	10	Р	AN	U	RFW3422	Reference number

						for new order.
Dealer Code*	4	Р	AN	U	ABC	Dealer code for new order
Member Code*	6	Р	AN	U	AABB	Member code for new order
Order Sequence*	4	I	N	n/a	5322	Suspended order to be edited.
IcebergQuantity	4	I	N	n/a	2450	Max quantity for iceberg orders
Hold Over Date	3*4	I	N	n/a	2007, 5, 15	Date until which the order is good for. This order will be resubmitted at the start of trading until this order is satisfied.
Additional User Reference	10	Р	AN	n/a	ABCD123	Additional user reference number for this order

Total Length:91 Bytes

7.3.8 Edit Active Order By Active Order Sequence Number– Message type 160

The edit active order by active order sequence number message allows users to edit the details of an existing active order with a single message. The exchange will automatically replace the details of the active order with the details supplied in this message.

Name	Length	Туре	Description	Case	Example	Comment
Contract Name*	20	Р	AN	n/a	FG625 ALSI	Contract of order to be edited. This must remain the same as the original order.
Buy Or Sell*	1	С	A	U	B, S	This indicates whether the suspended order being edited is a Buy(B) or Sell(S). This must remain the same as the original order.
Order Value*	8	D	N	n/a	19232.00	This indicates the value of the order in Rand terms.
Quantity*	4	I	N	n/a	10	This field displays the number of contracts.
Principal*	7	Р	AN	U	ABC343	Principal for new order.
User Reference*	10	Р	AN	U	RFW3422	Reference number for new order.
Dealer Code*	4	Р	AN	U	ABC	Dealer code for order. This must remain the same as the original.
Member Code*	6	Р	AN	U	AABB	Member code for the order. This must remain the same as the original order.
Order Sequence*	4	I	N	n/a	5322	Suspended order to be edited.
Additional User Reference	10	Р	AN	n/a	ABCD123	Additional user reference for this active order

Total Length: 75 Bytes

7.3.9 Edit Active Order By User Reference Number- Message type 161

The edit active order by user reference number message allows users to edit the details of an existing active order with a single message. The exchange will automatically replace the details of the active order with the details supplied in this message.

Note, that the order sequence number is not required in this message, and therefore allows the user to edit the details of an active order without requiring the acknowledgement from the exchange of the active order.

Name	Length	Type	Description	Case	Example	Comment
Contract Name*	20	Р	AN	n/a	FG625 ALSI	Contract of order to be edited. This must remain the same as the original order
Buy Or Sell*	1	С	A	U	B, S	This indicates whether the suspended order being edited is a Buy(B) or Sell(S). This must remain the same as the original order.
Order Value*	8	D	N	n/a	19232.00	This indicates the value of the order in Rand terms.
Quantity*	4	I	N	n/a	10	This field displays the number of contracts.
Principal*	7	Р	AN	U	ABC343	Principal for new order.
Dealer Code*	4	Р	AN	U	ABC	Dealer code for order. This must remain the same as the original.
Member Code*	6	Р	AN	U	AABB	Member code for the order. This must remain the same as the original order.
User Reference*	10	Р	AN	U	RFW3422	Reference number of the order that the user wants to edit. NOTE: This reference number must be used as the lookup for the order, This must therefore remain the same for the duration of the order.
Additional User Reference	10	Р	AN	n/a	ABCD123	Additional user reference for this order. NOTE: this reference CANNOT be used to edit the active order. This reference simply allows the user to supply a different user reference to that used for the lookup of the active order when editing.

Total Length: 71 Bytes

7.3.10 Cancel Order By User Reference Number – Message type 162

The cancel order by user reference number message allows the user to cancel an active order by sending the user reference number of this order as the index. This allows users to cancel active orders without requiring the acknowledgement from the exchange of the active order.

Name	Length	Туре	Description	Case	Example	Comment
Contract Name*	20	Р	AN	n/a	FG625 ALSI	Contract of order to be cancelled. This must remain the same as the original order
Buy Or Sell*	1	С	A	U	B, S	This indicates whether the order being canceled is a Buy(B) or Sell(S). This must remain the same as the original order.
Dealer Code*	4	Р	AN	U	ABC	Dealer code for order. This must remain the same as the original.
Member Code*	6	Р	AN	U	AABB	Member code for the order. This must remain the same as the original order.
User Reference*	10	Р	AN	U	RFW3422	Reference number of the order that the user wants to cancel.

Total Length: 41 Bytes

7.4 Report Only Messages

7.4.1 Split Deal Message – Message Type 22

The Split Deal Message allows a user to allocate a particular portion of a deal to a specified principle and/or sub account. The User Reference field allows the user to indicate what the user reference the resultant deals should have. It is important to consider the rules regarding principle / agency deals when allocating a deal. Deal legs with a Principle (P) capacity can be allocated at a different price to the original deal, however, deal legs with an Agency (A) capacity cannot.

It should be noted that the Split Deal Message is used for client or subaccount allocations. The Assign Deal Message is to be used for assigning trades to other members in the market.

Name	Length	Type	Description	Case	Example	Comment
Deal Sequence*	4		N	n/a	3633	The deal sequence number to be allocated.
Quantity*	4	I	N	n/a	5	The quantity to be allocated.
Principal*	8	Р	AN	U	ABC242	The principal to which the deal is allocated.
Dealer*	4	Р	AN	U	ABC	The dealer who has done the allocation.
Price*	8	D	N	n/a	19345.50	The price at which the allocation is done.
Sub account	6	Р	AN	U	ABC23	Sub account code to record the allocation with.

User	10	Р	AN	U	Allows for a user
Reference*					reference to be allocated
					to the allocated deals

Total Length: 44 Bytes

7.4.2 Cumulate Deal Message – Message type 24

The Cumulate Deal Message allows a user to accumulate deal legs with the same Principle, Contract, Buy Sell, Principle Agency fields. The Cumulate Deal Message allows for up to 100 deals to be accumulated.

Name	Length	Type	Description	Case	Example	Comment
Number Of Orders*	2	Ι	N	n/a	5	Number of deals to be accumulated.
Deal References To Cumulate*	(100 * 4) 100 sequence numbers of type I 4 long	-	N	n/a	2422, 2522, 2622, 2422, 5255	List of Deal Sequences to be accumulated (Maximum 100)

Total Length: 402 Bytes

7.4.3 Edit Report Only Deal – Message type 26

Please see 7.4.4 for the structure of this message. This structure is the same as the
unmatched deal structure, with the unmatched sequence being the unmatched deal
sequence already booked. The details captured in this message will be used to
modify the existing details of the specified unmatched sequence.

7.4.4 Insert Report Only Deal – Message type 28

The Insert Report Only Deal Message allows a user to capture a Report Only trade onto the market. A few important notes are to be considered with regards to the Counter party field on this message:

- If the counterparty field is a client code. The opposite leg of this transaction will automatically be booked, and matched.
- If the counterparty field is another member code, the opposite leg of this transaction will automatically be booked, and sent to the counterparty if the indicator "Single Leg" has been set to false. In this scenario the counterparty will receive a leg which is equal and opposite to that which the user captured, however, the price and rate fields of this leg will be 0. The counterparty will need to edit the unmatched leg (Message Type 26) before the match will take place. This allows the counterparty and user to agree on the price and/or rate of the transaction.

To confirm the entry of the unmatched trade before a match takes place, the Buy Sell field can be sent with a lower case b or s. This will allow the user to first accept (Message Type 40) the trade, before the match takes place.

The exchange has a limitation on the time in which 2 legs of a reported trade should match. This is usually in the region of 6 minutes.

The message layout for this message will use the same layout as that for message type 29 below.

7.4.5 Other Reported Transactions – Message type 29

Reporting Allocation Corrections

Allocation corrections allow a user to correct the principle code on a trade when the principle is a client code. This gives the user the opportunity to book a reported trade to move the trade to the correct client, or back to the member's account without incurring additional booking fees.

To report a trade which is an allocation correction the user must supply the following fields:

- a. Assign Sequence This must be filled with the Deal Sequence number of the trade to be corrected.
- b. Reason This must be filled with the reason code 'L' Allocation Correction.

This will update the original trade with a deal origin of 'G' – Allocation Error, and will capture a new trade with the deal origin of 'I' – Allocation Correction. The Principle supplied should be the client code on the trade which you wish to correct, and the Counterparty supplied should be the client to which the trade should belong to. If you wish to move the trade to the members account, the Principle supplied should be the member's account, and the Counterparty supplied should be the client code which you wish to correct. The remainder of the fields should be captured as normal when reporting a trade to the exchange.

Reporting Roll Over Trades

If the user would like to report a roll over trade, i.e. a trade which reports a leg on the current expiry, and the opposite leg on a later expiry, the report only trade message can be used for this purposes.

It is important to note the difference between the "Roll Position" and this "Roll Over Trade" functionality. In the "Roll Over Trade" functionality there is no need to specify the link to an existing position. The "Roll Over Trade" functionality works as follows:

- A report only trade is captured for the current expiry against a selected counterparty. This trade is captured as any other normal report only trade. To indicate that this is a "Roll Over Trade", the Origin field in the message should be populated with the Origin "R" – Rolling Position.
- 2. A report only trade is then captured for the later expiry against a selected counterparty. This trade is captured as any other normal report only trade, and the origin should be "8" Report Only After Roll. PLEASE NOTE, that failing to specify this origin when reporting a roll over trade will result in the Report Only leg of the trade occurring supplementary fees. It is also important to note that the Origin "Report Only After Roll" is only for input use. The resulting trade confirmation message will indicate "P" Report Only.

It is important to note that the Origin "R" – Rolling Position, will only be accepted on the current expiry.

Name	Length	Type	Description	Case	Example	Comment
Unmatched Sequence Number	4	Ι	N	n/a	12	Sequence number of the unmatched record. Not used for new entries.
Single Leg	1	В	N	n/a	1 – True 0 – False	If this field is true, the opposite leg will NOT be sent to the counterparty
Unused	7	В	n/a	n/a		
Enter Time*	4	В	N	n/a	10, 59, 56, 0	The time of entry of unmatched order
User Member*	6	Р	AN	n/a	AAAA	Member Code of logged in member
User Dealer*	4	Р	A	n/a	XXZ	Dealer Code of logged in dealer.
Clearing	6	Р	Α	n/a	ABZAC	Clearing Member code

Member						of the reporting member
Deals	6	Р	AN	n/a	AAAA	Member Code of
Member*						unmatched deal
Deals	4	Р	Α	n/a	XXZ	Dealer Code of
Dealer*						unmatched deal.
Deals	8	Р	AN	n/a	AAAA /	This field displays the
Principal*					ABC678	code of the Principal to
·						the deal.
Buy Or Sell*	1	С	Α	n/a	B, S, b, s	Buy/Sell field of the
						unmatched order. Lower
						case b and s can be
						used to mark this
						unmatched trade as
						unconfirmed. The
						Accept (40) message
						can be used to confirm
						the unmatched trade.
Unused	1	В	n/a	n/a		
Quantity*	4	I	N	n/a	10	This field displays the
						number of contracts
						involved in the trade
Contract*	20	Р	AN	n/a	R153	Contract for this leg of
		_			AUG04	the trade.
Rate*	8	D	N	n/a	12.00000	Rate at which the report
						only entry was done.
						Used for volatility for
						option contracts, or
						should be set to the
						same value as price.
						This field is mandatory when reporting option
						trades.
User	10	Р	AN	n/a	My Code	User Reference code
Reference*	. •		' '	,	, 5545	
Suffix Code	2	ı	Α	n/a	1	Suffix of entry
Portfolio	8	Р	AN	n/a		Portfolio code to record
						the unmatched deal with
Profit Centre	6	Р	AN	n/a		Profit centre code to
						record the unmatched
						deal with
Sub Account	6	Р	AN	n/a	ABC01	Sub account code for
						the deal.
Counter	8	Р	AN	n/a	SSQM	This field displays the
Party*						code of the counterparty
						to the deal
Assign	4	I	N	n/a	12	For Assigning deals, this
Sequence						is the sequence number
						of the deal to be
Origin	1	C	Λ	U	ΛΕοtο	assigned. See table in section 6.10
Origin Enter Date	2	С	A N	n/a	A,F etc. 11223	The date which the trade
Linter Date	2	'	IN	11/d	11223	was entered
Trade Date	2	 	N	n/a	11425	The date which the trade
Trade Date	_	'	1 4	II/a	11423	was traded
Trade Time	4	В	N	n/a	10, 55, 59	The time the trade was
Trado Tillo		_		1.74	,0	done
Booking Fee	1	С	Α	U	'Z' – Zero	This flag indicates the
Flag			,		Fees-	fee status on the trade.
						NOTE: Only the
						1.0.2.2.0111, 010

						exchange can set this value.
Reason	1	С	Α	U	N, R etc,	See table in section 6.11
Unused	4	В	n/a	n/a		
Deal Price*	8	D	N	n/a	124.001	The Price for this leg of the reported trade. This field is used to capture the premium when reporting an option trade, and is always mandatory.
Unused	58	В	n/a	n/a		
Price Reference	8	D	N	n/a	124.001	This field can be used as a reference field to indicate to the counterparty at what price the unmatched trade was booked against.
Unused	3	В	n/a	n/a		
Future Price*	8	D	N	n/a	23560	The future price used when capturing report only option trades. This field is mandatory when reporting option trades.
Unused	11	В	n/a	n/a		
Additional User Reference	10	Р	AN	n/a	ABCD123	Additional user reference for reported trades
Position Sequence to Roll Forward	4	I	N	n/a	14	Used for Roll forwards, contains the sequence number of position to roll forward
Roll Forward Price	8	D	N	n/a	118.2	Price at which the late leg of roll forward must be captured
Unused	16	В	n/a	n/a		
Principle Agency*	1	С	A	U	'P' or 'A'	Principle Agency indicator

Total Length: 278 Bytes

7.4.6 Unmatched Deal Delete – Message type 30

The Unmatched Deal Delete Message allows the user to delete a specified unmatched deal record.

Name	Length	Type	Description	Case	Example	Comment
Unmatched deal	4	I	N	n/a	1000015	Unmatched sequence
Sequence						number of unmatched
number*						deal to be deleted.

Total Length: 4 Bytes

7.4.7 Option Exercise – Message type 31

The Option Exercise Message allows a user to exercise a position in an option contract.

Name	Length	Type	Description	Case	Example	Comment

Closing position*	8	D	N	n/a	-25	The amount of the position to exercise.
Dealer*	4	Р	A	U	ABC	Dealer code of logged in user.
User Reference*	10	Р	AN	U	A0031311A	Reference Number which will appear in resulting order's reference number field.
Principal*	8	Р	AN	U	ABC231	Principal to which the option will be exercised.
Instrument Sequence*	4	I	N	n/a	422	Instrument ID of instrument exercised.
Date Sequence*	4	I	N	n/a	533	Contract Date ID of instrument exercised.
Strike Sequence*	4	I	N	n/a	623	Strike ID of instrument exercised.
Call Put*	1	С	A	U	С	Call or Put field of instrument exercised.
Action*	2	I	Α	n/a	0	0 – Exercise

Total Length: 45 Bytes

7.4.8 Option Abandon – Message type 33

The Option Abandon Message allows a user to abandon a position in an option contract.

Name	Length	Type	Description	Case	Example	Comment
Closing position*	8	D	N	n/a	-25	
Dealer*	4	Р	А	U	ABC	Dealer code of logged in user.
User Reference*	10	Р	AN	U	A0031311A	Reference Number which will appear in resulting order's reference number field.
Principal*	8	Р	AN	U	ABC231	Principal to which the option will be abandoned.
Instrument Sequence*	4	I	N	n/a	422	Instrument ID of instrument exercised.
Date Sequence*	4	I	N	n/a	533	Contract Date ID of instrument exercised.
Strike Sequence*	4	I	N	n/a	623	Strike ID of instrument exercised.
Call Put*	1	С	A	U	С	Call or Put field of instrument exercised.
Action*	2		Α	n/a	0	2 – Abandon

Total Length: 45 Bytes

7.4.9 Unmatched Deal Accept – Message type 40

The Unmatched Deal Accept Message allows a user to accept a specified unmatched deal record. A deal must either have a lower case Buy Sell field for it to be accepted. When an unmatched deal is accepted and matches the counterparties leg of the unmatched deal, the unmatched deal will be deleted, and the relevant deal, completed order and position updates will be received. If the unmatched has not been matched, only an update will be received.

Name	Length	Type	Description	Case	Example	Comment
Unmatched	4	I	N	n/a	1000015	Unmatched deal
deal Sequence						sequence number of
number*						unmatched deal to be
						accepted

Total Length: 4 Bytes

7.4.10 Tri-part Deal Entry - Message type 62

Please refer to 7.4.4 for the message structure.

The purpose of this message is to allocate a deal to a client of another member. The unmatched message structure filled for this operation should be filled with the following specific information:

- Assign Sequence This should be the Deal Sequence number of the deal which is to be allocated.
- Counterparty This field should be filled with the client code of the other member to which the deal specified in the Assign Sequence is to be allocated to.

The unmatched message structure should therefore be filled with the information of the selected deal, specified by the deal sequence. The price and rate field allow the user to allocate the deal at a defined price and/or rate. The message also allows for the user to specify a new reference number for the resultant trade legs.

The deal specified in the Assign Sequence will be updated with an Origin of Tripartite Send. Once the counterparty's member accepts the trade, new trade legs will be booked with Origin Tripartite Send.

7.4.11 Assign Deal – Message type 64

Please refer to 7.4.4 for the message structure.

The Assign Sequence of this structure must be filled with the Deal Sequence of the deal which the user wants to assign.

The purpose of this message is to assign a deal leg to another member. The unmatched message structure filled for this operation should be filled with the following specific information:

- Assign Sequence This should be the Deal Sequence number of the deal which is to be assigned.
- Counterparty This should be filled with the Member Code of the counterparty to which the deal will be assigned to.

The unmatched message structure should therefore be filled with the information of the selected deal, specified by the deal sequence. The price and rate field allow the user to assign the deal at a defined price and/or rate.

The deal specified in the Assign Sequence will be updated with an Origin of Assign Send. Once the counterparty accepts the trade, new trade legs will be booked with Origin Assign Send. The message also allows for the user to specify a new reference number for the resultant trade legs.

7.4.12 Position Roll Forward – Message type 115

Please refer to 7.4.4 for the message structure.

The Position Sequence to Roll Forward of this structure must be filled with the Position Sequence of the position the user wants to roll forward. The Deal Price field of this structure must be filled with the price the user wants to close the current position at, and the Roll

Forward Price field of this structure must be filled with the price the user wants to open the next position on. The Contract field of this structure must be filled with the Contract the user wants to open the next position on, (or Roll the position to).

The unmatched message should be filled with the following specific information other than that specified above:

- Quantity The amount of the current position which should be rolled to the later expiry.
- Buy or Sell The action to be performed on the current expiry. To roll a negative (short) current position. The buy or sell field should be filled with a B (Buy). This will indicate your intention to buy some of your short position and sell into the later expiry.
- Counterparty This should be a member or client in the market which has indicated the intention to be the counterparty to this transaction.

The trades captured to close the current position on the existing expiry will be marked with the Origin "Rolling forward position". The trades captured to open the position on the later expiry will be market with the Origin "Report Only".

7.5 Entity Administration Messages

7.5.1 Change Member Message Subscription – Message Type 7

Please see Section 4.12 for details on the rules for using this message type.

The Change Member Message Subscription allows the user to control access to the system for a particular dealer. Only dealers with Master Dealer privileges will be able to set the subscription of other dealers in the member firm.

Name	Length	Type	Description	Case	Example	Comment
Message	4	I	N	n/a	0	Not used for input
Subscription						purposes.
Sequence						
Member Code*	6	Р	AN	U	AAAA	Member code of
						logged in user.
Dealer Code*	4	Р	AN	U	ABC	Dealer code of logged
						in user.
Message	4	1	N	n/a	56	The message number
Number*						sent by user
Is Subscribing*	1	В	N	n/a	1 – True	Indicates if this user is
					0 – False	able or unable to send
						this message type.
Is Allowed to	1	В	N	n/a	1 – True	Indicates if this user is
Change*					0 – False	able or unable to
						change the
						subscribing field.
Effective Group*	1	В	N	n/a	1 – True	
					0 – False	

Total Length: 21 Bytes

7.5.2 Change Member Limits – Message type 6

Please see Section 4.12 for details on the rules for using this message type.

The Change Member Limits Message allows users to edit the limits used for trading. Only dealers with Master Dealer privileges will be able to set the subscription of other dealers in the member firm.

PLEASE NOTE: If a blanket limit for a particular instrument type is submitted, any previous instrument specific limits will be removed from the exchange, and replaced with an entry for the instrument type. When this occurs the user is required to re-concile their limits with the exchange. To do this, please submit a File Download Request (Message Type 36) for type 24 (Dealer Risk Value Limits)

Name	Lengt h	Туре	Description	Case	Exampl e	Comment
Sequence number of Risk value limits	4	I	N	n/a	12	Sequence number of Risk value limits
Member Code*	6	Р	AN	U	AAAA	Member code of logged in user.
Dealer Code*	4	Р	A	U	ABC	Dealer code of logged in user.
Instrument Type Code*	10	Р	A	n/a	"AGRIF"	The instrument type to which this limit applies.
Instrument Short Name	5	P	A	n/a	"WMAZ"	The instrument name to which this limit applies This can be used to specify an specific limit on a particular instrument
Limits On- Screen*	8	D	N	n/a	32.00	Limit for on screen transactions
Limits Options*	8	D	N	n/a	15.00	Limit for option transactions both on screen and off screen.
Limits Report Only*	8	D	N	n/a	74.00	Limit for Report Only transactions

Total Length: 53 Bytes

7.5.3 Create Client Message – Message type 102

The Create Client Message allows a user to create client accounts or client sub accounts. To create a client sub account, the Master Client's sequence number is filled into the Master Client Sequence field of this structure. This message can also be used to update the details of an existing client. To update a client, the Client Sequence Number is filled in with the particular client, and the Is An Update field set to true (1).

Name	Length	Туре	Description	Case	Example	Comment
Client Sequence	4	I	N	n/a	2422	For Updates the sequence number of the client is required
Master Client Sequence	4	1	N	n/a	6223	If this client is a sub account for another client, that client's sequence number is

						required.
Member	4	1	N	n/a	267	The sequence
Sequence*	4	l I	IN	II/a	207	number of the
Sequence						member.
Member	6	Р	AN	U	ABMN	The member
Code*	0		AN	0	ADIVIN	code of the
Code						member to
						which this client
						is registered
Foreign	1	В	N	n/a	1 – True	Indicates if this
Client*	'			11/4	0 - False	is a foreign
Olicit					0 Taise	client or not.
Client Code	7	Р	AN	U	ABC123	Client code for
Olicini Oddc	'	1	7.14	"	ADO 120	updates to
						client details.
						Not used for
						new client.
Unused	8	В	n/a	n/a		TION CHOILE
ID Number*	15	P	AN	n/a	5504122775089	The ID Number
12 110.11001	.0		7 " "	""	0001122110000	of the client, if
						this client is an
						individual.
Passport	15	Р	AN	n/a	1441267	Passport
Number						Number for
						foreign client
VAT	51	Р	AN	n/a	23-555531-232	VAT
Registration						Registration
Number						number for
						non-individuals,
						example
						companies.
Client Name*	51	Р	AN	n/a	Joe Soap	Name of client.
Client Second	53	Р	AN	n/a	Private	Second name
Name					Investment	of client.
		<u> </u>		,	Services	
Postal	11	Р	AN	n/a	2411	Postal Code of
Address						the address
Postal Code*						supplied for
Dharainal	4.4	_	ANI	/	4400	postal address
Physical	11	Р	AN	n/a	4162	Postal Code of
Address Postal Code*						the address
Postal Code						supplied for
						physical address
Telephone	25	Р	AN	n/a	(011)222-3341	Telephone
Number*	23		AN	11/a	(011)222-3341	number at
Number						which the client
						can be
						contacted
Alternate	25	Р	AN	n/a	(011)335-6331	An alternate
Telephone				,,,	(3.1.)300 0001	telephone
Number						number at
						which the client
						can be
						contacted.
Fax Number	25	Р	AN	n/a	(011)452-2221	Fax number at
					,	which the client
						can be
						contacted.

Address* Physical 51 P AN n/a Gwen Lane Second line of physical address Physical 2 Physical 21 P AN n/a Sandton Suburb of physical address Physical 31 P AN n/a Johannesburg City of physical address Physical 31 P AN n/a Johannesburg First line of Address* Postal 51 P AN n/a 4 Exchange Square postal address	Dhygiaal	E 1	Р	ANI	n/o	4 Evolungo	First line of
Physical Address Line 2 Physical 21 P AN n/a Gwen Lane Second line of physical address Suburb 1 Physical 21 P AN n/a Sandton Suburb of physical address Suburb 1 Physical 31 P AN n/a Johannesburg City of physical address Postal Address City* Postal 51 P AN n/a Johannesburg First line of Square postal address Postal Address Line 2 Postal 51 P AN n/a Gwen Lane Second line of postal address Suburb 1 Postal 21 P AN n/a Gwen Lane Second line of postal address Suburb 1 Postal 31 P AN n/a Sandton Suburb of postal address Suburb 1 Postal 31 P AN n/a Johannesburg City of postal address Suburb 1 Postal 31 P AN n/a Johannesburg City of postal address Suburb 1 Postal Address Suburb 1 Postal 31 P AN n/a Johannesburg City of postal address City* Email Address* Email 51 P AN n/a Joe Soap @jse.com Email address at which client can be contacted Compliance Officer Name 1 Discretionary Managed 1 B N n/a 1 - True Indicates if this client is discretionarily managed or not. Date Of Birth* 3*4 I N n/a 2006,8,24 Date of birth in format: YYYY, MM, DD Client's Bank Account Number 1 Number Account 13 P AN n/a 241122 Bank account Number for client Swift Code 13 P AN n/a 34223-443 Registration Number Swift Code 13 P AN n/a 34223-443 Registration number for non-individuals e.g. CCs Income TAX Number 1	Physical	51		AN	n/a	4 Exchange	First line of
Physical Address Line 2	Address					Square	
Address Line 2 Physical 21 P AN n/a Sandton Suburb of physical address Suburb Suburb Suburb	D		_		,	0 1	
2		51	P	AN	n/a	Gwen Lane	
Physical Address Suburb 21 P AN n/a Sandton Suburb of physical address Physical Address City* 31 P AN n/a Johannesburg Johannesburg City of physical address Postal Address* 51 P AN n/a 4 Exchange Square Postal Income TAX Postal Second line of postal address Postal Address Suburb 21 P AN n/a Sandton Suburb of postal address Postal Address City* 21 P AN n/a Johannesburg City of postal address Postal Address City* 51 P AN n/a Johannesburg City of postal address Email Address City* 51 P AN n/a Johannesburg City of postal address Email Address City* 51 P AN n/a Johannesburg City of postal address Email Address City* 51 P AN n/a Johannesburg City of postal address Email Address* 51 P AN n/a </td <td></td> <td></td> <td></td> <td></td> <td></td> <td></td> <td></td>							
Address Suburb Physical Address City* Postal Address City* Postal First line of Square Postal Address Cite Postal Address Cite Postal Address Cite Postal Address Cite Postal Address Postal Address Cite Postal Address Address Address Postal Address Address Postal Address Address Address Address City of postal Address Address Address City of postal Address Address Address Address Address City of postal Address Address Address Address City of postal Address Address Address Address Address Address City of postal Address Ad			_	1	,		
Suburb	•	21	P	AN	n/a	Sandton	
Physical Address City* Postal Postal State Postal Address City* Postal Address City* Postal Address Line Second line of Address Line Postal Address Line Second line of Address Line Postal Address Line Second line of Address Line Postal Address Suburb Postal Address Suburb Postal Address Suburb Postal Address City* Postal Address City							
Address City* Postal 51 P AN n/a 4 Exchange First line of Square postal address Postal 51 P AN n/a Gwen Lane Second line of postal address Postal 51 P AN n/a Gwen Lane Second line of postal address 2 Postal 21 P AN n/a Sandton Suburb of postal address Suburb Postal 31 P AN n/a Joesoap@jse.com Email Address* Email 51 P AN n/a joesoap@jse.com Email address at which client can be contacted Compliance Officer Name Suburb S							
Postal Address* 51 P AN n/a 4 Exchange Square First line of postal address postal address Postal Address Line 2 51 P AN n/a Gwen Lane Second line of postal address Postal Address Suburb 21 P AN n/a Sandton Suburb of postal address Postal Address Suburb 31 P AN n/a Johannesburg City of postal address address Email Address City* 51 P AN n/a joesoap@jse.com Email address at which client can be contacted Compliance Officer Name 51 P AN n/a Joe Soap Name of the compliance officer for the member firm. Discretionary Managed 1 B N n/a 1 - True Indicates if this client is client is discretionarily managed or not. Date Of Birth* 3*4 I N n/a 241122 Bank account number for client Number 19 P AN n/a 241122 Bank account number for foreign clients Swift Code 13 P		31	P	AN	n/a	Johannesburg	City of physical
Address* Square postal address Postal Square postal address Second line of postal address Square Postal Second line of postal address Square Postal Second line of postal address Square Postal Post	Address City*						
Postal Address Line 2 2 Postal AN n/a Gwen Lane Second line of postal address postal address 2 Postal 21 P AN n/a Sandton Suburb of postal address Postal 31 P AN n/a Johannesburg City of postal address Email Address City* 51 P AN n/a joesoap@jse.com Email address at which client can be contacted Compliance Officer Name 51 P AN n/a Joe Soap Name of the compliance officer for the member firm. Discretionary Managed 1 B N n/a 1 – True officer for the member firm. Indicates if this client is discretionarily managed or not. Date Of Birth* 3*4 I N n/a 2006,8,24 Date of birth in format: YYYY, MM, DD Client's Bank Account Number 19 P AN n/a 241122 Bank account number for client Multiplication Factor 4 I N n/a 100 Multiplication factor for foreign clients Swift Code 13 P AN n/a 34223-443 Regi	Postal	51	P	AN	n/a	4 Exchange	First line of
Address Line 2 Postal 21 P AN n/a Sandton Suburb of postal address Suburb Postal 31 P AN n/a Johannesburg Address City* Email 51 P AN n/a joesoap@jse.com Email address at which client can be contacted Compliance Officer Name Compliance Officer Name Discretionary Managed Date Of Birth* 3*4 I N n/a 2006,8,24 Date of birth in format: YYYY, MM, DD Client's Bank Account Number Multiplication Factor Swift Code 13 P AN n/a 34223-443 Registration number for non-individuals e.g. CCs Income TAX Number Income TAX Number AN n/a Sandton Suburb of postal address address postal address post	Address*						postal address
Postal 21 P AN n/a Sandton Suburb of postal address Suburb Postal 31 P AN n/a Johannesburg City of postal address Email Address * Email Address * Compliance Officer Name Compliance Officer Name Discretionary Managed Date Of Birth* 3*4 I N n/a 2006,8,24 Date of birth in format: YYYY, MM, DD Client's Bank Account Number Multiplication Factor Swift Code 13 P AN n/a 2411-23 Swift code use by client. BIC Code Registration Number Indicates in this client is discretionarily managed or not. Number N n/a 2411-23 Swift code use by client. BIC Code Registration Number Indicates in this client is discretionarily managed or not. Number N n/a 2411-23 Swift code use by client. BIC Code Registration Number Indicates in this client in format: YYYY, MM, DD AN n/a 2411-23 Swift code use by client. BIC Code Registration Number Indicates in this client in format: YYYY, MM, DD AN n/a 34223-443 Registration number for non-individuals e.g. CCs Income TAX Number	Postal	51	Р	AN	n/a	Gwen Lane	Second line of
Postal Address Suburb	Address Line						postal address
Postal Address Suburb Postal Address Suburb Postal Address Suburb Postal Address City* Postal Address City* Email Address* S1	2						•
Address Suburb Postal Address City* Postal Address City* Email 51 P AN n/a joesoap@jse.com Email address at which client can be contacted Compliance Officer Name Compliance Officer Name Discretionary Managed Date Of Birth* Date Of Birth* Client's Bank Account Number Multiplication Factor Swift Code Registration Number AN n/a DAN n/a Joesoap Spse.com Email address at which client can be contacted Name of the compliance officer for the member firm. Name of the compliance officer for the member firm. Name of the compliance officer for the member firm. Name of the compliance officer for the member firm. Name of the compliance officer for the member firm. Name of the compliance officer for the member firm. Name of the compliance officer for the member firm. Name of the compliance officer for the member firm. Name of the compliance officer for the member firm. Name of the compliance officer for the member firm. Name of the compliance officer for the member firm. Name of the compliance officer for the member firm. Name of the compliance officer for the member firm. Name of the compliance officer for the member firm. Name of the compliance officer for the member for non-individuals e.g. CCs Name of the compliance of its deficient satisfication for non-individuals e.g. CCs Name of the compliance of its deficient satisfication for non-individuals e.g. CCs Name of the compliance of its deficient satisfication for non-individuals e.g. CCs Name of the compliance of its deficient satisfication for non-individuals e.g. CCs Name of the compliance of its deficient satisfication for non-individuals e.g. CCs Name of the compliance of its deficient satisfication for non-individuals e.g. CCs Name of the compliance of its deficient satisfication for non-individuals e.g. CCs Name of the compliance of its deficient satisfication for non-individuals e.g. CCs		21	Р	AN	n/a	Sandton	Suburb of
Suburb Postal 31					""		
Postal Address City* Standards Address City* Standards S							F
Address City* Email Address* 51 P AN		31	Р	AN	n/a	Johanneshurg	City of postal
Email Address* 51 P AN n/a joesoap@jse.com Email address at which client can be contacted Compliance Officer Name 51 P AN n/a Joe Soap Name of the compliance officer for the member firm. Discretionary Managed 1 B N n/a 1 – True officer for the member firm. Date Of Birth* 3*4 I N n/a 2006,8,24 Date of birth in format: YYYY, MM, DD Client's Bank Account Number 19 P AN n/a 241122 Bank account number for client Multiplication Factor 4 I N n/a 100 Multiplication factor for foreign clients Swift Code 13 P AN n/a 2411-23 Swift code use by client. BIC Code Registration Number 21 P AN n/a 34223-443 Registration non-individuals e.g. CCs Income TAX Number 21 P AN n/a 42551-533 Income tax number of		01	'	7.11	""	Johannesburg	
Address* Address*		51	P	ΔΝ	n/a	inesnan@ise.com	
Compliance Officer Name Signature Signature Signature		31	-	AIN	11/a	Juesuap@jse.com	
Compliance Officer Name State of State	Address						
Compliance Officer Name 51 P AN n/a Joe Soap Name of the compliance officer for the member firm. Discretionary Managed 1 B N n/a 1 – True Indicates if this client is discretionarily managed or not. Date Of Birth* 3*4 I N n/a 2006,8,24 Date of birth in format: YYYY, MM, DD Client's Bank Account Number 19 P AN n/a 241122 Bank account number for client Multiplication Factor 4 I N n/a 100 Multiplication factor for foreign clients Swift Code 13 P AN n/a 2411-23 Swift code use by client. BIC Code Registration Number 21 P AN n/a 34223-443 Registration number for non-individuals e.g. CCs Income TAX Number 21 P AN n/a 42551-533 Income tax number of							
Officer Name Discretionary Managed Discretionary Managed Date Of Birth* Date Of Birth* Discretionary Managed Date Of Birth* Date Of Bir	0	E4	_	A N I	- 1-	10	
Discretionary Managed Discretionary Managed Discretionary Managed Date Of Birth* Date Of Birth in format: YYYY, MM, DD Client's Bank Account number for client Number Multiplication Factor Date Of Birth* Date Of Birth* Date Of Birth in format: YYYY, MM, DD Client's Bank Account number for client Number Date Of Birth* Date Of Birth* Date Of Birth in format: YYYY, MM, DD Date Of Birth in folion in folion: YYYY, MM, DD Date Of Birth in folion: Note of Birth in format: YYYY, MM, DD Date Of Birth in folion: Note of Birth in format: YYYY, MM, DD Date Of Birth in folion: Note of Birth		51	P	AN	n/a	Joe Soap	
Discretionary Managed Discretionary Managed Discretionary Managed Discretionary Managed Discretionary Managed Discretionarily Managed Discretionarily Managed or Not.	Officer Name						
Discretionary Managed Discretionary Managed Discr							
Managed Date Of Birth* The proof of Birth and the proof of the proof			_				
Date Of Birth* 3*4 I N n/a 2006,8,24 Date of birth in format: YYYY, MM, DD Client's Bank Account Number Multiplication Factor Swift Code 13 P AN n/a 2411-23 Swift code use by client. BIC Code Registration Number		1	В	N	n/a		
Date Of Birth* 3*4 I N n/a 2006,8,24 Date of birth in format: YYYY, MM, DD Client's Bank Account Number Multiplication Factor Swift Code 13 P AN n/a 2411-23 Swift code use by client. BIC Code Registration Number Registration Number Registration Number Number Registration Number	Managed					0 – False	
Date Of Birth* 3*4 I N n/a 2006,8,24 Date of birth in format: YYYY, MM, DD Client's Bank Account Number Multiplication Factor Swift Code 13 P AN n/a 2411-23 Swift code use by client. BIC Code Registration Number Registration Number Registration Number I N n/a 2411-23 Swift code use by client. BIC Code Registration Number Number Number Number Number Number Number Number							
Date Of Birth* 3*4 I N n/a 2006,8,24 Date of birth in format: YYYY, MM, DD Client's Bank Account Number I N n/a 241122 Bank account number for client Multiplication Factor I N n/a 100 Multiplication factor for foreign clients Swift Code 13 P AN n/a 2411-23 Swift code use by client. BIC Code Registration Number I P AN n/a 34223-443 Registration number for non-individuals e.g. CCs Income TAX Number I P AN n/a 42551-533 Income tax number of							<u> </u>
Client's Bank Account Account Number							
Client's Bank Account Number Multiplication Factor Swift Code Registration Number P AN	Date Of Birth*	3*4	I	N	n/a	2006,8,24	
Client's Bank Account Number Multiplication Factor Swift Code Registration Number P AN							format: YYYY,
Account Number Multiplication Factor Swift Code Registration Number P AN n/a 34223-443 Registration Number							MM, DD
NumberClientMultiplication Factor4INn/a100Multiplication factor for foreign clientsSwift Code13PANn/a2411-23Swift code use by client. BIC CodeRegistration Number21PANn/a34223-443Registration number for non-individuals e.g. CCsIncome TAX Number21PANn/a42551-533Income tax number of	Client's Bank	19	Р	AN	n/a	241122	Bank account
Multiplication Factor4INn/a100Multiplication factor for foreign clientsSwift Code13PANn/a2411-23Swift code use by client. BIC CodeRegistration Number21PANn/a34223-443Registration number for non-individuals e.g. CCsIncome TAX Number21PANn/a42551-533Income tax number of	Account						number for
Factor Swift Code 13 P AN n/a 2411-23 Swift code use by client. BIC Code Registration Number P AN n/a 34223-443 Registration number for non-individuals e.g. CCs Income TAX Number	Number						client
Factor Swift Code 13 P AN n/a 2411-23 Swift code use by client. BIC Code Registration Number P AN n/a 34223-443 Registration number for non-individuals e.g. CCs Income TAX Number	Multiplication	4	1	N	n/a	100	Multiplication
Swift Code 13 P AN n/a 2411-23 Swift code use by client. BIC Code Registration Number P AN n/a 34223-443 Registration number for non-individuals e.g. CCs Income TAX Number P AN n/a 42551-533 Income tax number of							
Swift Code 13 P AN n/a 2411-23 Swift code use by client. BIC Code Registration Number 21 P AN n/a 34223-443 Registration number for non-individuals e.g. CCs Income TAX Number 21 P AN n/a 42551-533 Income tax number of							foreign clients
Registration Number P AN n/a 34223-443 Registration number for non-individuals e.g. CCs Income TAX Number Ny Client. BIC Code Registration number for non-individuals e.g. CCs Income TAX Number Ny Namber N/a 42551-533 Income tax number of	Swift Code	13	Р	AN	n/a	2411-23	
Registration Number 21 P AN n/a 34223-443 Registration number for non-individuals e.g. CCs Income TAX Number No N/a 42551-533 Income tax number of				' '	, 🕰		
Registration Number 21 P AN n/a 34223-443 Registration number for non-individuals e.g. CCs Income TAX Number P AN n/a 42551-533 Income tax number of							
Number Number	Registration	21	Р	AN	n/a	34223-443	
Income TAX 21 P AN n/a 42551-533 Income tax number of		- '		7114	11/4	3-1220 TT0	
Income TAX 21 P AN n/a 42551-533 Income tax number of	Tallibol						
Income TAX Number21PANn/a42551-533Income tax number of							
Number number of	Incomo TAV	21	P	ANI	n/o	12551 522	
		21		AIN	II/a	42001-000	
	Nullibel						
le en lledete* 4 D NI/- 4 True lle et	المادة المادة	4	-	NI	- /-	4 Tuc-	
	is an Update*	1	B	IN	n/a		Indicates if this
0 – False record is an						0 – False	
						_	update, or not.
		1	В	N	n/a		Indicates if this
Individual* 0 - False client is an	Individual*					0 – False	
individual or							individual or
	Individual*					0 – False	

						not.
Electronic Account Number	30	P	AN	n/a	4224666	Electronic account number used on delivery notice system for agricultural deliveries.
Is Electronic	1	В	N	n/a	1 – True 0 – False	Indicates if this client can receive electronic delivery notices or not.
Proof of Residence Supplied*	1	В	N	n/a	1 – True 0 – False	Indicates if proof of residence has been supplied by client, or not.
Proof of Registration Supplied*	1	В	N	n/a	1 – True 0 – False	Indicates if proof of registration has been supplied by client.
Unused	24	В	n/a	n/a		
Is Staff Account*	1	В	N	n/a	1 – True 0 – False	Indicates true or false if this client is a staff account
Clearing Member Can Change Margin Multiplier	1	В	N	n/a	1 – True 0 – False	Indicates if clearing member can change margin multiplier

Total Length: 878 Bytes

7.5.4 Client Verification message – Message type 124

The Client Verification message is reserved for Master Dealers, and allows users to verify the details loaded. Upon verification, the client account can be used for trading. This message can also be used to un-verify a client account by setting the Client Status field to false (0).

Name	Length	Type	Description	Case	Example	Comment
Client	4	I	AN	n/a	5533	Sequence number of the
Sequence No*						client record in the exchange data set
Client	8	Р	Α	U	ABC123	Client Code
Principal*	,			_		
Client	1	В	N	n/a	1 – True	Change client status from
Status*					0 – False	TRUE to FALSE or vice
						versa
Member	6	Р	Α	n/a	AAAA	Indicates the member
Code*						code to which the client
						belongs to.

Total Length: 19 Bytes

7.6 Physical Delivery/Silo Certificate messages (Agricultural Market only)

7.6.1 Add Silo Certificate – Message type 129

The Add Silo Certificate Message allows users to load new Silo Certificates.

Name	Length	Туре	Description	Case	Example	Comment
Sequence of Silo Certificate	4	I	N	n/a	0	When adding a new silo certificate this should be zero
Certificate number*	4	I	N	n/a	12348	Silo Certificate number
Silo Owner Sequence*	4	I	N	n/a	123457	Silo Certificate owner sequence
Silo Location Sequence*	4	I	N	n/a	54546	Silo Certificate location sequence
Unused	4	В	n/a	n/a		
Instrument Sequence*	4	I	N	n/a	4564	Instrument table sequence of this certificate
Grade Sequence*	4	I	N	n/a	544546	Grade sequence number
Origin Sequence*	4	I	N	n/a	1346	Sequence of Origin
Member Sequence*	4	I	N	n/a	64	Sequence number of certificate member from member data
Unused	4	В	n/a	n/a		
Status*	1	С	N	U	N – Not Verified	Status of certificate. Should be marked U on initial entry.
Quantity*	4	I	N	n/a	45	Quantity on certificate
Storages Paid Date*	3*4	I	N	n/a	2006, 7, 23	The Date up until which storage has been paid.
Electronic paper*	1	В	N	n/a	1-True 0-False	Is the certificate paper based
Issued Date*	3*4	I	N	n/a	2006, 5,18	Date on which the certificate was issued.
Original Depositor	50	Р	AN	n/a		Name or original depositor

Total Length: 120 Bytes

7.6.2 Edit Silo Certificate – Message type 131

Please see 7.6.1 for the message structure.

7.6.3 Add new Physical Delivery – Message type 128

Name	Length	Туре	Description	Case	Example	Comment
Sequence of Physical Delivery	4	Ι	N	n/a	5353	Not used for new physical delivery
Member Sequence*	4	I	N	n/a	434	Sequence Number of the member to which the position belongs
Client Sequence	4	I	N	n/a	1242	Sequence number of the client for which

						the position belongs, 0 if no client account
Contract Date Sequence*	4	I	N	n/a	53	Sequence number of the contract date of the position
Silo Certificate Sequences*	100 * 4	I	N	n/a	12, 13, 14	Array of up to 100 silo certificates which are attached to this delivery notice
Delivery Date*	3*4	I	N	n/a	2007, 6 , 23	Date of the delivery.
Notice Date*	3*4	1	N	n/a	2007, 6, 24	Notice date given for the delivery.
Nominal*	4	I	N	n/a	1000	Total amount of the underlying commodity delivered
Quantity*	4	I	N	n/a	10	Quantity from position which is being delivered
Delivery Notice Reference Number*	20	Р	AN	U	UPDS232S	Delivery notice reference number for this delivery notice.

Total Length: 468 Bytes

7.6.4 Allocation of Delivery – Message type 137

This message needs to be used after adding a new delivery notice (Message Type 128). The purpose of this message is to identify what the make up of the delivery notice entails regarding the positions that make up the position delivered. This allows the user to define if the position delivered is made up of underlying sub account positions, or branch member positions. Multiple messages can be sent for a single delivery notice using the Delivery Notice Sequence Number.

Name	Length	Туре	Description	Case	Example	Comment
Delivery Notice Sequence Number*	4	Ι	N	n/a	5353	The Delivery Notice Sequence Number of the delivery notice.
Member Sequence*	4	1	Z	n/a	434	The Member Sequence of the member which holds the position. This can be set to the Branch Member Sequence number if the position is on the branch member account.
Client Sequence	4	I	N	n/a	1242	The Client Sequence of the client which holds the position, This can be set to 0, if not applicable.
Position Quantity*	4	I	N	n/a	53	The quantity of the position allocated to this principle on the delivery notice.
Sub Account	6	Р	AN	U	12, 13, 14	The sub account which holds the position. This can be set to empty, if

not applicable.

Total Length: 22 Bytes

7.6.5 Delete Silo Certificate – Message type 136

Please see 7.6.1 for the layout of this message. The certificate number field must be that of the certificate you want to delete.

7.6.6 Verify Silo Certificate – Message type 129

Please see 7.6.1 for the layout of this message. Note that the same message is sent for the verification of a silo certificate, as that for a new silo certificate. To verify a silo certificate, the details of the certificate which you would like to verify must be sent in this message with a status field of 'V'. This will indicate your intention to verify the details of the certificate.

7.6.7 Mark Delivery as EFP – Message type 143

This message will allow users to mark a delivery as EFP (Exchange For Physical).

Name	Length	Туре	Description	Case	Example	Comment
Delivery Notice Sequence Number*	4	Ι	N	n/a	123	The sequence number of the delivery to mark as EFP
Client Code or Name*	30	Р	AN	n/a	Agricultural Products	The client code or name of the entity delivering.
Member Code	5	Р	A	U	AAAA	Member code which is delivering
Telephone Number	20	Р	AN	n/a	011 111 2222	Telephone number of a contact person

Total Length: 59 Bytes

7.7 Request data retrieval

7.7.1 Request data retrieval – Message type 36

The Request Data Retrieval Message allows users to request data from the system. The Data Type field indicates what type of data should be returned. It is important to note that 256 must be added to the specific Data Type in order for the data to be returned. To download a specific record within a data set, the Specific Record field is filled with the sequence number of the record required. The Download Date field allows the user to request data for a specified date. This date can only be set to today or the previous business day. If no data is available for the request, and empty data set will be returned.

Name	Length	Type	Description	Case	Example	Comment
Data Type*	2	I	N	n/a	5+256 (261, orders)	261 is equivalent to an Orders data download
Last Piece of Chunk	1	В	N	n/a	1	Not used for request
Re-request	1	В	N	n/a	True or false	Indicates if this is a re- request for data
Action	4	I	N	n/a		Not used for request
Specific Record	4	I	N	n/a	4664	Allows to download a specific record sequence number and

						onwards
Download Date*	2	I	N	n/a	12743	Dos Date of days records which must be downloaded

Total Length: 14 Bytes

The following table contains possible data types: Table 4.1

Name	Data Type number	Historical Data retrieval
Market Display Data	1	No
Instruments data	2	No
Contract Dates	3	No
Strike Data	4	No
Active Orders Data	5	Yes
Completed Orders	7	Yes
Deal Data	8	Yes
Positions data	9	Yes
Unmatched deal data	10	Yes
Client data	12	No
Dealer data	14	No
Member data	15	No
MTM data	16	Yes
Holiday	18	No
Skew	19	Yes
Dealer Risk Value Limits	24	No
Daily Rates	25	Yes
Equity Instruments available	29	No
ATS Message Types	38	No
Tripartite data	61	No
Custom Future data	63	No
Trace Deal data	64	Yes
Clearing Member data	65	No
Client Detail	66	No
	67	No
Message Subscription data		Yes
Delivery Notices Silo Certificates	68	
	69	Yes
Daily Account Summary	70	Yes
Silo location	71	No
Silo Owner	72	No
Physical grades	73	No
Certificate Physical Origins	75	No
Group definitions	78	No
Fee data	79	No
Fee Scale data	80	No
Fee Calculation data	81	No
Transfer Client	82	No
Transfer Client member data	83	No
Transfer member	84	No
Transfer member Clearing member	85	No
Allocation Notices Report	86	Yes
Delivery Notices Report	87	Yes
Exchange Announcements	89	Yes
Delivery No Physical (Exchange for	90	Yes
physical)		
Delivery Allocations	91	Yes
Early Valuations	100	No
Dividend Payments	101	No
Client Margin Multiplier	102	No
First Trade of the day	103	Yes
Silo Auction Certificates	104	No
Silo Auction Bids	105	No
Options Concentration Risk	107	Yes
Option Strategy Reference Data	108	No
Option Strategy Orders	109	No

7.8 Request Daily Trend - Message type 61

The Request Daily Trend message allows a user to request the on screen trade history for a contract for the current trading session.

Name	Length	Туре	Description	Case	Example	Comment
Instrument Sequence*	4	I	N	n/a	2523	Instrument Sequence of instrument for history request.
Dates Sequence*	4	I	N	n/a	3362	Dates sequence for expiry of instrument for history request.
Strike Sequence*	4	I	N	n/a	2717	Strike Sequence for strike of instrument for history request.

Total Length: 12 Bytes

7.9 Heart Beats - Message type 84

This message contains only a header with message type 84. This message must be sent to the system to inform the system of the users open connection. This will allow the system to verify that the user is still connected, and has not lost connection to the system.

7.10 Client Margin Multiplication Factor – insert/edit/delete – Message type 150

This message contains the information to set, edit or delete the Client Margin Multiplication factor per instrument.

When a client has an additional multiplication factor set on an instrument, the margining process will add in the extra margin for the client, based on the multiplication factor for the instrument. By default all multiplication factors are set to 100 for all clients across all instruments. This functionality is used to override the defaults set.

This message is used by both Clearing Member systems and Member systems. Member users cannot make the Multiplication Factor higher than what the Clearing Member specified. Clearing Member can set the value higher or lower than that of the member.

For Setting the Member Margin Multiplier (Only Clearing Member users)

- The Client Sequence must be zero.
- All clients belonging to this member will have a Multiplier set to the value specified

For Setting the Client Margin Multiplier (Member and Clearing Member systems)

- The Member code must be set to the member of the client
- The Client code must be set to the client sequence that must be changed.

Process flow for Edit/Insert and Delete:

- If there is no multiplication factor set for the member-client-instrument combination then the record will effectively be a INSERT
- If the member-client-instrument combination does exist an EDIT will occur.
- If the multiplication factor is set to 100 a DELETE will occur on the member-client-instrument combination.

If the message is accepted a 123 message will be sent with the updated details.

Name	Length	Туре	Description	Case	Example	Comment
Member	4	I	N	n/a	267	The sequence number
Sequence*						of the member
Client	4	I	N	n/a	1242	The Client Sequence of
Sequence						the client which the
						additional Margin is set.
Instrument	4	1	N	n/a	2523	Instrument Sequence of
Sequence*						instrument for which the
						Additional Margin is set.
Multiplication	8	D	N	n/a	150.00	Multiplication Factor to
Factor						use for the client.

Total Length: 20 Bytes

7.11 Silo Auctions

Users can bid on Silo Certificates which have been delivered to the exchange. Users can receive data for silo certificates on auction, and place bids for these contracts.

7.11.1 Subscribing to contract - Message 151

In order to receive auction broadcasts for contracts on auction a user must subscribe to the contract they wish to receive updates on:

Name	Length	Туре	Description	Case	Example	Comment
Subscribe	1	В	N	n/a	0 – Unsubscribe 1 - Subscribe	Indicates if the user wishes to subscribe
Number of contracts	4	Ι	N	n/a	1242	The number of contracts the user wants to subscribe to.
Silo Auction Contract Sequences	40*4		N	n/a	10, 11, 12	List of Auction contract sequences
Member Code	6	Р	AN	U	AAAA	Member code of the user
Dealer Code	4	Р	AN	U	AAA	Dealer code of the user

Total Length: 175 Bytes

7.11.2 Entering a bid during auction – Message 130

See structure for Silo Certificate Auction Bid (data type 105) on page 111 for the details of this message

7.11.3 Deleting a bid during auction – Message 132

See structure for Silo Certificate Auction Bid (data type 105) on page 111 for the details of this message.

7.11.4 Retrieving Depth on Silo Certificate Auction Contract – Message 152

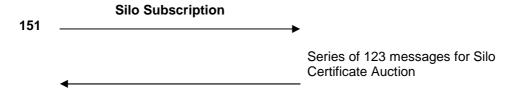
Name	Length	Туре	Description	Case	Example	Comment
Silo Certificate	4		N	n/a	122	Sequence number

Auction Contract Sequence Number						of the auction contract.
Silo Location Sequence Number	4	I	N	n/a	1242	The sequence number of the silo location for this contract.

7.11.5 Overview of process flow

User Exchange

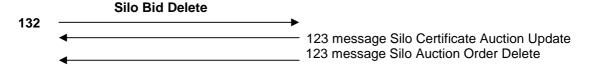
When subscribing to contracts users pass array of Silo Certificate Auction Sequences. In reply they will receive an insert message for each auction contract. The Silo Certificate Auction Sequences can be requested by sending data download request for Silo Certificate Auction Contracts (data type 104).



When entering a bid on a silo auction contract, the user will receive a Silo Certificate Auction update to include that order on the depth. The user will also receive a Silo Auction Order insert message as receipt of their order.



When deleting a bid on a silo auction contract, the user will receive a Silo Certificate Auction update to remove that order from the depth. The user will also receive a Silo Auction Order delete message as receipt of their order deletion.



To retrieve depth on a silo certificate auction contract, the user sends a Silo Certificate Auction Contract Depth request message (152). In response a 123 message will be returned with the details of this request.

Silo Certificate Depth Request



7.12 Option Strategy

7.12.1 Creating a new option strategy– Message 163

To create a new option strategy a message type 163 will be sent into the market. In response to this message a Option Strategy Data message will be sent with the confirmation of the options strategy, as well as Instrument Data, Contract Date Data, and Display data for the new contract loaded which links to this option strategy. A private Option Strategy Order Data message will also be sent as confirmation of your order placed on this option strategy.

An option strategy can have up to 10 underlying legs, but must include at least 2 option legs. Both future and option legs can be included in a strategy.

Name	Length	Туре	Description	Case	Example	Comment
Instrument Sequence	4	I	N	n/a	12	Indicates the instrument sequence number on which this strategy has been loaded
Member Code	5	P	AN	n/a	AAAA	Indicates the member who has loaded this option strategy
Buy or Sell	1	С	A	U	В	Indicates if you are buying or selling the strategy
Net Premium	8	D	N	n/a	7592.63	Indicates the total net premium for this option strategy
Hold Over Date	2	I	N	n/a	12845	Allows the user to specify a good till day date for this strategy
Reference Number	10	P	AN	n/a	ABC123	Indicates a unique reference for your option strategy order
Additional Reference Number	10	Р	AN	n/a		Indicates an additional unique reference for your option strategy order
Underlying Legs	10 * size of underlying (560)	В				

Total Length: 600

Underlying Leg

Name	Length	Type	Description	Case	Example	Comment
Contract	20	Р	AN	n/a	FKB15 ALSI 28000 C	Indicates the name of the option or future leg of

						the underlying leg of this strategy
Buy or Sell	1	С	A	U	В	Indicates if this leg of the strategy is being bought or sold
Quantity	4	I	N	n/a	250	Indicates the number of contracts bought or sold for this leg of the strategy
Volatility	8	D	N	n/a	25.6	Indicates the volatility used for this leg of the option strategy
Premium	8	D	N	n/a	17500	Indicates the premium used for this leg of the option strategy
Future Price	8	D	N	n/a	28520	Indicates the future price used for this leg of the option strategy. If this underlying leg is a future, then this should be the price at which the future is priced.
Principle	7	P	AN	n/a	ABC123	Indicates the principle used for this leg of the option strategy

Total Length: 56

7.12.2 Delete option strategy order – Message 164

This message will delete an order placed on an option strategy.

Name	Length	Туре	Description	Case	Example	Comment
Strategy	4	1	N	n/a	1	Indicates the option

Order Sequence			strategy sequence number of the option strategy order you would
			like to remove.

Total Length: 4

8. Output Messages

8.1 Session key Challenge - Message 16

The Session Key Challenge Message is returned to a user when a successful TCP socket connection is established to the system. This session key should be used in the encryption of the user's login message, and password change message.

Name	Length	Туре	Description	Case	Example	Comment
Challenge	9	Р	N	N/A	54341278	The session challenge message. Received when connecting to market.

Total Length: 9 Bytes

8.2 Successful log in response – Message 1

The Successful log in message is returned to users when the user successfully authenticates to the system. This message indicates the Open and Close times of the on screen trading session and the time at which the Market will be offline.

Name	Length	Туре	Description	Case	Example	Comment
Sequence	4		N	N/A	11	Returned sequence
Number						of log in message
Market Open	4	В	N	U	11, 56,	Time Format:
Time					55, 0	Hours, Minutes,
						Seconds, 0
Market Close	4	В	N	U	11, 56,	Time Format:
Time					55, 0	Hours, Minutes,
						Seconds, 0
Market Offline	4	В	N	U	11, 56,	Time Format:
Time					55, 0	Hours, Minutes,
						Seconds, 0
Unused	2	В	n/a	n/a		Not used
Today date	2	I	N	N/A	11234	Today's date in
						DOS date format
Unused	82	В	n/a	n/a		Not used
Previous	2	I	N	n/a	11234	Previous business
Business Day						day in DOS date
						format
Unused	162	В	n/a	n/a		Not used
Primary Dealer	1	В	N	n/a	0 = False	Indicates if the
					1 = True	logged in user is a
						Compliance officer
Unused	8	В	n/a	n/a		
Number of	4	I	N	n/a	32	The number of
Unique						member codes that
Members						is affiliated with this
						member
Pair Member	400 x	В	n/a	n/a		See Structure below
codes with	Member					
unique number	Unique					
	Numbers					

The following is the structure for the Member Unique Numbers send with the login reply message.

Name Length Type Description Case Example Com	mment
---	-------

Member Code	6	Р	AN	U	LBTS	Member code of
						affiliated member
Unique	4	I	N	n/a	2141	Unique member
Member						number of affiliated
Number						member

Total Length: 275 + Number of Unique Members x 10 Bytes (Maximum size: 4279 Bytes)

8.3 Display/Price Update Message - Message Type 59

The Display Update Message is returned whenever on screen activity is recorded on a particular contract. Please note section 4.16 for anonymous contracts.

Name	Length	Type	Description	Case	Example	Comment
Last Chunk	1	В	N	n/a	1	Indicates if this 59 message contains the last chunk of compressed data. If false the next 59 message received contains the next set of compressed data before the entire buffer can be decompressed.
Display data	Display + (Number of Contracts * Depth Data)	В	AN	n/a		Compressed

Total Length: Compressed Length may vary

8.3.1 Display Update Message – Message Type 59 Display

Name	Length	Type	Description	Case	Example	Comment
Trading Anonymous	1	В	N	n/a	1	Indicates if the contract is anonymous or not. True – Anonymous False – Non-Anonymous
Contract	20	Р	AN	U	FG603 ALSI	Contract Name for this entry
Mid Price	8	D	N	n/a	19500.00	Mid price for this contract
Last Dealt Price	8	D	N	n/a	19500.00	Last traded price for this contract
Last Dealt Time	4	В	N	n/a	10, 55, 59 ,0	Last time this contract traded
Deal Volume	4	I	N	n/a	10	Last volume traded on this contract
High Price	8	D	N	n/a	19500.00	The high for the day on this contract
Low Price	8	D	N	n/a	19400.00	The low for the day on this

						contract
Days Volume	4	I	N	n/a	100	Total volume traded on this contract
Last Order Qty	4	I	N	n/a	10	Last quantity bid on this contract
Last Order Buy Sell	1	С	A	U	В	Last action on this contract
Last Order Price	8	D	N	n/a	19500.00	Last price bid on this contract
Number of depth	1	В	N	n/a	5	Number of depth available on this contract
Open Interest	4	I	N	n/a	100	Amount of open interest on this contract
Change	8	D	N	n/a	10	The change in price from the last traded price.
Auction	1	В	N	n/a	1	Indicates if this contract is in auction
Contract status	1	В	N	U	1	Please see table below for descriptions
Odd Lot	1	В	N	n/a	1	Indicates if there is an odd lot depth available on this contract
Last Traded Quantity	4	I	N	n/a	43	Last traded quantity
Date Sequence	4	1	N	n/a	43	Date Sequence of contract
Secondary Contract Date Sequence	4	I	N	n/a	44	Secondary Date Sequence of contract if contract is spread or split
Strike Sequence	4	I	N	n/a	44	Strike Sequence of contract if contract is an option
Global Sequence Number	4	I	N	n/a	44	Global sequence number for re- request message
Stack Sequence Number	4	I	N	n/a	44	Sequence number of this message for a particular contract
Update Time	4	В	N	n/a	10, 59, 55, 0	Time the update was sent.

Total Length: 122 Bytes

Contract Status Value	Description
0	Bid or Offer activity with no change to best bid or offer
1	Bid activity which has changed the best bid on this contract
2	Offer activity which has changed the best offer on this contract
3	Bid or Offer activity which has changed both the best bid and offer on this contract
4	Trade activity has been recorded on this contract with no change to the best bid or offer
5	Trade activity which has changed the best bid on this contract
6	Trade activity which has changed the best offer on this contract
7	Trade activity which has changed the best bid and offer on this contract

8.3.2 Display Update Message – Message Type 59 Depth Data

Name	Length	Туре	Description	Case	Example	Comment
Buy Side	1	В	N	N/A	True or	Indicates if this buy
Phantom					false	element is a phantom
**Buy Who	6	Р	Α	U	AAAA	Member bidding
Buy Price	8	D	N	n/a	19500.00	Price of bid
Buy Quantity	4	I	N	n/a	10	Quantity of bid
Sell Quantity	4	I	N	n/a	10	Quantity of ask
Sell Price	8	D	N	n/a	19800.00	Price of ask
**Sell Who	6	Р	Α	U	BBBB	Member asking
Sell Side	1	В	N	N/A	True or	Indicates if this sell
Phantom					false	element is a phantom

Total Length: 38 Bytes

**Please note that if the contract is Anonymous that the length byte will be 0 followed by 4 bytes indicating the Unique member number.

Included in the message are a number of the above Depth Data messages where the number is "Number of depth" in the first part of the message.

A note on receiving Display Update Messages (Message Type 59):

- A display update message will be received with a unique global sequence number. If a 59 message is received as a result of a trade, then a further 59 message will be received as an update to a particular global sequence number. This update message will contain the latest open interest and volume figures for that contract. These are published as updates to a 59 message, and therefore may contain a global sequence number which you have already received. Any 59 messages received with a global sequence number which you have already processed should be treated as updates and processed as such. Multiple updates can be received for a particular global sequence number. For example if a trade is captured for 100 contracts, and this is made up of 5 legs of 20 contracts each, 5 updates will be received on the global sequence number for that trade. These updates are due to volume and open interest updates.
- The depth received on the display update message will display all orders on the order book. The top of the depth will indicate the order which is currently the best order on the market. There may however be orders at the same price going down the depth. The discretion is up to the user whether to cumulate the quantity on the top of the depth to indicate the total quantity available at that price.

Please note the following when handling display update messages on **Dividend Neutral** contracts:

- When a trade occurs on a Dividend Neutral contract Display update messages will be sent for the Dividend Neutral Contract itself, the underlying Single Stock Future Contract, and the Dividend Future Contract.
 - The following should be noted for the Dividend Neutral Contract display update messages:
 - The High, Low, Last, Last Traded Time and Volume will be updated on this contract when a trade occurs.
 - No trades will however be recorded on this particular contract itself.
 The above field updates are purely to indicate the market statistics on the Dividend Neutral Contract.
- 2. The following should be noted for the underlying Single Stock Future display update messages:
 - The High, Low, Volume and Open Interest will be updated when a trade occurs on the Dividend Neutral Contract.
- 3. The following should be noted for the underlying Dividend Future display update messages:
 - The trade will be concluded at a 0 price, and would update the Low of the contract (if applicable) when a trade occurs on the Dividend Neutral Contract.
 - The volume and open interest will also update.

8.4 Info and Error Return Messages – Message 125

Please see section 11 for the details of the error messages. Please note that the Information and Error return message is a variable length message, which defines a variable length Message field with a maximum length of 251.

Name	Length	Type	Description	Case	Example	Comment
Error Number	4	I	N	n/a	12	This is the error number of the associated error message.
Information or error indicator	1	В	N	n/a	1 or 0	0 – information message 1 – error message
Message	251	Р	AN	n/a	Fill or Kill order could not be filled	A Description of the error

Total Length: Variable length with maximum of 256 Bytes

8.5 Order Rejection Message - Message 126

Please see section 11 for the details of the error messages. This message is returned as a negative response to a Multi Bid message (message type 56). This indicates the order reference of the order in the multi bid message which has been rejected. Please note that the Information and Error return message is a variable length message, which defines a variable length Message field with a maximum length of 251.

Name	Length	Туре	Description	Case	Example	Comment
Error	4	I	N	n/a	12	This is the error
Number						number of the
						associated error
						message.
Order	10	Р	AN	n/a	A1122322B	The order reference
Reference						of the order which

						has been rejected.
Error Message	255	Р	AN	n/a	Fill or Kill order could not be filled	A Description of the error

Total Length: Variable length with maximum of 269 Bytes

8.6 Daily Trend Reply - Message 61

The Daily Trend Reply indicates to users what on screen trade activity has been recorded on a particular contract. The response to this message is compressed. And the decompressed data will contain the following layout. The below structure allows for up to 1000 History Suffix items. If there are more than 1000 trades captured on a particular contract, multiple Message Type 61 messages will be sent in response to the request to cater for the full range of the days trades.

Name	Length	Туре	Description	Case	Example	Comment
Contract	20	Р	AN	U	FK721	Contract code of
					ALSI	requested history
						contract
History	16*1000	History	n/a	n/a		Array of daily trend
suffix		Suffix				suffixes

Total Length: 16020 Bytes

History Suffix

Name	Length	Туре	Description	Case	Example	Comment
Price	8	D	N	n/a	123.15	Price of contract at time
Quantity	4	1	N	n/a	45	Quantity of instrument at time
Time	4	В	N	n/a	10, 55, 59	Time of price and quantity in
					,0	Time Format Hours, Minutes,
						Seconds, 0

Total Length: 16 Bytes

8.7 Heart Beat - Message 10

A heartbeat message sent to the logged in member as simply a blank header.

8.8 Market Time Change – Message 140

This message indicates that a market time has changed. This message will be sent when a Market Open, Market Close Admin, and Market Offline change has occurred.

Name	Length	Туре	Description	Case	Example	Comment
Event	4	I	N	n/a	7	Please see below table for
Number						event types
Event	4	В	N	n/a	10, 55, 59	Time of event in Time
Time					,0	Format Hours, Minutes,
						Seconds, 0

Total Length: 8 Bytes

Event Number Descriptions

Event Number	Event Description					
5	Market open for trading					
7	Market closed (Admin period)					

8 Market offline

9. Download data structures

The following structures are received when downloading data. Example of this process can be found in Section 6

All these Messages are compressed

9.1 Request Data Header – Message Type 36 and 123

Please see Section 4.7 for the handling of this message.

The Request Data Header will be attached to all 36 and 123 message received by the user. This indicates the Data Type received. For 123 messages the Specific Record and Action fields are filled to indicate the specific record received and the action to be taken.

Name	Length	Туре	Description	Case	Example	Comment
Data Type	2	1	N	n/a	5	When receiving a 36 type the Data Type field is identified by adding 256 to identifier. When receiving 123 the Data Type field is identified without the 256 addition. See table 4.1 for identifiers.
Last Piece of Chunk	1	В	N	n/a	1 – True 0 – False	is the last record, or if more to come.
Another set to come	1	В	N	n/a	1- True 0 - False	Indicates if there is another set of data to come. If this is true, a re-request should be issued to retrieve the next set.
Action	4	Ι	N	n/a	1	For 123 messages indicates if Delete – 1, Insert – 2, Update – 3, otherwise 0 for file download.
Specific Record	4	I	N	n/a	54522	Allows to download a specific record sequence number
Download Date	2	I	N	n/a	12634	Dos Date of days records which must be downloaded
Download Data	5000	В	AN	n/a		Compressed data returned.

Total Length: 5014 Bytes

9.2 Unmatched Deal Data - Number 10

The Unmatched Deal Data record defines the structure for deals awaiting match.

Name	Length	Type	Description	Case	Example	Comment
Unmatched	4	I	N	n/a	12	Sequence number of this
Sequence						row in data set
Number						
Message	4	I	N	n/a	13	Sequence number of
Sequence						message which created
Number						this message

Unused	4	В	n/a	n/a		
Enter Time	4	В	N	n/a	10, 59, 56, 0	The time of entry of unmatched order
User Member	6	Р	AN	n/a	AAAA	Member Code of logged in member
User Dealer	4	Р	A	n/a	XXZ	Dealer Code of logged in dealer.
Clearing Member	6	Р	A	n/a	ABZAC	Clearing Member code of the reporting member
Deals Member	6	Р	AN	n/a	AAAA	Member Code of unmatched deal
Deals Dealer	4	Р	A	n/a	XXZ	Dealer Code of unmatched deal.
Deals Principal	8	Р	AN	n/a	AAAA / ABC678	This field displays the code of the Principal to the deal.
Buy Or Sell	1	С	A	n/a	B, S, b, s, W, D	Buy/Sell field of the unmatched order. Lower case b and s can be used to mark this unmatched trade as unconfirmed. The Accept (40) message can be used to confirm the unmatched trade. Buy/Sell fields of W or D indicate that the deal can only be accepted by a clearing member user 'W' – Buy, 'D' - Sell
Unused	1	В	n/a	n/a		Bay, B con
Quantity	4	I	N	n/a	10	This field displays the number of contracts involved in the order
Contract	20	Р	AN	n/a	R153 AUG04	Order Contract
Rate	8	D	N	n/a	12.00000	Rate at which the report only entry was done
User Reference	10	Р	AN	n/a	My Code	User Reference code
Suffix Code	2	I	Α	n/a	1	Suffix of entry
Portfolio	8	Р	AN	n/a		Portfolio code to record the unmatched deal with
Profit Centre	6	P	AN	n/a		Profit centre code to record the unmatched deal with
Sub Account	6	Р	AN	n/a	ABC01	Sub account code for the deal.
Counter Party	8	Р	AN	n/a	SSQM	This field displays the code of the counterparty to the deal
Assign Sequence	4	I	N	n/a	12	For Assigning deals, this is the sequence number of the deal to be assigned.
Origin	1	С	Α	U	A,F etc.	See table in section 6.10
Enter Date	2	I	N	n/a	11223	The date which the trade was entered
Trade Date	2	I	N	n/a	11425	The date which the trade

						was traded
Trade Time	4	В	N	n/a	10, 55, 59 ,0	The time the trade was done
Booking Fee Flag	1	С	A	U	'Z' – Zero Fees-	This flag indicates the fee status on the trade. NOTE: Only the exchange can set this value.
Reason	1	С	А	U	N, R etc,	See table in section 6.11
Unused	4	В	n/a	n/a		
Deal Price	8	D	N	n/a	124.001	The Price dealt at
Unused	58	В	n/a	n/a		
Price Reference	8	D	N	n/a	124.001	This field can be used as a reference field to indicate to the counterparty at what price the unmatched trade was booked against.
Unused	3	В	n/a	n/a		
Future Price	8	D	N	n/a	23560	The future price used when capturing report only option trades.
Unused	11	В	n/a	n/a		
Additional User Reference	10	Р	AN	n/a	ABCD123	Additional user reference for reported trades
Position Sequence to Roll Forward	4	Ι	N	n/a	14	Used for Roll forwards, contains the sequence number of position to roll forward
Roll Forward Price	8	D	N	n/a	118.2	Price at which the late leg of roll forward must be captured
Unused	16	В	n/a	n/a		
Principle Agency	1	С	А	U	'P' or 'A'	Principle Agency indicator

Total Length: 278 Bytes

9.3 Instruments data – Number 2

The Instruments Data record defines instruments traded on a market.

The Instrument Group Sequence indicates to which group this instrument belongs to in a Series Spread Margin grouping. The Group Margin field indicates the Series Spread Margin requirement for this instrument in the Series Spread Grouping. The other instruments in this group can be determined by going to the specified record in the Group Definition data to which this instrument points to in the Instrument Group Sequence field.

The Fee details applicable to this instrument for Futures, Options and Deliveries are defined by going to the appropriate record in the Fee Data record pointed to by the Future Fee Sequence, Option Fee Sequence and Delivery Fee Sequence fields of this structure.

Name	Length	Туре	Description	Case	Example	Comment
Instrument	4	I	N	n/a	3433	Sequence number of
Sequence						instrument record
Unused	4	В	n/a	n/a	n/a	
Instrument	4	1	N	n/a	23	Group Sequence

_						
Group						Number to which this
Sequence						instrument belongs to.
						See 9.27 Group
Гиниа Гаа	4	1	N	/	CE	Definition.
Future Fee	4	I	N	n/a	65	Fee Sequence Number which defines the fee
Sequence						structure for future
						deals on this
						instrument. See 9.28
						Fee Download
Option Fee	4	I	N	n/a	16	Fee Sequence Number
Sequence		-		.,, ~.		which defines the fee
						structure for option
						deals on this
						instrument. See 9.28
						Fee Download
Delivery Fee	4	I	N	n/a	23	Fee Sequence Number
Sequence						which defines the fee
						structure for deliveries
						on this instrument. See
Market	1	С	N	n/a	1	9.28 Fee Download Market Number on
Number	1		IN	II/a	'	which this instrument
Number						trades.
						indus.
Unused	1	В	n/a	n/a		
Instrument	5	Р	AN	U	ALSI	Name of the instrument
Name				,		
Instrument	1	С	Α	n/a	2	Instrument type number
Type Number						which defines the class of instrument. Please
						see table below for
						instrument type
						definitions
ISIN Code	13	Р	AN	U	ABD433-	ISIN number of the
					12	instrument. If Applicable
Description	62	Р	AN	n/a	All share	A Description of the
					index	instrument
On Screen	1	В	N	n/a	1	Indicates if this
						instrument is tradable or
	00		,	,		not.
Unused	68	В	n/a	n/a	10500	Dog Dota of which
Issue Date	2	I	N	n/a	12523	Dos Date at which
Unused	3	В	n/a	n/a		instrument was issued.
Dividend	1	В	n/a	n/a	1 – True,	Indicates if dividends
Paid	'	١	11/4	11/4	0 - False	are paid on this
					. 4.00	instrument
Underlying	4	I	N	n/a	43422	Instrument sequence of
						underlying instrument
Options	1	В	N	n/a	1	Indicates of this
Exercise Is						instrument uses a
Percentage						percentage based
						option exercise points
Onticia	0		N	m /-	4500.00	system or not.
Options	8	D	N	n/a	1500.00	Indicates either the
Exercise Cost						percentage or amount
CUSI						which an option will be

						considered in the money
Group Margin	8	D	N	n/a	8.5	Indicates the group margin applicable for this instrument when part of a group.
VAT	1	В	N	N/a		Indicates if VAT is applicable on this instrument or not.
Settlement Margin	8	D	N	n/a	2560	The settlement margin used for agricultural derivative instruments.
Physical Settlement	1	В	N	n/a	1 – True 0 – False	Indicates if this instrument is physically settled, or not.
Group Description	60	Р	AN	n/a	ALSI / INDI	Indicates the group make up for this instrument.
Top 40	1	В	N	n/a	1 – True 0 – False	Indicates if this instrument is part of the Top 40
Top 100	1	В	N	n/a	1 – True 0 – False	Indicates if this instrument is part of the Top 100

Total Length: 275 Bytes

Instrument Type Number	Instrument Type Code	Instrument Type Description
1	SSF	Single Stock Future
2	INDEX	Index Future
13	AGRIF	Agri Future
17	AGRIP	Agri Physicals
15	CANDO	Can-Do Future
19	HCOMM	Hard Commodities
18	DIVF	Dividend Future
22	CUSI	Custom Index
23	IDXFUT	International Derivative Futures
24	IDXDIV	International Derivative Dividend Futures
25	DIVNUT	Dividend Neutral Futures
26	VARFUT	Variance Future
27	COMM	Commodity Future
28 ADX		African Derivative Futures
29	ADXDIV	African Deriviative Dividend Futures

9.4 Contract Dates - Number 3

The Contract Dates Record defines the Expiry Dates for a particular Instrument Record.

The Spread Margin Requirement for this expiry is defined in the Spread Margin field. The Initial Margin Requirement is also defined in the Initial Margin field.

Name	Length	Туре	Description	Case	Example	Comment
Instrument Sequence	4	I	N	n/a	3252	Instrument sequence number to which this expiry belongs to.

Contract	1		I NI	10/0		Contract Data
Contract Date	4	I	N	n/a		Contract Date
						Sequence Number.
Sequence			N.		40044	Des Detections
Expiry Date	2	I	N	n/a	12644	Dos Date of the expiry
<u> </u>				,		date of the date record
Expiry	2	I	N	n/a	52	Number of months to
(Months)						expiry
Valuation	2		N	n/a		Dos Date of the
Date						valuation date of this
						contract date record.
Nominal	8	D	N	n/a	100	Nominal in which this
						instrument is issued
Strike	8	D	N	n/a	10	Interval in which new
Interval						strikes can be loaded
Strike	8	D	N	n/a	1	Interval in which new
Interval Off						strikes can be loaded
Screen						when reporting new
						report only option
						trades
Spread	8	D	N	n/a	2	Indicates the spread
Margin						margin applicable for
						this expiry in a group.
Lot size	4		N	n/a	1	Indicates if a full lot
						size is applicable to
						this contract,
						otherwise 1.
Option Lot	4		N	n/a	1	Indicates if a full lot
size		'	'	1,, 4		size is applicable to
0.20						option contracts,
						otherwise 1
Big Depth	1	В	N	n/a	36	Indicates the
Big Bopin	'	-	'	11/4		maximum depth
						available to view on
						this contract
Price Rate	1	С	Α	U	Р	'P' for Price or 'R' for
1 floc reacc	!			"	'	Rate
Max Change	8	D	N	n/a	10	Percentage of the
Iviax Change	0		'	11/a	10	maximum change
						from the last traded
						price allowed
Max Dave	8	D	N	n/a	10	Rand value of the
Max Days Move	0		IN .	II/a	10	maximum change
IVIOVE						from the opening price
						allowed
May Can	8	D	N	n/o	12.0	
Max Gap	8	טן	IN	n/a	12.0	Maximum gap
						between the current
						value and upper and
						lower bound as a
Llavess	2	Г	7/2	- 1-		percentage
Unused	2	В	n/a	n/a	1	Indianta Cont
Options	1	В	N	n/a	1	Indicates if options are
Allowed						traded on this contract
D. II					4	or not.
Deltas	1	В	N	n/a	1	Indicates if delta
Allowed						options are traded on
			ļ.,			this contract or not.
Spreads	1	В	N	n/a	1	Indicates if spreads
Allowed						are traded on this
						contract or not.

Unused	24	В	n/a	n/a		
Initial Margin	8	D	N	n/a	1500	Indicates the initial
I illitiai iviai giii	"		'	11/4	1300	margin requirement
						for this contract.
Quote	12	P	A	n/a	####.####	Indicates the format of
	12		A	l II/a	####.####	
Format						the prices quoted on
5	10		_			screen for live trading.
Price Format	12	P	Α	n/a	####.####	Indicates the format of
						the price at which
						deals are recorded at.
Unused	26	В	n/a	n/a		
Clearance	2	I	N	n/a	12453	Dos Date of the
Date						clearance date for this
						contract
VSR	8	D	N	n/a		Volatility Scanning
						Range for this
						contract.
RPVE	8	D	N	n/a		Range Price Volatility
			' '			Effect for this contract
Strategy	4	ı	N	n/a	12	If this contract date
Sequence	-		'	11/α	12	record is for an option
Sequence						strategy, then this
						sequence number will
						indicate the details of
11 1	40	_	- 1-	- 1-		the option stratefy
Unused	12	В	n/a	n/a	100	
Minimum	4	I	N	n/a	100	Minimum volume for
Report Only						reported trades on this
Volume						contract.
Price Interval	8	D	N	n/a		The price interval on
						the contract in which
						bids can be
						incremented in value.
All Or	1	В	N	n/a	1	Indicates if all or
Nothing						nothing order type can
allowed						be used on this
						contract
At Best	1	В	N	n/a	1	Indicates if at best
Orders						order type can be
Allowed						used on this contract
Stop Orders	1	В	N	n/a	1	Indicates if stop orders
Allowed	'		' '	11/4	'	can be used on this
7 tilowed						contract
Ice Berg	1	В	N	n/a	1	Indicates if ice berg
Orders	'		IN .	11/a	'	orders can be used on
Allowed	1	_	N.	/-	1	this contract
Hold Over	1	В	N	n/a	1	Indicates if hold over
Orders						orders can be used on
Allowed						this contract
At Close	1	В	N	n/a	1	Indicates if at close
Orders						orders can be used on
Allowed						this contract
Unused	8	В	n/a	n/a		
Future	1	В	N	n/a	1 = true,	Indicates if the futures
Anonymous					0 = false	on this contract are
						anonymously traded.
Option	1	В	N	n/a	1 = true,	Indicates if the options
Anonymous					0 = false	on this contract are
,						anonymously traded.
						anonymously haded.

Silo Certificate Anonymous	1	В	N	n/a	1 = true, 0 = false	Indicates if the silo certificate bids are indicated anonymously.
Silo Certificate Auction Bid Interval	8	D	N	n/a	1.50	Interval in which silo certificate bids can be added.

Total Length: 238 Bytes

9.5 Strike data - Number 4

The Strike Data record defines a strike record for an option on a particular Contract Date. Delta option strikes are indicated by Deltas being set to true (1).

Name	Length	Type	Description	Case	Example	Comment
Strike Sequence Number	4	-	N	n/a	12342	The strike sequence number of this record
Contract Date Sequence	4	I	N	n/a	12522	The dates sequence number
Strike	8	D	N	n/a	19232.00	The strike price of this contract
Strike Expiry Date	2	I	Ν	n/a	12322	The exercise date of this strike.
Deltas	1	В	Ν	n/a	1 – True 0 – False	Indicates if this is a delta option strike
Call Or Put	1	С	Α	n/a	С	Indicates if this is a Call or Put option strike
Unused	16	В	n/a	n/a		

Total Length: 36 Bytes

9.6 MTM Data - Number 16

The MTM Data record defines the end of day closing statistics for a particular contract.

Name	Length	Type	Description	Case	Example	Comment
Instrument	4	I	N	n/a	1225	Instrument sequence
Sequence						number
Date	4	1	N	n/a	1455	Dates sequence
Sequence						number
Strike	4	I	N	n/a	6442	Strike sequence
Sequence						number
Days Close	8	D	N	n/a	19500.00	Closing Mark-to-market
						price
Open Interest	8	D	N	n/a	12	Open interest on this
						contract
Date	2		N	n/a	12533	Date of the price
Spot Price	8	D	N	n/a	19500	Spot price for this
						contract
Volatility	8	D	N	n/a	45	Future or Option
						Volatility for this
						contract

Total Length: 46 Bytes

9.7 Holiday Data – Number 18

The Holiday Data record defines the holidays applicable for a specific centre. JHB is the standard centre to be used for holidays. The holiday data can be used to determine previous business day.

Name	Length	Type	Description	Case	Example	Comment
Holiday	4	I	N	n/a	1225	Holiday sequence
Sequence						number
Centre Code	6	Р	AN	n/a	JHB	Indicates the centre for which this holiday applies.
Holiday Date	2	I	N	n/a	12533	DOS Date of the holiday

Total Length: 12 Bytes

9.8 Market Display data - Number 1

The Market Display Data record defines all available contracts in the days trading session. Only contracts specified in this download are available to be traded.

The Display field contained in this data contains the information for Last Traded Time, Last Traded Price, Day's High and Day's Low as at the time of download for every contract contained in the Market Display Data. This can be used as an initial indication of the market statistics for these contracts at the time of download.

Name	Length	Туре	Description	Case	Example	Comment
Display Sequence	4	I	N	n/a	2333	Display sequence number of this record
Contract	20	Р	AN	U	FG602 ALSI	Contract name of this record
Display	10*8 (10 arrays of P of length 8)	Р	AN	n/a		Display data on the contract as a string field: Buy Qty Buy Price Sell Price Sell Qty Change Last Trade Time Last Trade Price High Low Volume
Open Price	8	D	N	n/a	19500.00	Days opening price of this contract
Instrument Sequence	4	I	N	n/a	1235	Instrument sequence number
Date Sequence	4	I	N	n/a	1522	Dates sequence number
Strike Sequence	4	I	N	n/a	333	Strike sequence number
Second Instrument Sequence	4	I	N	n/a	5122	Secondary instrument sequence number for split / switch

						instruments
Second Date	4	1	N	n/a	5631	Secondary dates
Sequence						sequence number
						for spread
						instruments
First Traded	8	D	N	n/a	12500	Indicates the price of
Price						the first traded of the
						day on this contract
Unused	42	В	n/a	n/a		

Total Length: 182 Bytes

9.9 Active Orders data - Number 5

The Active Orders Data indicates the active on screen orders for a user currently on the system.

Name	Length	Туре	Description	Case	Example	Comment
Sequence Number	4	I	N	n/a		Active Order Sequence number of this record
Unused	8	В	n/a	n/a		
Enter Time	4	В	N	n/a	10, 55, 59 ,0	Time the order was placed
User Code	6	Р	А	U	AABB	Member code of logged in dealer.
User Dealer	4	Р	A	U	ABC	Dealer code of logged in dealer.
Clearing Member	6	Р	Α	U	AABBC	Clearing member of the member.
Member	6	Р	A	U	AABB	Member code of the member who the order was placed for.
Dealer	4	Р	A	U	ABC	Dealer code of the dealer who the order was placed for.
Principal	8	Р	A	U	ABC123	This displays the code of the Principal to the order.
Buy Or Sell	1	С	A	U	В	This displays whether the order is a Buy (B) or Sell(S).
State	1	С	Α	U	Α	Active or suspended
Quantity	4	I	N	n/a	12	This displays the number of contracts involved in the order.
Contract	20	Р	AN	U	FG603 ALSI	This displays the name of the contract being bought or sold.
Rate	8	D	N	n/a	19503.00	Price or rate of the order placed
User Reference	10	Р	AN	U	AFFS322	Reference code issued by the dealer
Suffix Code	2	В	AN	n/a		Suffix of the current deal.
Unused	8	В	n/a	n/a		
Profit Centre	6	Р	AN	U	SDF22	Profit centre code to record the active order with
Sub Account	6	Р	AN	U	ABC12	Sub account used for

						the order
Iceberg Quantity	4	1	N	n/a	100	Indicates the total quantity for an iceberg order
Principle Agency	1	С	A	U	'P' or 'A'	Principle Agency indicator
Hold Over Date	3*4	I	N	n/a	10,5,2011	Indicates the Hold Over Date or Good Til Date for this order
Additional User Reference	10	Р	AN	n/a	ABCD123	Additional user reference for this order
Gash	78	Р				

Total Length: 221 Bytes

9.10 Completed Orders data - Number 7

The Completed Order Data indicates all orders which have been satisfied for a particular user. The Exchange Reference number of the deal which resulted is given. The quantity and price which was dealt is also given in the Quantity, Dealt Price and Dealt Rate fields. The Original Quantity field indicates the quantity of the order submitted.

Name	Length	Туре	Description	Case	Example	Comments
Completed Order Sequence Number	4	1	N	n/a	12422	Sequence number of this completed order record
Unused	8	В	n/a	n/a		
Enter Time	4	В	N	n/a	10, 55, 59 ,0	Time of the completed order creation
User Member	6	Р	Α	U	AABB	Member code of the logged in member
User Dealer	4	Р	A	U	ABC	Dealer code of the logged in dealer
Clearing Member	6	Р	A	U	AABBC	Clearing member code of the member
Member	6	Р	Α	U	AABB	The member code of the completed order
Dealer	4	Р	А	U	ABC	The dealer code of the completed order
Principal	8	Р	A	U	ABC123	This displays the code of the Principal to the completed order.
Buy Or Sell	1	С	A	U	В	Buy/Sell field of the order
State	1	С	A	U	С	C- completed
Quantity	4	I	N	n/a	10	This displays the number of contracts involved in the order.
Contract	20	Р	AN	U	FG603 ALSI	This displays the name of the contract being bought or sold.
Rate	8	D	N	n/a	8.5	Price or rate of the completed order
User Reference	10	Р	AN	U	AFDD233	Reference Code from the active order which

	1					
						made this completed order
Suffix Code	2	В	AN	n/a	0	Suffix of the current deal.
Unused	8	В	n/a	n/a		- Countries - Coun
Profit Centre	6	P	A	U	ASDD2	Profit Centre used
1 TOIL COILE		'	``		7.0002	from the active order
						which made this
						completed order
Sub Account	6	Р	Α	U	ABC12	User Sub Account for
						this completed order
Original	4	I	N	n/a	10	This displays the
Quantity						number of contracts
						involved in the order.
Dealt Rate	8	D	N	n/a	8.5	The rate at which the
						deal was actually
						done. This is different
Daalt Daise			N	/-	40500.00	from the bid rate.
Dealt Price	8	D	IN	n/a	19500.00	The price at which the deal was done.
Unused	8	В	n/a	n/a		ueai was dulle.
Exchange	10	P	AN	U	A000232A	Exchange reference
Reference	10	'			A000232A	from the deal which
11010101100						created the completed
						order.
Additional	10	Р	AN	n/a	ABCD123	Additional user
User						reference from the
Reference						active order or
						reported trade
Unused	2	В	n/a	n/a		
Trade Date	2	I	N	n/a	12522	Dos Date of the date
						on which this order
				,	10.55.50	traded.
Trade Time	4	В	N	n/a	10, 55, 59	Dos Time of the time
					,0	at which this order
Unused	46	В	n/a	n/a		traded
Match Date	2	I B	N	n/a	12523	Dos Date of the date
Match Date	2			11/a	12020	on which this order
						was matched
Match Time	4	В	N	n/a	10, 55, 59	Time at which the
					,0	order was matched
Unused	18	n/a	n/a	n/a		
Price	8	D	N	n/a	19500.00	Price of the order
						submitted.
Unused	90	В	n/a	n/a		
Origin	1	С	Α	U	Y	See 6.10 for Origin
D			Ι.Δ		N	Descriptions
Reason	1	С	Α	U	N	See 6.11 For reason
Principle	1	С	A	U	'P' or 'A'	Descriptions Principle Agency
Principle Agency	'		^	U	FULA	Principle Agency indicator
, igonoy						indicator
Spot Price	8	D	N	n/a	152.00	Mid price of contract
						at time of entry.
Hitter	1	В	Α	U	0	Indicates a true or
						false value if this order
						was placed by the
						aggressor or a market
				•		

						maker.
Booking Fee Flag	1	С	A	U	'' – Fees Applied 'Z' – Fees zeroed	Indicates if a fee has been charged on this completed order.
Fee	8	D	N	n/a	12.5	Indicates the fee applied to this completed order.
Fee Delta	8	D	N	n/a	0.506	For option completed orders indicates the delta of the option to be used for fee purposes.

Total Length: 369 Bytes

9.11 Deals data - Number 8

The Deals Data defines what deals have been done for a particular user. When receiving a deal entry each entry will contain an Exchange Reference Number. This identifies the deal as recorded by the exchange. This Exchange Reference number will be accompanied with an Exchange Suffix field. This Exchange Suffix field is the version of the particular exchange reference number. When the deal is initially entered the Exchange Suffix will be 0, when further deal management activity is performed on this deal, the Exchange Suffix will be incremented. The uniqueness of an Exchange reference is therefore determined by both the Exchange Reference and Exchange Suffix on the deal.

Deals created as a result of end of day operations are identified by the Exchange Reference indicator of "DELIVERY", "AUTOCLOSE", "AUTOCLOSF" or "CORPORATE". "DELIVERY" indicates a deal used to indicate a physical position on an agricultural product. These are generated during the processing of physical deliveries. "AUTOCLOSE" or "AUTOCLOSF" indicates a deal used to close out a position on a contract on future's expiry. These deals are generated during the end of day process on a futures close out day. "CORPORATE" indicates a deal used to effect a corporate action. These deals are generated during the end of day process when a corporate action is scheduled.

Name	Length	Туре	Description	Case	Example	Comment
Sequence Number	4	I	N	n/a		Sequence number of the deal record
Unused	12	В	n/a	n/a		
Deal Time	4	В	N	n/a	10, 55, 59, 0	The time at which the deal was done
Clearing Member	6	Р	A	U	AAAAC	Data copied from orders
Member	6	Р	A	U	AAAA	Member code of logged in user
Dealer	4	Р	A	U	BAB	Dealer code of logged in user
Principal	8	Р	A	U	AAAA	Code of principal to the deal.
Buy Or Sell	1	С	A	U	B/S	Buy/Sell field of the order
Origin	1	С	AN	n/a		See 6.10 for Origin field Descriptions
Quantity	4	I	N	n/a	10	Number of contracts involved in the deal
Contract	20	Р	AN	n/a		Name of the contract on which the deal is done

Dealt Data		Ь	l NI	/		The nate of which the
Dealt Rate	8	D	N	n/a		The rate at which the deal was done
User Reference	10	Р	AN	n/a		Reference number to appear on deal.
Exchange Suffix	2	В	AN	n/a		Set to 0 on first inc for div/split
Portfolio	8	Р	N	n/a		Portfolio code for the deal
Profit Centre	6	Р	А	n/a		Profit centre code for the deal
Sub Account	6	Р	А	n/a		Sub account code for the deal
Exchange Ref	10	Р	AN	n/a	A000025	Exchange reference number
Dealt Price	8	D	N	n/a		The price at which the deal was done
Unused	8	В	n/a	n/a		dear was deric
Trade Date	2	В	N	12672		Trade Date of the deal as a DOS Date
Booking Fee Flag	1	С	N	U		Will contain Z if zero fee
Reason	1	С	N	U		See 6.11 For reason Descriptions
Manual Zero	1	В	N	n/a	0 – False	Indicates if the trade
Fee	·			1,70	1 - True	was manually zero feed by the exchange.
Additional User Reference	10	Р	AN	n/a	ABCD123	Additional user reference from active order or reported trade
Unused	66	В	n/a	n/a		order or reported trade
Entered Time	4	В	N	n/a	10, 55, 59, 0	The time at which the deal was first entered.
Allocation Time	4	В	N	n/a	10, 55, 59, 0	The time at which the latest action was taken on this deal (e.g. deal allocation)
Unused	16	В	n/a	n/a		,
Principle Agency	1	С	A	U	'P' or 'A'	Principle Agency indicator
Fee Delta	8	D	N	n/a	0.506	For option deals indicates the delta to be used for fee purposes.
Maker Quantity	8	D	N	n/a	10	Indicates the number of contracts which were traded as a maker. (NOTE: This could
						include decimals if a consolidated deal is allocated to a client)
Report Only Quantity	8	D	N	n/a	25.666	Indicates the number of contracts which were traded via a report only trade.
						(NOTE: This could include decimals if a consolidated deal is

	allocated to a client)
--	------------------------

Total Length: 266 Bytes

9.12 Positions data - Number 9

The Positions Data indicates the day's position for a user. This includes a physical and delivered position for Agricultural Products.

Position 4 I N n/a 2342 Position Sequence number Sequence Number 0 N U AAAAC Clearing Member code for the position Clearing 6 P A U AAAA Member code of the logged in user Dealer 4 P A U BAB Dealer code of the logged in user Principal 8 P A U AAAA Principal for the position Instrument 4 I N n/a 2522 Instrument sequence number Sequence 4 I N n/a 2633 Dates sequence number Strike 4 I N n/a 1232 Strike sequence number Unused 4 B n/a N C Call or Put indicator for position Start Position 8 D N n/a This field displays the member's starting position before the	Name	Length	Туре	Description	Case	Example	Comment
Sequence Number Clearing 6	Position		1	•	n/a		Position Sequence
Clearing Member6PNUAAAACClearing Member code for the positionMember6PAUAAAAMember code of the logged in userDealer4PAUBABDealer code of the logged in userPrincipal8PAUAAAAPrincipal for the positionInstrument Sequence4INn/a2522Instrument sequence numberDate Sequence4INn/a2633Dates sequence numberStrike Sequence4INn/a1232Strike sequence numberUnused Call Or Put1CAUCCall or Put indicator for positionStart Position8DNn/aThis field displays the member's starting	Sequence						
Member6PAUAAAAMember code of the logged in userDealer4PAUBABDealer code of the logged in userPrincipal8PAUAAAAPrincipal for the position userInstrument Sequence4INn/a2522Instrument sequence numberDate Sequence4INn/a2633Dates sequence numberStrike Sequence4INn/a1232Strike sequence numberUnused4Bn/an/aCall Or Put1CAUCCall or Put indicator for positionStart Position8DNn/a10This field displays the member's starting	Number						
Member6PAUAAAAMember code of the logged in userDealer4PAUBABDealer code of the logged in userPrincipal8PAUAAAAPrincipal for the positionInstrument Sequence4INn/a2522Instrument sequence numberDate Sequence4INn/a2633Dates sequence numberStrike Sequence4INn/a1232Strike sequence numberUnused4Bn/an/aCall Or Put1CAUCCall or Put indicator for positionStart Position8DNn/a10This field displays the member's starting	Clearing	6	Р	N	U	AAAAC	Clearing Member code
Dealer 4 P A U BAB Dealer code of the logged in user Principal 8 P A U AAAA Principal for the position Instrument 4 I N n/a 2522 Instrument sequence number Date 4 I N n/a 2633 Dates sequence number Sequence 9 Strike 4 I N n/a 1232 Strike sequence number Sequence 0 Unused 4 B n/a N/a Call Or Put 1 C A U C Call or Put indicator for position Start Position 8 D N n/a 10 This field displays the member's starting							
Dealer4PAUBABDealer code of the logged in userPrincipal8PAUAAAAPrincipal for the position of the	Member	6	Р	Α	U	AAAA	Member code of the
Principal 8 P A U AAAA Principal for the position Instrument 4 I N n/a 2522 Instrument sequence Sequence Date 5 A I N n/a 2633 Dates sequence number Sequence Strike 4 I N n/a 1232 Strike sequence number Sequence Unused 4 B n/a n/a Call Or Put 1 C A U C Call or Put indicator for position Start Position 8 D N n/a 10 This field displays the member's starting							
Principal8PAUAAAAPrincipal for the positionInstrument4INn/a2522Instrument sequenceSequence4INn/a2633Dates sequence numberStrike4INn/a1232Strike sequence numberSequenceUnused4Bn/an/aCall Or Put1CAUCCall or Put indicator for positionStart Position8DNn/a10This field displays the member's starting	Dealer	4	Р	Α	U	BAB	
Instrument Sequence 4 I N n/a 2522 Instrument sequence number Date Sequence 4 I N n/a 2633 Dates sequence number Strike Sequence 4 I N n/a 1232 Strike sequence number Unused Sequence 4 B n/a n/a Image: Comparison of the comparison of th							
Sequence Date 4 I N n/a 2633 Dates sequence number Sequence Strike 4 I N n/a 1232 Strike sequence number Sequence Unused 4 B n/a n/a Call Or Put 1 C A U C Call or Put indicator for position Start Position 8 D N n/a 10 This field displays the member's starting		_	Р				
Date Sequence 4 I N n/a 2633 Dates sequence number sequence number sequence Strike Sequence 4 I N n/a 1232 Strike sequence number sequence Unused 4 B n/a n/a Call Or Put 1 C A U C Call or Put indicator for position Start Position 8 D N n/a 10 This field displays the member's starting		4	I	N	n/a	2522	
Sequence I N n/a 1232 Strike sequence number Sequence Unused 4 B n/a n/a Call Or Put 1 C A U C Call or Put indicator for position Start Position 8 D N n/a 10 This field displays the member's starting	Sequence						
Strike 4 I N n/a 1232 Strike sequence number Sequence Unused 4 B n/a n/a Call Or Put 1 C A U C Call or Put indicator for position Start Position 8 D N n/a 10 This field displays the member's starting		4	I	N	n/a	2633	Dates sequence number
Sequence							
Unused 4 B n/a n/a Call Or Put 1 C A U C Call or Put indicator for position Start Position 8 D N n/a 10 This field displays the member's starting		4	I	N	n/a	1232	Strike sequence number
Call Or Put 1 C A U C Call or Put indicator for position Start Position 8 D N n/a 10 This field displays the member's starting							
Start Position 8 D N n/a 10 This field displays the member's starting							
Start Position 8 D N n/a 10 This field displays the member's starting	Call Or Put	1	С	Α	U	С	
member's starting							
	Start Position	8	D	N	n/a	10	This field displays the
nosition before the							
markets open for the							
day.	D	•	_		,	4.0	
Bought 8 D N n/a 10 This field displays the	Bought	8	טן	N	n/a	10	
number of contracts							
Sold 8 D N n/a 10 This field displays the	Cold	0	_	NI	m/a	40	
	Solu	0	ן ט	IN .	n/a	10	number of contracts sold
during the day.							
Close 8 D N n/a 10 This field shows the	Close	Ω	D	NI	n/a	10	
Position This field shows the principles current		O		114	II/a	10	
position.	1 OSITION						
Unused 120 B n/a n/a	Unused	120	В	n/a	n/a		position.
Physical 4 I N n/a 140 Total Physical Position			i			140	Total Physical Position
Position Total Hysical Costion		т			11/4	140	1 Star i Trystoar i Ostitori
		4	1	N	n/a	140	Total Physical Delivered
Deliveries Position					.,, α		
Position Date 2 I N n/a Date of the Position		2		N	n/a		
Record	23	_	-		.,,		

Total Length: 207 Bytes

9.13 Dealer data - Number 14

The Dealer Data indicates the dealers in the user's member firm.

	Name	Length	Type	Description	Case	Example	Comment
--	------	--------	------	-------------	------	---------	---------

Dealer Sequence	4	I	N	n/a	124	Dealer sequence number of this record
Unused	4	В	n/a	n/a		
Member Sequence	4	1	N	n/a	2523	Member sequence number
Dealer Code	4	Р	N	n/a	ABC	Dealer Code for this dealer
Full Name	32	Р	A	n/a	Joe Soap	Name of the dealer
Position	50	Р	A	n/a	Trader	Position of this dealer
Telephone Number	24	P	AN	n/a	(011)342-7856	Telephone number of this dealer
Fax Number	24	Р	AN	n/a	(011)363-4522	Fax Number of this dealer
Email	50	Р	AN	n/a	joesoap@jse.com	Email address of this dealer
Unused	77	В	n/a	n/a		

Total Length: 273 Bytes

9.14 Client data - Number 12

The Client Data indicates the clients for a particular user's member firm. The Verified status field indicates if a client is available to trade or not.

Name	Length	Туре	Description	Ca se	Example	Comment
Client Sequence	4	I	N	n/a	23542	Client Sequence Number of this record
Master Client Sequence Number	4	I	N	n/a	2343	Client sequence number of the master client
Member Sequence Number	4	I	N	n/a	2342	Member sequence number of the member
Client Code	7	Р	AN	U	ABC123	Client code for this client
Name	50	Р	AN	n/a	Joe Soap	Name of this client
Verified	1	В	N	n/a	True = 1, False = 0	Indicates if this client has been verified by a compliance officer
Foreign	1	В	N	n/a	True = 1, False = 0	Indicates if this client is foreign or not.
Multiplication Factor	4	I	N	n/a	100	Multiplication factor for foreign clients

Last Active	2	1	N	n/a	12125	Indicates the
Date						last date this
						client was
						active

Total Length: 77 Bytes

9.15 Member data - Number 15

The Member Data indicates all available members on the market.

Name	Length	Туре	Description	Case	Example	Comment
Member Sequence	4	I	N	n/a	2355	Member sequence of this record
Master Member Sequence	4	Ι	N	n/a	2123	Member sequence of the master member
Clearing Member Sequence	4	I	N	n/a	1612	Clearing member sequence of this members clearing member
Member Code	5	Р	A	U	AAAA	Member code for this member
Description	50	Р	AN	n/a	AAAA Brokers	Name or Description of this member
Mutual Market Settlement	4	I	N	n/a	1 – Equity Derivatives 2 – Commodity Derivatives	Indicates on which market the member has elected to settle trades done on the mutual market.

Total Length: 71 Bytes

9.16 Skew data - Number 19

The Skew Data indicates the skews applied to particular contracts.

Name	Length	Type	Description	Case	Example	Comment
Skew Sequence	4	I	N	n/a	2355	Skew sequence of this record
Instrument Sequence	4	I	N	n/a	1225	Instrument sequence number
Date Sequence	4	I	N	n/a	1455	Dates sequence number
Entry Date	2	I	N	n/a	13425	Dos Date of date of entry
At the Money	8	D	N	n/a	1245.00	The At-the-Money price or rate
MTM Volatility	8	D	N	n/a	24.09	MTM Volatility at the strike
Volatility Weight	8	D	N	n/a	45.22	Vol Weight at the strike price
Maximum Skew	8	D	N	n/a	20	Maximum skew value
Minimum Skew	8	D	N	n/a	10	Minimum skew value
Moneydness	9*8	D	N	n/a	45.88	Array of nine Doubles Moneyed-ness of strike
Skew	9*8	D	N	n/a	222.44	Array of Nine Doubles

						representing Skews
Weights	9*8	D	N	n/a	222.44	Array of Nine Doubles
						representing Skews

Total Length: 270 Bytes

9.17 Dealer Risk Value Limits data - Number 24

The Dealer Risk Value Limits Data indicates the current limits applied for dealers of the user's member firm.

Name	Length	Туре	Description	Case	Exampl e	Comment
Sequence number of Risk value limits	4	I	N	n/a	12	Sequence number of Risk value limits
Member	6	Р	AN	U	AAAA	Member code of logged in user.
Dealer	4	Р	A	U	ABC	Dealer code of logged in user.
Instrument Type Code	10	Р	A	n/a	"AGRIF"	The instrument type to which this limit applies.
Instrument Short Name	5	Р	A	n/a	"WMAZ"	The instrument name to which this limit applies.
Limits On- Screen	8	D	N	n/a	32.00	Limit for on screen transactions
Limits Options	8	D	N	n/a	15.00	Limit for option transactions both on screen and off screen.
Limits Report Only	8	D	N	n/a	74.00	Limit for Report Only transactions

Total Length: 53 Bytes

9.18 Daily Rates - Number 25

The Daily Rates download indicates the daily interest and other rates used by the exchange.

Name	Length	Type	Description	Case	Example	Comment
Daily Rate	4	I	N	n/a	2355	Daily Rate sequence
Sequence						of this record
Effective Date	2	I	N	n/a		Date of the Daily Rate
						Record
Rate	8	D	N	n/a		
RODI	8	D	N	n/a		Rand Overnight
						Deposit Rate
JRODI	8	D	N	n/a		
JRODI Factor	8	D	N	n/a		
JIBAR	8	D	N	n/a		
JIBAR 3 Month	8	D	N	n/a		3 Month JIBAR Rate
JIBAR 6 Month	8	D	N	n/a		6 Month JIBAR Rate
JIBAR 9 Month	8	D	N	n/a		9 Month JIBAR Rate
JIBAR 12	8	D	N	n/a		12 Month JIBAR Rate

Month					
Prime	8	D	N	n/a	Prime Rate
Discount Rate 3 Month	8	D	N	n/a	
SARB Call Rate	8	D	N	n/a	
USD Rate	8	D	N	n/a	US Dollar / Rand Exchange Rate
EUR Rate	8	D	N	n/a	Euro / Rand Exchange Rate
GBP Rate	8	D	N	n/a	British Pound / Rand Exchange Rate
OCAD	8	D	N	n/a	
NCD 3 Month	8	D	N	n/a	
NCD 6 Month	8	D	N	n/a	
NCD 12 Month	8	D	N	n/a	
STEFI	8	D	N	n/a/	Short Term Fixed Interest Rate

Total Length: 166 Bytes

9.19 Message Type data – Number 38

The Message Type Data indicates what message types are available on the market. This can be used in conjunction with setting message subscription for particular messages.

Name	Length	Туре	Description	Case	Example	Comment
Sequence of Message Type	4	1	N	n/a	1	Sequence number of Message Type
Message Type Number	4	1	N	n/a	36	This field represents the number of the message type for Example a 36 would be a File Download
Message Type Code	10	Р	AN	U	LDD	This is the Code name of the message type. For Example 36's Code is LDD
Message Type Name	25	Р	AN	UL	File Download	This represents the name of the message type. For example 36 LDD is a File Download

Total Length: 43 Bytes

9.20 Tripartite Setup data - Number 61

The Tripartite Setup Data will indicate what tripartite agreements have been setup that involve the user's member firm.

Name	Length	Туре	Description	Case	Example	Comment
Clients member	6	Р	AN	U	LJBM	The member code of the tripartite client
Client Code	8	Р	AN	U	ABC123	The code of the tripartite client
Clearing member	6	Р	AN	U	LJBCC	The Clearing member code of the member

Tripartite Member	6	Р	AN	U	GHTM	The member code of the tripartite member
Gash	128	С	AN	n/a	n/a	n/a

Total Length: 154 Bytes

9.21 Custom Future data - Number 63

The Custom Future Data indicates the make up of instruments of type Custom Future. This data will display the breakdown of what contracts make up a particular custom future contract, and the weighting of the underlying contracts.

Name	Length	Туре	Description	Case	Example	Comment
Instrument Sequence	4	I	N	n/a	83	The is the instrument sequence if the custom future
Contract Date sequence	4	I	N	n/a	774	This is the sequence of the date record
Underlying Instrument Sequence	4	1	N	n/a	343	This is the Sequence of the underlying instrument
Underlying Contract Date Sequence	4		N	n/a	332	This is the sequence of the underlying date
Weight	8	D	N	n/a	242	This is the weight the underlying hold of the custom future

Total Length: 24 Bytes

9.22 Trace deal data - Number 64

The Trace Deal Data indicates additional detail regarding the capturing and updating of deals. Post Deal activity such as accumulations and allocations are recorded here, with the Trace Action field indicating the resultant state of a particular deal record.

Name	Length	Type	Description	Case	Example	Comment
Audit Sequence number	4	I	N	n/a	12	The sequence number of the audit deal
Order Sequence	4	I	N	n/a		Sequence of order creating deal
Unused	8	В	n/a	n/a		
Deal Time	4	В	N	n/a	10, 55, 59 ,0	The time at which the deal was done
Clearing Member	6	Р	А	U	AAAAC	Data copied from orders
Member	6	Р	А	U	AAAA	Member code of logged in user
Dealer	4	Р	А	U	BAB	Dealer code of logged in user
Principal	8	Р	A	U	AAAA	Code of principal to the deal.
Buy Or Sell	1	С	A	U	B/S	Buy/Sell field of the order
Origin	1	С	AN	n/a		See 6.10 for Origin field Descriptions

Quantity	4	I	N	n/a	10	Number of contracts involved in the deal
Contract	20	Р	AN	n/a		Name of the contract on which the deal is done
Dealt Rate	8	D	N	n/a		The rate at which the deal was done
User Reference	10	Р	AN	n/a		Reference number to appear on deal.
Exchange Suffix	2	I	N	n/a		Set to 0 on first inc for div/split
Portfolio	8	Р	N	n/a		Portfolio code for the deal
Profit Centre	6	Р	A	n/a		Profit centre code for the deal
Sub Account	6	Р	A	n/a		Sub account code for the deal
Exchange Ref	10	Р	AN	n/a	A000025	Exchange reference number
Dealt Price	8	D	N	n/a		The price at which the deal was done
Deal Consideration	8	D	N	n/a		Consideration on current deal.
Settlement Date	2	В	N	n/a		Settlement date of this leg
Booking Fee Flag	1	С	N	U		Will contain Z if zero fee
Reason	1	С	N	U		See 6.11 for Reason Descriptions
Unused	101	В	n/a	n/a		
Trace Action	1	С	N	U	U, I, D	U – Update I – Insert D – Delete This is an indication if the record was deleted or not
Action Time	4	В	N	n/a	10, 55, 59 ,0	Time that action took place
Original Sequence	4	I	N	n/a	27	If the deal is created from an action on another deal then this is the sequence of the original
Original Reference Number	10	P	N	AN	A0002314	This is the reference number of the original deal
Original Suffix	4	I	N	n/a	1	This is the suffix of the original deal
Principle Agency	1	С	A	U	'P' or 'A'	Principle Agency indicator

Total Length: 265 Bytes

9.23 Clearing member data – Number 65

The Clearing Member Data displays all Clearing Members available on the market.

Name	Length	Type	Description	Case	Example	Comment

Clearing member Sequence	4	I	N	n/a	23	This is the Clearing member sequence
Clearing member code	6	Р	NA	U	LJBCC	This is the code used for the clearing member
Clearing member Description	50	Р	NA	U	LJB Clearing house	This is the Description of the clearing member

Total Length: 60 Bytes

9.24 Message Subscription data - Number 67

The Message Subscription Data indicates the message subscription details for dealers of a member firm. This indicates if a particular dealer has subscribed to a particular message.

Name	Length	Type	Description	Case	Example	Comment
Message Subscription sequence	4	I	N	n/a	12	The is the sequence of the message subscription
Member	6	Р	AN	U	LJBM	This is the member code for the subscription details
Dealer	4	Р	AN	U	DJW	This is the dealer code for which these message subscriptions apply
Message subscription message number	4	I	N	n/a	32	This is the message number for which this subscription applies
Is Subscribed	1	В	n/a	n/a	1 – True 0 – False	This indicates if the dealer is subscribed to the message
Can Change	1	В	n/a	n/a	1 – True 0 – False	The indicates if the dealer has rights to change his subscription to the message
Group Rights	1	В	n/a	n/a	1 – True 0 – False	This indicates if the group to which this dealer belongs has rights to the message.

Total Length: 21 Bytes

9.25 Group Definition data - Number 78

The Group Definition Data defines the group setup for instruments. The Next Group Sequence points to the next level in this group. The instrument which then links to that group sequence is defined as being part of the group setup. The Next margin field indicates the margin amount applicable to the next level of grouping. For example ALSI (Instrument Seq 1 may point to Group Sequence 2, Group Sequence 2 may have a Next Group Sequence of 3, INDI Instrument Sequence 5 may point to Group Sequence 3, thus ALSI (1) and INDI (5) belong to the same group.

Name	Length	Type	Description	Case	Example	Comment
Group	4	I	N	n/a	2355	Group Definition

Sequence						sequence of this record
Next Group Sequence	4	1	N	n/a	1225	The sequence number of the group following this Group Definition sequence number
Unused	4	В	n/a	n/a		
Group Code	4	I	N	n/a	21	Code representing this group
Next Margin	8	D	N	n/a	1245.00	The next margin value on this group
Group Description	60	Р	AN	n/a	MAR JUN FBWC	The string Description of this group

Total Length: 84 Bytes

9.26 Fee data - Number 79

The Fee Data indicates the fee structure for a particular scenario. The additional sequence numbers mentioned here (Assigned, Early Leg etc) indicate further breakdown of fee amounts applicable to those further scenarios. The Fee Sequence is reference by Instruments and thus instruments have fee amounts as per the structure defined in this layout.

Name	Length	Туре	Description	Case	Example	Comment
Fee Sequence	4	I	N	n/a	2355	Fee sequence number of this record
Fee Calculation Sequence	4	I	N	n/a	1225	The sequence number of the fee calculation data sequence
Aggressed Sequence	4	I	N	n/a	1287	Fee Data Sequence which defines fee breakdown for aggressed transactions.
Assigned sequence	4	I	N	n/a	2211	Fee Data Sequence which defines fee breakdown for assignment transactions.
Equal and opposite sequence	4	I	N	n/a	2548	Fee Data Sequence which defines fee breakdown for equal and opposite transactions.
Early leg sequence number	4	I	N	n/a	2345	Fee Data Sequence which defines fee breakdown for early leg transactions.
Option Abandon Sequence number	4	I	N	n/a	457	Fee Data Sequence which defines fee breakdown for option abandon transactions.
Option Exercise Sequence number	4	Ι	N	n/a	457	Fee Data Sequence which defines fee breakdown for option exercise transactions.
Late leg sequence	4	I	N	n/a	456	Fee Data Sequence which defines fee breakdown for late leg transactions.
Report Only	4		N	n/a	5644	Fee Data Sequence

sequence number						which defines fee breakdown for report only transactions.
Roll forward sequence number	4	I	N	n/a	5644	Fee Data Sequence which defines fee breakdown for roll forward transactions.
Tripartite sequence number	4	I	N	n/a	5644	Fee Data Sequence which defines fee breakdown for tripartite transactions.
Fee scale number	4	I	N	n/a	5	The record in the fee scale data set that indicates the scale of this fee
Nominal	4	I	N	n/a	20000	This is the nominal of the contract that this fee scale applies to
Fee	8	D	N	n/a	12.50	The fee value
Fee Minimum	8	D	N	n/a	10.50	The Min fee value
Fee Maximum	8	D	N	n/a	15.50	The Max fee value
Fee Description	50	Р	AN	n/a	Fee for	Fee Description
Future Use	4	ı	N	n/a		For Future Use
Future Use	4	I	N	n/a		For Future Use
Is Discount	1	В	N	n/a	0 – False 1 - True	Indicates if this fee is a discount fee or not.

Total Length: 139 Bytes

9.27 Fee scale data - Number 80

Fee Scales are to be implemented in future, and as a result the description will be updated when the scaling of fees becomes necessary.

Name	Length	Туре	Description	Case	Example	Comment
Fee Scale	4	1	N	n/a	2355	Fee Scale sequence
Sequence						number of this record
Fee Scale	4	I	N	n/a	1225	The sequence number of
Number						the fee calculation date
						sequence
Scale	4	I	N	n/a	1287	number of this fee scale
Scale Value	8	D	N	n/a	48.00	Scale value in decimals

Total Length: 20 Bytes

9.28 Fee Calculation data - Number 81

Fee Calculations provide a description for the Fee Data. This description provides additional information for the calculation of fees.

Name	Length	Type	Description	Case	Example	Comment
Fee	4	I	N	n/a	2355	Fee Calculation
Calculation						sequence number of
Sequence						this record
Fee	4	I	N	n/a	1225	The sequence number
Calculation						of the fee calculation
Number						date sequence

Fee	100	Р	AN	n/a	Fee for	Fee calculation
calculation					WMAZ	Description
Description						•

Total Length: 108 Bytes

9.29 Transfer Client Member data - Number 83

The Transfer Client Member Data indicates the transfers of clients to other members. Included in this definition is the date the transfer is to be effected, and the new member sequence to which the client is to be transferred to.

Name	Length	Туре	Description	Case	Example	Comment
Transfer Client Member sequence	4	I	N	n/a	12	Sequence number of the transfer client member
Client Code	7	Р	AN	U	ABC123	The client code to be transferred
Dealer Code Responsible	4	Р	A	U	ABC	The dealer code of the responsible dealer
Member Code Original	5	Р	AN	U	AAAA	Member code of the original member
New Member Code	5	Р	AN	U	BBBB	Member code of the new member
Processed	1	В	N	n/a	1 – True 0 – False	This Boolean value indicates if the transfer has been done yet.
Transfer date	2	I	N	n/a	18543	Date on which the transfer will take place.
Transfer Margin	8	D	N	n/a	1250.00	Margin transferred with processing of transfer

Total Length: 36 Bytes

9.30 Transfer Client data - Number 82

The Transfer Client Data indicates the transfer of client accounts to new client accounts. Included in this layout is the date the transfer is to be effected, and the new Client Sequence, to which this client is to be transferred to.

Name	Length	Type	Description	Case	Example	Comment
Transfer Client sequence	4	I	N	n/a	12	Sequence number of the transfer client
New Client Sequence	4	I	N	n/a	1225	The sequence number of the new client in the client data retrieval
Original Client Sequence	4	1	N	n/a	546	The sequence number of the original client in the client data retrieval
Transfer Client	4	I	N	n/a	5465	The sequence number of the Transfer client in the client data retrieval
Transfer date	2	I	N	n/a	18432	Date on which the transfer will take place.

Total Length: 18 Bytes

9.31 Transfer Member data - Number 84

The Transfer Member Data indicates the transfer of Member accounts to new Member accounts. Included in this layout is the date on which this transfer is to be effected, and the new Member Sequence to which the member is transferred to.

Name	Length	Туре	Description	Case	Example	Comment
Transfer Member sequence	4	1	N	n/a	12	Sequence number of the transfer Member
New Member Sequence	4	I	N	n/a	1225	The sequence number of the new member in the member data retrieval
Original Member Sequence	4	I	N	n/a	546	The sequence number of the original member in the member data retrieval
Transfer member	4	I	N	n/a	5465	The sequence number of the Transfer member in the member data retrieval
Transfer date	2	I	N	n/a	18543	Date on which the transfer will take place.

Total Length: 18 Bytes

9.32 Transfer Member Clearing member data – Number 85

The Transfer Member Clearing Member Data indicates the transfer of Member accounts to new Clearing Members. Included in this layout is the date the transfer is to be effected, and the New Clearing Member Sequence of the member.

Name	Length	Type	Description	Case	Example	Comment
Transfer Clearing Member sequence	4	I	N	n/a	12	Sequence number of the transfer Clearing Member
Member Code	4	Р	AN	U	AAAA	Member code to be transferred
Original Clearing Member Code	6	Р	A	U	AAAAC	Clearing member code of the original clearing member.
New Clearing Member Code	6	Р	A	U	BBBBC	Clearing member code of the new clearing member
Processed	1	В	N	n/a	1 – True 0 – False	Transaction processed
Transfer date	2	I	N	n/a	18764	Date on which the transfer will take place.
Transfer Margin	8	D	N	n/a	1250.00	Margin transferred when processing the transfer

Total Length: 31 Bytes

9.33 Physical Grade data – Number 73

The Physical Grade Data indicates the Grades applicable to Agricultural Product Instruments. These grades are used in the delivery and capturing of silo certificates.

Name	Length	Type	Description	Case	Example	Comment
Grade	4	1	N	n/a	1	Grade Sequence
Sequence						
Instrument	4	I	N	n/a	45	Instrument sequence
Sequence						of grade
Grade Code	5	Р	AN	U	WEAT	Code of grade
Grade	100	Р	AN	n/a	Grade of	Grade Description of
Description					wheat	this sequence

Total Length: 113 Bytes

9.34 Silo Owner data - Number 72

The Silo Owner Data indicates the details for Silo Owners. These Silo Owners are used in the capturing of silo certificates and delivery.

Name	Length	Type	Description	Case	Example	Comment
Silo Owner Sequence	4	I	N	n/a	2342	Sequence of owner
Certificate Start Range	4	I	N	n/a	9996245	This is the starting range of this set of certificates
Certificate End Range	4	I	N	n/a	9999999	This is the ending range of this set of certificates
`Silo Owner Code	10	Р	AN	n/a	EMPANGENI	This the code of the owner
Silo Owner Name	52	Р	AN	n/a	Empangeni Silo	This is the name of the owner

Total Length: 74 Bytes

9.35 Silo Location data - Number 71

The Silo Location Data indicates the details of Silo Locations. A Silo Location is reference by a Silo Owner. These Silo Locations are used in the capturing of silo certificates and delivery.

Name	Length	Type	Description	Case	Example	Comment
Silo Location	4	1	N	n/a	3241	Silo Location
Sequence						Sequence
Silo Owner	4	ı	N	n/a	525	Silo owner
Sequence						Sequence
Silo Location	10	Р	N	n/a	VRYHEID	Code of silo
Code						location
Silo Location	52	Р	N	n/a	Vryheid	Name of silo
Name					Silo	Location

Total Length: 70 Bytes

9.36 Delivery Notices data - Number 68

The Delivery Notices Data indicate the delivery notices captured for a particular Delivery Date. This information includes an array of Silo Certificates that were delivered against this delivery notice.

Name	Length	Туре	Description	Case	Example	Comment
Physical	4	1	N	n/a	456465	Physical Delivery
Delivery						Sequence
Sequence						
Member	4	1	N	n/a	4554	Member sequence
Sequence						
Client	4	I	N	n/a	454	Client Sequence
Sequence						
Contract Date	4	I	N	n/a	4546	Contract Date
Sequence						sequence
Silo Receipt	100*4	I	N	n/a	7898,7845	Silo receipt sequences
Sequence						to be delivered
Delivery Date	3*4	I	N	n/a	2006,6,13	Delivery Date
Notice Date	3*4	I	N	n/a	2006,6,14	Notice Date
Nominal	4	1	N	n/a	10000	Nominal of delivery
Quantity	4	1	N	n/a	54	Quantity of delivery
Delivery	20	Р	AN	U	456473	Delivery notice
Notice						reference number
reference						
number						
Allocated	7	Р	AN	U	ABC123	Indicates either a
EFP						member or client code
						to which this delivery
						was allocated as EFP

Total Length: 475 Bytes

9.37 Delivery Notices Report (Number 87) and Allocation Notices Report (Number 86) data

The Delivery Notice Report and Allocation Notice Report provide a summary of deliveries and allocations done for a particular delivery or allocation date respectively.

Name	Length	Туре	Description	Case	Example	Comment
Delivery Notice reference number	20	Р	AN	U	AD456473	Delivery notice reference number
Client Code	7	Р	AN	U	ABC123	Client Code on Delivery or Allocation Notice
Member Code	6	Р	AN	U	ABCD	Member Code on Delivery or Allocation Notice
Clearing Member Code	6	Р	AN	U	ABCDC	Clearing Member Code on Delivery or Allocation Notice
Delivery Date	3*4	1	N	n/a	2006,6,23	Delivery Date
Notice Date	3*4	1	N	n/a	2006,6,24	Notice Date
Instrument	5	Р	A	U	SOYA	Instrument Delivered
Expiry Date	3*4	I	N	n/a	2006,6,20	Contract Expiry Date
Nominal	4	I	N	n/a	54	Nominal of delivery
Quantity	4		N	n/a	54	Quantity of delivery

Certificate Number	4	I	N	n/a	456473	Certificate Number to be delivered or allocated
Electronic	1	В	N	n/a	1 – True 0 – False	Boolean value indicating if receipt is electronic or paper
Certificate Quantity	4	I	N	n/a	21	Quantity of silo certificate
Silo Owner Code	11	Р	AN	n/a	EMPANGENI	This the code of the owner
Silo Location Name	53	Р	AN	n/a	Vryheid Silo	Name of silo Location
Storage Paid Date	3*4	I	N	n/a	2006, 6, 12	Date up until which storage was paid.
Storage Discount	8	D	N	n/a		Storage discount applicable
Location Discount	8	D	N	n/a		Location discount applicable
Grade Discount	8	D	N	n/a		Grade discount applicable
Origin Discount	8	D	N	n/a		Origin discount applicable
VAT	8	D	N	n/a		VAT amount applicable
Total Discount	8	D	N	n/a		Total discount applicable
Closing Price	8	D	N	n/a		Closing price on contract delivered
Basis Premium	8	D	N	n/a	25.25	Indicates the premium at which Silo Auction closed at.

Total Length: 237 Bytes

Note: Allocation Notice Reports are referenced by the Notice Date Parameter, Delivery Notice Reports are referenced by the Delivery Date Parameter.

9.38 Certificate Origin data – Number 75

The Certificate Origin Data indicates the origin of agricultural products. This information is used in the capturing of silo certificates and deliveries.

Name	Length	Туре	Description	Case	Example	Comment
Sequence of	4	1	N	n/a	21347	Origin sequence
Origin						
Instrument	4	I	N	n/a	243	Sequence of
Sequence						instrument
Country Name	50	Р	N	n/a	SWAZILAND	Name of origin
						country

Total Length: 58 Bytes

9.39 Silo Certificates - Number 69

The Silo Certificates Data indicates the silo certificates loaded by a user.

Name	Length	Туре	Description	Case	Example	Comment
Sequence of Silo Certificate	4	I	N	n/a	223	When editing a silo certificate this should be the sequence of the certificate
Certificate number	4	I	N	n/a	12348	Silo Certificate number
Silo Owner Sequence	4	I	N	n/a	123457	Silo Certificate owner number
Silo Location Sequence	4	I	N	n/a	54546	Silo Certificate location number
Delivery Notice Sequence	4	I	N	n/a	5645	Delivery Notice Number
Instrument Sequence	4	I	N	n/a	4564	Instrument table sequence of this certificate
Grade Sequence	4	I	N	n/a	544546	Grade sequence number
Origin Sequence	4	I	N	n/a	1346	Sequence of Origin
Member Sequence	4	I	N	n/a	64	Sequence number of certificate member from member data
Unused	4	В	n/a	n/a		
Status	1	С	A	U	R – Ready for delivery V – Verified D – Delivered E – Error Blank – unknown N - Not Verified	Status of certificate
Quantity	4	I	N	n/a	45	Quantity on certificate
Storage Paid Date	3*4	I	N	n/a	2006,6,23	Date up until which storage has been paid.
Electronic paper	1	В	N	n/a	1-True 0-False	Is the certificate paper based
Issued Date	3*4	I	N	n/a	2006,6,23	Date the certificate was issued.
Original Depositor	50	Р	AN	U		Name of original depositor

Total Length: 120 Bytes

9.40 Daily Account Summary - Number 70

The Daily Account Summary is available to Clearing Member users only. This data gives a breakdown of the margin and fee calculated by the exchange at the end of day.

Name	Length	Type	Description	Case	Example	Comment
Client Code	7	Р	AN	U	XYZ123	Client Code
Nightly Run Date	2	1	N	n/a	11245	Dos date of
						Nightly Run
Fee	8	D	N	n/a	14.00	Fee Charged
Supplementary Fee	8	D	N	n/a	122.00	Supplementary

Discount 8 D N n/a 12.00 Discounch charged charged charged Margin 8 D N n/a 1100000.00 Margin a charged Previous Margin 8 D N n/a 11.0 Previous Margin a charged Mark To Market 8 D N n/a 25600.00 MTM and and a charged Rate 8 D N n/a 25600.00 MTM and and a charged Clearing member 6 P AN U LOUIC Clearing member Descript Clearing member second name 52 P AN U/L Bank of South Africa LT Second Clearing member Descript Member Code 6 P AN U/L Loui member Member Descript Member name 52 P AN U/L Koos Visagie Client Descript Client name 52 P AN U/L Koos Visagie Client Descript VAT Registration Number P N n/a 0114552948	
Margin 8 D N n/a 1100000.00 Margin a Previous Margin a Previous Margin a Namber Mark To Market 8 D N n/a 25600.00 MTM and Africa Scott And Africa Scott And Africa Scott And Africa Scott And Africa Africa Scott And Africa Africa Scott And Scott And Africa Scott And Sc	
Previous Margin8DNn/a11.0Previous Margin and Margin	
Mark To Market8DNn/a25600.00MTM and and an analysisRate8DNn/a11.25Rate characteristicsClearing member6PANULOUICClearing member memberClearing member name52PANU/LBank of South AfricaClearing member DescriptClearing member second name52PANU/LBank of South Africa LTSecond Clearing member DescriptMember Code6PANULOUIMember Member DescriptMember name52PANU/LLoui member Member DescriptClient name52PANU/LKoos Visagie Client DescriptVAT Registration Number20PNn/a12345678VAT Registra NumberTelephoneNumber124PNn/a0114552948Primary Contact numberFax Number24PNn/a0114552866Fax num	
Mark To Market8DNn/a25600.00MTM anRate8DNn/a11.25Rate characteringClearing member6PANULOUICClearing member memberClearing member name52PANU/LBank of South AfricaClearing member DescriptClearing member second name52PANU/LBank of South Africa LTClearing member DescriptMember Code6PANULOUIMember DescriptMember name52PANU/LLoui member Member DescriptClient name52PANU/LKoos Visagie Client DescriptVAT Registration Number20PNn/a12345678VAT Registra NumberTelephoneNumber124PNn/a0114552948Primary Contact numberFax Number24PNn/a0114552866Fax num	
Rate8DNn/a11.25Rate charactering memberClearing member name52PANULOUICClearing member memberClearing member second name52PANU/LBank of South AfricaClearing member DescriptClearing member second name52PANU/LBank of South Africa LTClearing member DescriptMember Code6PANULOUIMember DescriptMember name52PANU/LLoui member Member DescriptClient name52PANU/LKoos Visagie Client DescriptVAT Registration Number20PNn/a12345678VAT Registra NumberTelephoneNumber124PNn/a0114552948Primary Contact numberFax Number24PNn/a0114552866Fax num	
Clearing member6PANULOUICClearing member memberClearing member name52PANU/LBank of South AfricaClearing member DescriptClearing member second name52PANU/LBank of South Africa LTSecond Clearing member DescriptMember Code6PANULOUIMember DescriptMember name52PANU/LLoui member Member DescriptClient name52PANU/LKoos Visagie Client DescriptVAT Registration Number20PNn/a12345678VAT Registra NumberTelephoneNumber124PNn/a0114552948Primary Contact numberFax Number24PNn/a0114552866Fax num	
Clearing member name	
Clearing member name52PANU/LBank of South AfricaClearing member DescriptClearing member second name52PANU/LBank of South Africa LTSecond Clearing member DescriptMember Code6PANULOUIMember DescriptMember name52PANU/LLoui member Member DescriptClient name52PANU/LKoos Visagie Client DescriptVAT Registration Number20PNn/a12345678VAT Registration NumberTelephoneNumber124PNn/a0114552948Primary Contact numberFax Number24PNn/a0114552866Fax num	
name	
Clearing member second name 52 P AN U/L Bank of South Africa LT Clearing member Descript Member Code 6 P AN U/L Loui member Descript Member name 52 P AN U/L Loui member Descript Client name 52 P AN U/L Koos Visagie Client Client Descript VAT Registration Number TelephoneNumber1 24 P N n/a 0114552948 Primary Contact number Fax Number 24 P N n/a 0114552866 Fax num	
second name Africa LT Clearing member Descript Member Code Member name 52 P AN U/L Loui member Member Descript Client name 52 P AN U/L Koos Visagie Client Descript VAT Registration Number TelephoneNumber1 24 P N N N/a O114552948 Primary Contact number Fax Number Africa LT Clearing member Descript Member Member Member Member Member Member Member Nember Nember Africa LT Clearing member Member Nember Nember No n/a O114552948 Primary Contact number Fax Number Africa LT Clearing member Member Member Nember Nember No n/a O114552948 Frimary Contact number Fax Number Africa LT Clearing member Member Nember Nember No n/a O114552948 Frimary Contact number Fax Number Africa LT Clearing member Nember	
Member Code6PANULOUIMember DescriptMember name52PANU/LLoui memberMember DescriptClient name52PANU/LKoos Visagie Client DescriptVAT Registration Number20PNn/a12345678VAT Registration NumberTelephoneNumber124PNn/a0114552948Primary Contact numberFax Number24PNn/a0114552866Fax num	
Member Code6PANULOUIMember MemberMember name52PANU/LLoui memberMember DescriptClient name52PANU/LKoos Visagie Client DescriptVAT Registration Number20PNn/a12345678VAT Registration NumberTelephoneNumber124PNn/a0114552948Primary Contact numberFax Number24PNn/a0114552866Fax num	
Member Code6PANULOUIMemberMember name52PANU/LLoui memberMemberClient name52PANU/LKoos Visagie ClientClient DescriptVAT Registration Number20PNn/a12345678VAT Registra NumberTelephoneNumber124PNn/a0114552948Primary Contact numberFax Number24PNn/a0114552866Fax num	
Member name52PANU/LLoui member DescriptMember DescriptClient name52PANU/LKoos Visagie ClientClient DescriptVAT Registration Number20PNn/a12345678VAT Registration NumberTelephoneNumber124PNn/a0114552948Primary Contact numberFax Number24PNn/a0114552866Fax num	
Client name 52 P AN U/L Koos Visagie Client VAT Registration Number 20 P N n/a 12345678 VAT Registration Number P N n/a 0114552948 Primary Contact number Fax Number 24 P N n/a 0114552866 Fax num	
Client name 52 P AN U/L Koos Visagie Client Descript VAT Registration Number 20 P N n/a 12345678 VAT Registra Number TelephoneNumber1 24 P N n/a 0114552948 Primary Contact number Fax Number 24 P N n/a 0114552866 Fax num	
VAT Registration Number 20 P N n/a 12345678 VAT Registration Number 1 24 P N n/a 0114552948 Primary Contact number Fax Number 24 P N n/a 0114552866 Fax num	ion
VAT Registration Number20PNn/a12345678VAT Registra NumberTelephoneNumber124PNn/a0114552948Primary Contact numberFax Number24PNn/a0114552866Fax num	ion
Number TelephoneNumber1 24 P N n/a 0114552948 Primary Contact number Fax Number 24 P N n/a 0114552866 Fax num	1011
TelephoneNumber1 24 P N n/a 0114552948 Primary Contact number Fax Number 24 P N n/a 0114552866 Fax num	
TelephoneNumber1 24 P N n/a 0114552948 Primary Contact number Fax Number 24 P N n/a 0114552866 Fax num	
Fax Number 24 P N n/a 0114552866 Fax num	
Fax Number 24 P N n/a 0114552866 Fax num	
Fax Number 24 P N n/a 0114552866 Fax num	
Fax Number 24 P N n/a 0114552866 Fax num	
	nber
Physical Address 50 P AN U/L 10 Boom St Address	field 1
	<i></i>
Physical Address1 50 P AN U/L Empangeni Address	field 2
Physical Suburb 50 P N n/a Nyala Suburb	
address	
aduless	
Physical City 50 P N n/a Johannesburg City in a	ddress
Thysical dity of the transfer	<u></u>
Postal Code1 15 P N n/a 1068 Postal c	ode
Client second name 52 P AN U/L Buuren Client Second name 52 P AN Client Name 52 P	econd
Name	
Transfer Margin 8 D N n/a Transfer	
margin	
Net Payment 8 D N n/a Net Pay	
Net Payment 8 D N n/a Net Pay	mont
Dividend Payment 8 D N n/a 10.50 Indicates	ment
dividend	
amount	s the
was paid	s the
	s the which

Total Length: 644 Bytes

9.41 Client Detail - Number 66

The Client Detail Data provides additional detail for clients. This information includes contract, and address information for a particular Client Sequence.

Name	Length	Туре	Description	Case	Example	Comment
Client	4	1	N	n/a	2422	For Updates
Sequence						the sequence
						number of the
						client is
						required
Master Client	4	1	N	n/a	6223	If this client is a
Sequence						sub account for
						another client,
						that client's
						sequence
						number is
NA l	4		N.I.	- 1-	007	required.
Member	4	I	N	n/a	267	The sequence
Sequence						number of the
Member	6	Р	AN	U	ABMN	member. The member
Code	0		AIN	U	ADIVIIN	code of the
Code						member to
						which this client
						is registered
Foreign Client	1	В	N	n/a	1 – True	Indicates if this
l orongin omenic				, &	0 – False	is a foreign
						client or not.
Client Code	7	Р	AN	U	ABC123	Client code for
						this client
Unused	8	n/a	n/a	n/a		Not used in
						request
ID Number	15	Р	AN	n/a	5504122775089	The ID Number
						of the client, if
						this client is an
December	4.5	_	A N I	- 1-	4444007	individual.
Passport Number	15	Р	AN	n/a	1441267	Passport Number for
Number						foreign client
VAT	51	Р	AN	n/a	23-555531-232	VAT
Registration	31	F	AIN	II/a	25-555551-252	Registration
Number						number for
T GITTE OT						non-individuals,
						example
						companies.
Client Name	51	Р	Α	n/a	Joe Soap	Name of client.
Client Second	53	Р	Α	n/a	Private	Second name
Name					Investment	of client.
					Services	
Postal	11	Р	N	n/a	2411	Postal Code of
Address						the address
Postal Code						supplied for
DI	44	Б	A N I	. 1	4400	postal address
Physical	11	Р	AN	n/a	4162	Postal Code of
Address						the address
Postal Code						supplied for
						physical

						address
Telephone Number	25	Р	AN	n/a	(011)222-3341	Telephone number at which the client can be contacted
Alternate Telephone Number	25	P	AN	n/a	(011)335-6331	An alternate telephone number at which the client can be contacted.
Fax Number	25	Р	AN	n/a	(011)452-2221	Fax number at which the client can be contacted.
Physical Address	51	Р	AN	n/a	4 Exchange Square	First line of physical address
Physical Address Line 2	51	Р	AN	n/a	Gwen Lane	Second line of physical address
Physical Address Suburb	21	Р	AN	n/a	Sandton	Suburb of physical address
Physical Address City	31	Р	AN	n/a	Johannesburg	City of physical address
Postal Address	51	Р	AN	n/a	4 Exchange Square	First line of postal address
Postal Address Line 2	51	Р	AN	n/a	Gwen Lane	Second line of postal address
Postal Address Suburb	21	Р	AN	n/a	Sandton	Suburb of postal address
Postal Address City	31	Р	AN	n/a	Johannesburg	City of postal address
Email Address	51	Р	AN	n/a	joesoap@jse.com	Email address at which client can be contacted
Compliance Officer Name	51	P	A	n/a	Joe Soap	Name of the compliance officer for the member firm.
Discretionary Managed	1	В	N	n/a	1 – True 0 – False	Indicates if this client is discretionarily managed or not.
Date Of Birth	3*4	I	N	n/a	2006,8,24	Date of birth in format: 2006, 8, 24
Client's Bank Account Number	19	Р	AN	n/a	241122	Bank account number for client
Multiplication Factor	4	I	N	n/a	100	Multiplication factor for foreign clients

Swift Code	13	Р	AN	n/a	2411-23	Swift code used by client. BIC Code
Registration Number	21	Р	AN	n/a	34223-443	Registration number for non-individuals e.g. CCs
Income TAX Number	21	Р	AN	n/a	42551-533	Income tax number of client
Is an Update	1	В	N	n/a	1 – True 0 – False	Indicates if this record is an update, or not.
Is an Individual	1	В	N	n/a	1 – True 0 – False	Indicates if this client is an individual or not.
Electronic Account Number	30	P	AN	n/a	4224666	Electronic account number used on delivery notice system for agricultural deliveries.
Is Electronic	1	В	N	n/a	1 – True 0 – False	Indicates if this client can receive electronic delivery notices or not.
Proof of Residence Supplied	1	В	N	n/a	1 – True 0 – False	Indicates if proof of residence has been supplied by client, or not.
Proof of Registration Supplied	1	В	N	n/a	1 – True 0 – False	Indicates if proof of registration has been supplied by client.
Date Client Loaded	3*4	I	N	n/a	2007,5,15	Date the client was loaded
Date Client Verified	3*4	I	N	n/a	2007,5,16	Date the client was verified
Is Staff Account	1	В	N	n/a	1 – True 0 – False	Indicates true or false if this client is a staff account
Clearing Member can change margin multiplier	1	В	N	n/a	1 – True 0 – False	Indicates if a client can change margin multiplier

Total Length: 878 Bytes

9.42 Exchange Announcements – Number 89

The Exchange Announcement data provides a list of announcements which were sent by the exchange for a particular trading day.

Name	Length	Туре	Description	Case	Example	Comment
Announcement Sequence	4	I	N	n/a	2422	Sequence number of the exchange announcement record
Announcement Date	3*4	1	N	n/a	2007,6,18	Date of the exchange announcement
Announcement Time	4	В	N	n/a	10, 54, 55, 0	Time of the exchange announcement
Announcement	255	Р	AN	n/a	"Market times have been extended"	Announcement as sent by the exchange

Total Length: 275 Bytes

9.43 Delivery Allocation data - Number 91

This data can be downloaded to reflect the position make up of a delivery notice.

Name	Length	Туре	Description	Case	Example	Comment
Delivery Notice Sequence Number*	4	I	N	n/a	5353	The Delivery Notice Sequence Number of the delivery notice.
Delivery Notice Allocation Sequence Number*	4	I	N	n/a	5353	The Delivery Notice Sequence Number of the delivery notice which was allocated to.
Member Sequence*	4	I	N	n/a	434	The Member Sequence of the member which holds the position. This can be the Branch Member Sequence number if the position is on the branch member account.
Client Sequence	4	I	N	n/a	1242	The Client Sequence of the client which holds the position, This can be 0, if not applicable.
Position Quantity*	4	I	N	n/a	53	The quantity of the position allocated to this principle on the delivery notice.
Sub Account	6	Р	AN	U	12, 13, 14	The sub account which holds the position. This can be empty, if not applicable.
Delivery Notice reference number	20	Р	AN	U	AD456473	Delivery notice reference number

Total Length: 26 Bytes

9.44 Delivery No Physical (Exchange for Physical) data – Number 90

This data can be downloaded to reflect the deliveries processed as exchange for physical.

Name	Length	Туре	Description	Case	Example	Comment
Delivery No Physical Sequence Number	4	I	N	n/a	5353	The Sequence Number of the delivery record.
Client Sequence	4	I	N	n/a	1242	The Client Sequence of the client which holds the position, This can be 0, if not applicable.
Member Sequence	4	I	N	n/a	434	The Member Sequence of the member which holds the position. This can be the Branch Member Sequence number if the position is on the branch member account.
Contract Date Sequence	4	I	N	n/a	1242	The contract date sequence number of the contract which was delivered.
Position Quantity	4	I	N	n/a	53	The quantity of the position delivered to this principle on the delivery
Sub Account	6	Р	AN	U	12, 13, 14	The sub account which holds the position. This can be empty, if not applicable.
Trade Date	3*4	I	N	n/a	2007, 08, 20	The date on which this delivery was processed.

Total Length: 38 Bytes

9.45 Options Traded data - Number 94

PLEASE NOTE: This data is on available on the Equity Derivatives Market

The Options Traded data shows a list of all option trades done on the market.

Name	Length	Туре	Description	Case	Example	Comment
Trade Date	2	I	N	n/a	5353	Date of the trade
Trade Time	4	В	N	n/a	10, 54, 55, 0	Time of the trade
Strike Sequence	4	I	N	n/a	434	Sequence Number of the strike data for the option trade.
Number of Contracts	4	I	N	n/a	1242	Quantity traded
Volatility	8	D	N	n/a	30.5	The volatility traded
Premium	8	D	N	n/a	2540.45	The premium traded
Origin	1	В	А	U	O or P	Indicates Origin of the trade, either 'O' for

			onscreen or 'P' for report
			only

Total Length: 31 Bytes

9.46 Early Valuations Data - Number 100

PLEASE NOTE: This message is used as follows on the markets:

EDM - Early valuations published at approximately 15h00 every trading day

APD - Early valuations published approximately 12h00 every trading day for the Grain instruments.

The early valuations data indicates the mark-to-market valuations of all contracts at a time before the official closing prices are made available.

Name	Length	Type	Description	Case	Example	Comment
Instrument	4	ı	N	n/a	1225	Instrument sequence
Sequence						number
Date	4	I	N	n/a	1455	Dates sequence
Sequence						number
Strike	4	I	N	n/a	6442	Strike sequence
Sequence						number
Days Close	8	D	N	n/a	19500.00	Early Mark-to-market
						price
Date	2	I	N	n/a	12533	Date of the price
Volatility	8	D	N	n/a	45	Future or Option
·						Volatility for this
						contract

Total Length: 30 Bytes

9.47 Dividend Payments Data - Number 101

The Dividend Payments Data indicates the dividends paid for a particular instrument.

Name	Length	Type	Description	Case	Example	Comment
Dividend Payment Sequence	4	I	N	n/a	1225	Sequence Number for this record
Contract Date Sequence	4	I	N	n/a	254	Sequence Number for the contract date on which dividends were paid.
Dividend Payment Date	2	I	N	n/a	12235	DOS Date of the date on which the dividend will be paid.
Dividend Declaration Date	2	I	N	n/a	12354	DOS Date on which the dividend was declared
EX Date	2	I	N	n/a	15455	DOS Date of the ex date of the dividend
Dividend	8	D	N	n/a	1.50	Amount of the divided paid
Dividend Declared	1	В	N	n/a	1- True, 0 - False	Indicates if the divided was declared or not

9.48 Client Member Margin Multiplier Data – Number 102

Name	Length	Туре	Description	Case	Example	Comment
Member	4	I	N	n/a	267	The sequence number
Sequence*						of the member
Client	4	I	N	n/a	1242	The Client Sequence of
Sequence						the client which the
						additional Margin is set.
Instrument	4	1	N	n/a	2523	Instrument Sequence of
Sequence*						instrument for which the
						Additional Margin is set.
Multiplication	8	D	N	n/a	150.00	Multiplication Factor to
Factor						use for the client.

Total Length: 20 Bytes

9.49 First Trade of the day - Number 103

This download will return the first trade of the day for each contract traded on the specified trade date.

Name	Length	Type	Description	Case	Example	Comment
Contract	20	Р	AN	n/a	FK921	The contract code of the
Code					ALSI	contract traded.
Traded	8	D	N	n/a	22350	The price at which the
Price						trade was done.
Traded	8	D	N	n/a	12.5	The rate at which the trade
Rate						was done. Applicable for
						option trades
Traded	4	В	N	n/a	10, 54,	Time at which the trade
Time					55, 0	occurred.

Total Length: 40 Bytes

9.50 Silo Certificate Auction Contract - Number 104

This download will return all contracts which are available for auction.

Name	Length	Туре	Description	Case	Example	Comment
Silo Auction Certificate Sequence	4	I	N	n/a	1	The Sequence Number for this auction contract
Silo Location Sequence	4	I	N	n/a	12	The sequence number of the silo location for this contract
Grade Sequence	4	I	N	n/a	12	The sequence number of the grade for this contract
Origin Sequence	4	I	N	n/a	13	The sequence number of the origin for this contract
Contract Date Sequence	4	I	N	n/a	564	The sequence number of the contract date for this contract

Instrument Sequence	4	I	N	n/a	56	The sequence number of the instrument for this contract
Quantity on offer	4	1	N	n/a	100	Indicates the number of tons on offer.
Best Bid Quantity	4	I	N	n/a	100	Indicates the number of tons for the current best bid
Best Premium	8	D	N	n/a	100.50	Indicates the best premium bid
High	8	D	N	n/a	100.50	Indicates the best premium dealt at the end of the auction
Low	8	D	N	n/a	90.5	Indicates the lowest premium dealt at the end of the auction
Volume Traded	8	D	N	n/a	90.5	Indicates the volume of contracts traded at the end of the auction
Depth	1264	Silo Auction Depth	n/a	n/a		

Total Length: 1328 Bytes

Silo Auction Depth

Name	Length	Type	Description	Case	Example	Comment
Number of Depths	4	I	N	n/a	5	Indicates the number of depths.
Array of Silo Auction Depth Elements	60 * 21	В	n/a	n/a		namber of deptile.

Length: 1264 Bytes

Silo Auction Depth Elements

Name	Length	Туре	Description	Case	Example	Comment
Silo Bid Sequence	4	I	N	n/a	5	The sequence number of an order placed on the auction
Member Code	5	Р	AN	U	AAAA	Indicates the member code for which this order belongs to
Bid Quantity	4	I	N	n/a	100	Indicates the quantity of the bid
Premium	8	D	N	n/a	1050.00	Indicates the premium of the bid

Length: 21 Bytes

9.51 Silo Certificate Auction Bid – Number 105

This message returns the details for auction bids which have been placed.

Name	Length	Туре	Description	Case	Example	Comment
Silo Bid Sequence	4	I	N	n/a	5	When entering an order this should be left 0. When deleting an order this should be the sequence number of the order you wish to delete.
Silo Auction Contract Sequence	4	I	N	n/a	12	Indicates the sequence number of the auction contract
Instrument Sequence	4	I	N	n/a	12	Indicates the sequence number of the instrument
Origin Sequence	4	I	N	n/a	16	Indicates the sequence number of the origin
Grade Sequence	4	I	N	n/a	2	Indicates the sequence number of the grade
Silo Location Sequence	4	I	N	n/a	45	Indicates the sequence number of the silo location
Member Code	5	Р	AN	U	AAAA	Indicates the member code of the order
Client Code	7	Р	AN	U	ABC123	Indicates the client code of the order
Sub Account	6	Р	AN	U	SUB01	Indicates the sub account code of the order
Quantity	4	I	N	n/a	100	Indicates the quantity of the order
Premium	8	D	N	n/a	1200.00	Indicates the premium of the order
Entered Date	3*4	I	N	n/a	2007, 08, 20	Indicates the date on which the order was placed
Allocated Quantity	4	I	N	n/a	10	Indicates the amount of contracts which were traded (allocated) after the auction closed.

Total Length: 70 Bytes

9.52 Options Concentration Risk - Number 107

This download will return the data for all the options on the market on which there is open interest.

Name	Length	Туре	Description	Case	Example	Comment
Instrument Sequence	4	I	N	n/a	5	Indicates the Instrument sequence number of this contract
Contract Date Sequence	4	I	N	n/a	12	Indicates the sequence number of the contract date
Strike	4		N	n/a	12	Indicates the sequence

Sequence						number of the strike
Open Interest	4	I	N	n/a	16	Indicates the number of open positions on this
						contract.

Total Length: 16 Bytes

9.53 Option Strategy Reference Data (108)

This information indicates what option strategies have been created for trading. To see all option strategies loaded, the reference data download (108) can be used.

Name	Length	Type	Description	Case	Example	Comment
Strategy Sequence	4	I	N	n/a	1	Used for output purposes and indicates the unique identifier for this strategy
Instrument Sequence	4	I	N	n/a	12	Indicates the instrument sequence number on which this strategy has been loaded
Buy or Sell	1	С	A	U	В	Indicates if this strategy is being bought or sold by the user which loaded it.
Net Premium	8	D	N	n/a	7592.63	Indicates the total net premium for this option strategy
Underlying Legs	10 * size of underlying (330)	В				
Strategy Name	255	Р	AN	n/a		For output purposes indicates the system generated name for this strategy

Total Length: 602

Underlying Leg

Name	Length	Туре	Description	Case	Example	Comment
Contract	20	Р	AN	n/a	FKB15 ALSI 28000 C	Indicates the name of the option or future leg of the underlying leg of this strategy
Buy or Sell	1	С	A	U	В	Indicates if this leg of the strategy is being bought or sold
Quantity	4	I	N	n/a	250	Indicates the number of

						contracts bought or sold for this leg of the strategy
Premium	8	D	N	n/a	17500	Indicates the premium used for this leg of the option strategy

Total Length: 33

9.54 Option Strategy Order Data (109)

To view option strategy orders entered by yourself, 109 can be used.

Name	Length	Туре	Description	Case	Example	Comment
Strategy Order Sequence	4	I	N	n/a	1	Indicates the order sequence for a strategy order
Strategy Sequence	4	I	N	n/a	1	Used for output purposes and indicates the unique identifier for this strategy
Member Code	5	Р	AN	n/a	AAAA	Indicates the member who has loaded this option strategy
Hold Over Date	2	I	N	n/a	12845	Allows the user to specify a good till day date for this strategy
Reference Number	10	P	AN	n/a	ABC123	Indicates a unique reference for your option strategy order
Additional Reference Number	10	Р	AN	n/a		Indicates an additional unique reference for your option strategy order
Underlying Legs	10 * size of underlying (560)	В				

Total Length: 591

Underlying Leg

Name	Length	Туре	Description	Case	Example	Comment
Contract	20	Р	AN	n/a	FKB15 ALSI 28000 C	Indicates the name of the option or future leg of the underlying

						leg of this strategy
Buy or Sell	1	С	A	U	В	Indicates if this leg of the strategy is being bought or sold
Quantity	4	I	N	n/a	250	Indicates the number of contracts bought or sold for this leg of the strategy
Volatility	8	D	N	n/a	25.6	Indicates the volatility used for this leg of the option strategy
Premium	8	D	N	n/a	17500	Indicates the premium used for this leg of the option strategy
Future Price	8	D	N	n/a	28520	Indicates the future price used for this leg of the option strategy. If this underlying leg is a future, then this should be the price at which the future is priced.
Principle	7	Р	AN	n/a	ABC123	Indicates the principle used for this leg of the option strategy

Total Length: 56

10. SSF Auto Quote

10.1 Auto Quote Message - Message type 121

In essence, the Auto Quote component is responsible for submitting a Bid message (message type 56) on behalf of a Trader. The parameters of this Bid message are calculated by using the current Buy and Sell quantities and prices (as received via JSESETS) and the parameters provided by the Trader (see table below).

To Start Quoting on a particular contract, the user would send this message with the Buy or Sell or Double parameter indicting the users quote option. To stop quoting on a particular contract this message can be used with a Buy or Sell or Double field with N (None). *Auto Quote Trading (Private) Message*

Name	Length	Type	Description	Case	Example	Comment
Contract Name*	20	Р	AN	U	FG503 ALSI	Indicates which instrument the user would like to autoquote on.
(B)uy Or (S)ell Or (D)ouble Or (N)one*	1	С	A	UL	В	Indicates what type of order should be submitted by the autoquote engine. N will stop quoting on a contract.
Deals Principal*	8	Р	A	U	ABC678	Indicates what principle should be used for orders submitted by the auto-quote engine.
User Reference*	10	P	AN	UL	MYREF001	Indicates what reference number should be used for orders submitted by the auto-quote engine
User Dealer*	4	Р	A	U	XXZ	Indicates what dealer code should be used for orders submitted by the auto quote engine.
User Member*	6	Р	A	U	AAAA	Indicates what member code should be used for orders submitted by the auto quote engine.
Buy Interest Rate	8	D	N	n/a	2	Indicates what interest should be added for buy orders submitted by the auto quote engine
Sell Interest Rate	8	D	N	n/a	2	Indicates what interest should be added for sell orders submitted by the auto quote engine.
Dividend*	8	D	N	n/a	1	The dividend portion of the price to subtract.
Trade Fee*	8	D	N	n/a	1	Fee portion per trade to be added to price calculated by auto

						quote engine as a rand amount.
Percent*	8	D	N	n/a	1	Fee portion to be added to the price as a percentage of price.
Quantity Factor*	8	D	N	n/a	50	Percentage of the underlying quantity to be quoted.
Contract Fee*	8	D	N	n/a	1	Fee portion per contract to be added to price calculated by auto quote engine as a rand amount.
Maximum Contracts*	8	D	N	n/a	20	This field displays the Maximum number of contracts that the user wants to trade.
Minimum Contracts*	8	D	N	n/a	2	This field displays the Minimum number of contracts that the user wants to trade.
Rebid Factor*	2	I	N	n/a	20	Amount which should be added or subtracted, depending on buy or sell, to the price one the first level has been traded.
Rebid Counts*	2	I	N	n/a	20	Number of times the auto quote engine should rebid on your behalf before stopping.
Total Contracts*	2	I	N	n/a	30	This field displays the total number of contracts that will be automatically dealt on behalf of the user.

Total Length: 127 Bytes

10.2 Subscription

10.2.1 Data Download of available Equity Contracts (File Type 29)

Please note that 29 is the identifier you need specify in the Request Data Header Message Type 36.

The Available Equity Instruments Data indicates what equity contracts are currently setup for auto quote.

Name	Length	Type	Description	Case	Example	Comment
Sequence of	4	1	N	n/a	1	Sequence number of
Equity						Equity instrument
SETS Code	4	Р	AN	U	DBR ,ABL	This is the 3 long
					etc,	instrument code from
						the equities market

Total Length: 8 Bytes

11. Futures Close Out Iteration Minute by Minute

11.0 Overview

The functionality provided by the exchange provides for the publishing of minute by minute prices of the index and the index constituents, as they are calculated during the futures close out iteration period.

These prices, together with a rolling average will then be published to users who have subscribed to receive this information. The user can select to start or stop receiving prices at any time during the futures close out iteration. The prices published will be from that minute onwards, and the average price published will be inclusive of the period already covered during the futures close out iteration, and will be up to date.

11.1 Subscription – Message Type 142

Users will be able to select to subscribe to the Index prices, or both the Index prices and the prices of each of the Index Constituents.

The subscription message can be used to subscribe or unsubscribe to receive futures close out prices. If the user would only like to see the values for the Index contracts they should only set the "Index Prices Subscription" field to True, and the "Index Constituent Prices Subscription" to False. At any time the user can select to stop or start receiving this information. The subscription message will be formatted as follows:

Name	Length	Type	Description	Case	Example	Comment
Index Prices Subscription	1	В	N	n/a	1 – True 0 - False	Indicates if you would like to subscribe to the Index values
Index Constituent Prices Subscription	1	В	N	n/a	1 – True 0 - False	Indicates if you would like to subscribe to the Index Constituent values

11.2 Futures Close Out Prices

Prices will be published in 2 formats, Index Prices and Index Constituent Prices. These are received independently of one another.

11.2.1 Index Price Item – Message Type 143

Name	Length	Type	Description	Case	Example	Comment
Index Code	10	Р	AN	U	J200	Code of the Index Contract
Time Interval	4	В	N	n/a	10, 54, 55, 0	Time of the index price
Index Value	8	D	N	n/a	20150.00	Value of this minutes index price
Index Rolling Average	8	D	N	n/a	21510.00	Latest average of the index contract

Total Length: 30 Bytes

11.2.2 Index Constituent Price Item – Message Type 144

Name	Length	Type	Description	Case	Example	Comment
Instrument	10	Р	AN	U	AGL	Alpha Code of the
Alpha Code						instrument

Time Interval	4	В	N	n/a	10, 54,	Time of the
					55, 0	constituent price
Constituent	8	D	N	n/a	20150.00	Value of this minutes
Value						constituent price
Constituent	8	D	N	n/a	21510.00	Latest average of
Rolling Average						the constituent
						contract

Total Length: 30 Bytes

12. Error and Information Messages

12.0 Information Message

Number	Message	Why	When Sent	To Who
100	Password changed successfully	When changing the password, indicates that the password was changed successfully.	After sending a message type 88	The user on the socket connection
102	Market Announcement	The exchange can broadcast an announcement	At the exchange's discretion	All connected socket connections
108	Generic Market Interaction message	Notifications to members about deals assigned to them and other deal messages		Appropriate users
116	Successful Client Loaded	Client successfully loaded	When adding a new client (message type 102)	The user on the socket connection
120	Your password expires in x days.	Message to indicate when your password expires.	When validating your login message (0)	The user on the socket connection
123	Mark to Market Rates is ready for download.	The mark to market rates have been added for today and are ready for download.	After the end of day procedures have been completed	To all connected users.
124	Daily Rates is ready for download.	The daily SAFEX rates have been added for today and ready for download.	After the daily rates have been inserted by the exchange.	To all connected users
126	The Re- Request service is currently un- available.	The current volume of re-requests being dealt with by the exchange	After sending message type 3	The user on the socket connection

	Please try again later.	has exceeded the allowed limit, and the users request can only be dealt with when that volume has been reduced to below the limit.		
127	Early Valuations are ready for download.	Indicates that the early valuation data is ready to download.	After the early valuation procedure is completed by the exchange.	Users on the EDM market.

12.1 Error Messages

Number	Message	Why	When Sent	To Who
2	Order quantity below minimum	The contract has been setup with a lotsize, and the bid quantity is below this	After sending a bid (message type 56)	The dealer who sent the bid message.
3	Bid on contract was not a multiple of the lotsize	The bid was entered for a contract which was setup with a lotsize, and the quantity was not a multiple of this.	After sending a bid (message type 56)	The dealer who sent the bid message.
7	Trading on this contract is only allowed between x and x	Order was placed on a contract which has not opened for trading.	After sending a bid (message type 56)	The dealer who sent the bid message.
8	Your bid initial margin exceeds your limit	The bid is for an order which exceeds the dealer's margin limit for this contract. This is determined by multiplying the initial margin of the contract by the quantity of the bid, and checking that against the dealer's limit.	This message is sent when a bid message is received. If the dealer's margin limit for this contract has been exceeded, this error message is returned immediately.	The dealer who sent the bid message.
12	Invalid data in bid message: number of orders exceeds limit	This message is sent when a user tries to send a bid message with the number of orders field which is greater than 10, or less than 0.	This message is sent when a bid message is received. If the number of orders is invalid, this error message is returned immediately.	The dealer who sent the bid message.

13	Invalid data in	This message is	This message is sent	The dealer who
13	bid message: Incorrect	sent when a user	when a bid message is received. If the	sent the bid message.
	contract name	message in which	contract name in any	eeeage.
	or contract	any one of the	of the orders is	
	doesn't exist	orders contains an invalid contract	invalid, this error is returned	
		name.	immediately.	
			,	
18	Could not find	Contract name		The dealer who
	index for contract x	specified is not in a valid format.		sent the message.
	667711 4667	valia formati		moodage.
19	Could not	Contract name	After entering a bid	The dealer who
	create strike	specified for the option contract was	on a new strike (message type 56)	sent the bid
		not valid.	(message type 30)	message.
20	Not a buy sell	The buy sell		The dealer who
	order	indicator specified was not valid, must		sent the bid message.
		be either B or S		message.
21	Invalid Order	Order type	After sending a bid	The dealer who sent the bid
	type	parameter in the bid message was	message (type 56)	message.
		incorrect.		oodago.
00	D: 1	-	A.C. 11 1 1 1	
22	Bid outside market limits	The bid placed was outside the market	After sending a bid message (type 56)	The dealer who sent the bid
	market mints	limits for this	message (type 50)	message.
		contract		J
24	Member does	Member code		The dealer who
24	not exist	specified does not		sent the bid
		exist.		message.
25	Oudent was not	Order tone	After conding a hid	The declar who
25	Order type not allowed	Order type parameter in the bid	After sending a bid message (type 56)	The dealer who sent the bid
	anowou	message is not	message (type oo)	message.
		allowed on this		
		particular contract		
26	Invalid client	Client code		The dealer who
	code	specified does not		sent the
		exist		message.
27	Not a valid	Member code		The dealer who
	member code	specified is not		sent the
		valid, must be 4		message.
		characters long		
28	Not a valid	Clearing Member		The dealer who
	clearing	code specified is		sent the
	member code	not valid, must be 5 characters and end		message.
		with a C		
00.0				
29, 30	Invalid front end	The version	After sending a login	The dealer who

	version	specified in the login message is	message	sent the message.
		not supported by the exchange		
31	Dealer does not belong to member	Dealer code specified is not a dealer for this member		The dealer who sent the message.
32	Cannot book deals for other members	The member code specified is not the same member as the logged in connection.		The dealer who sent the message.
33	Invalid Principal	Principle code supplied is not valid		The dealer who sent the message.
34	Member does not belong to clearing member	Member code specified is not a member of the clearing member		The dealer who sent the message.
35	Cannot book deals for other clearing members	The clearing member code specified is not the same clearing member as the logged in connection.		The dealer who sent the message.
36	X is not a client of member	Client code specified does not belong to logged in member		The dealer who sent the message.
37	Invalid counterparty	Counterparty specified is invalid, or does not exist		The dealer who sent the message.
39	Dealer not found	Dealer specified is not a dealer of the member		The dealer who sent the message.
40	Invalid cancel flag	Cancel flag specified is not valid, must be 0 - 5		The dealer who sent the message.
41	Invalid reference number	Reference number specified was invalid, must be 9 characters		The dealer who sent the message.
42	Instrument not found	Instrument specified does not exist		The dealer who sent the message.
43	Contract Date not found	Contract date specified does not exist		The dealer who sent the message.

44	Strike not found	Strike specified does not exist		The dealer who sent the message.
46	Dealer not a master dealer	The action specified can only be done by master dealers		The dealer who sent the message.
47	FOK/TOK order cannot be satisfied	This message indicates that a Fill or Kill, or Take or Kill order could not be satisfied, since the quantity available on the opposite side of the stack is not sufficient to satisfy the FOK or TOK execution constraint.	When a bid message is received with the FOK, or TOK flag set. The bid is validated, and if unsuccessful, the error will be returned.	The dealer who sent the bid message.
48	All or nothing not allowed	An all or nothing order was entered for a contract which does not allow all or nothing order	After sending a bid message (message type 56)	The dealer who sent the bid message.
49	Trading on this contract is closed	Each contract has an open time and a close time associated with it. If the time at which a bid or suspend message is received is before the open time, or after the close time, this message will be sent.	When a bid message or suspend/cancel message is received and the current time is outside contract open/close, then this message will be returned immediately.	The dealer who sent the bid or suspend/cancel message.
50	Order quantity below minimum	The contract has been setup with a lotsize, and the bid quantity is below this	After sending a bid (message type 56)	The dealer who sent the bid message.
51	Bid on contract was not a multiple of the lotsize	The bid was entered for a contract which was setup with a lotsize, and the quantity was not a multiple of this.	After sending a bid (message type 56)	The dealer who sent the bid message.
52	Invalid spread	Price of the spread or split order would create orders on the underlying which is invalid	After sending a bid message on a spread or split contract	The dealer who sent the bid message.
53	Odd Lots not allowed when underlying in auction	This message is sent when a bid message is received for an odd	This message is sent when a bid message is received for an odd lot order and the	The dealer who sent the bid message.

		lot order, and that contract is in auction.	contract is in auction. This error message is then returned immediately.	
54	Not allowed to change subscription	This dealer is not authorised to change subscription policy		The dealer who sent the message.
60	Limits specified must be positive	When setting limits for a dealer, the values specified can only be positive		The dealer who sent the message.
62	Principle Agency indicator is invalid	Principle Agency indicator entered was invalid. Must be either P or A		The dealer who sent the message.
63	Cannot suspend an order 1 minute before the end of Open Order Period	Cannot suspend an order after 1 minute before the end of the Open Order Period		The dealer who sent the message.
64	Spreads not allowed with underlying in auction	This message is sent when a user tries to put up a bid on a spread, or split contract, and either one of the contracts which make up the spread or split contract are in auction.	This message is sent when a bid message is received, and the underlying contract of a spread or split contract is in auction. This message is then sent immediately.	The dealer who sent the bid message.
66	Contract is suspended	The contract specified is currently suspended from trading	After sending a bid message	The dealer who sent the message.
67	Dealer code is empty	The dealer code specified was not filled in		The dealer who sent the message.
68	Incorrect price format	The price format specified is incorrect		The dealer who sent the message.
69	Strike cannot be loaded	The creation of the strike was unable to be completed		The dealer who sent the message.
70	Price cannot be less than zero	Price specified on this contract cannot be less than 0		The dealer who sent the message.
71	Quantity cannot be less or equal to zero	Quantity specified on this contract cannot be less than or equal to 0		The dealer who sent the message.
72	Must be a master dealer to perform this action	Action specified to be performed can only be completed by master dealers		The dealer who sent the message.
73	Contract not a valid contract	This message is sent when the	This message is sent if the contract name	The dealer who sent the

			1. 1	
		contract name in a message is not one which the system recognizes.	is invalid in any of the following message type: Display Update Request, Option Display Update Request, Bid Message, Suspend Message	message.
74	The active order selected cannot be found	The active order selected cannot be found in database	After sending a reduce message (message type 104)	The dealer who sent the message.
76	Cannot reduce an order 1 minute before end of Open Order Period	Orders submitted during Open Order period cannot be reduced, 1 minute before the end pf the Open Order Period	After sending a reduce message (message type 104)	The dealer who sent the message
77	Cannot resubmit an order 1 minute before end of Open Order Period	Orders suspended during Open Order Period cannot be resubmitted 1 minute before the end of Open Order Period	After sending a resubmit message (message type 27)	The dealer who sent the message
78	Cannot suspend this order until market opens.	Orders suspended during Open Order Period cannot be suspended until market open, if market open order period has closed	After sending a suspend message (message type 8)	The dealer who sent the message
80	This order type has not been enabled on this contract.	Order type specified has not been enabled.	After submitting multi bid message (message type 56)	The dealer who sent the message
81	Order quantity x is less than 1 on contract x	Order quantity submitted is less than 1	After submitting multi bid message (message type 56)	The dealer who sent the message
82	Price cannot be less than or equal to 0.	Order price submitted is less than 0 or equal to 0	After submitting multi bid message (message type 56)	The dealer who sent the message
83	This order cannot be deleted as it is currently active. Please use message 8.	You cannot use message type 15 to delete an active order.	After submitting cancel order (message type 15)	The dealer who sent the message
84	The From Sequence cannot be larger than the To Sequence.	You cannot specify an from sequence greater than the to sequence.	After submitting re- request message (message type 13)	The dealer who sent the message
87	Order sequence x cannot be found.	The order sequence number supplied could not be found in the database,	After cancelling a suspended order (message type 15)	The dealer who sent the message

101	Invalid	Password supplied	After logging in	The user on the
101	Password or	is incorrect, or date	(message type 0)	socket
	Incorrect Date	used as not correct	(meesage type s)	connection
103	Invalid Old	Password change	After sending a	The user on the
100	Password	contained the	message type 88	socket
	7 4337/014	incorrect old	l message type oo	connection
		password		COMMECTION
104	Submitted on	Submitted onscreen	After sending limit	The user on the
104	screen limit	limits exceed	change message	socket
	invalid	existing limit	(message type 6)	connection
105	Submitted	Submitted option	After sending limit	The user on the
103		limits exceed		
	option limit invalid		change message	socket
400		existing limit	(message type 6)	connection
106	Submitted	Submitted report	After sending limit	The user on the
	report only limit	only limits exceed	change message	socket
400	invalid	existing limit	(message type 6)	connection
109	Member does	Giving notice for	When doing a	The user on the
	not have	delivery on a	physical delivery	socket
	position on this	contract on which	(message type 128)	connection
	contract	you do not have a		
	<u> </u>	position	140	
110	Can only give	Giving notice for	When doing a	The user on the
	notice for	delivery on a long	physical delivery	socket
	delivery on a	position.	(message type 128)	connection
	short position			
111	Cannot give	Cannot give notice	When doing a	The user on the
	notice on	on certificate,	physical delivery	socket
	certificate,	because the	(message type 128)	connection
	because the	certificate is not the		
	certificate is not	same instrument as		
	the same	the delivery notice		
	instrument as			
	the delivery			
	notice			
112	Number of	Giving notice of	When doing a	The user on the
	contracts in	delivery for more	physical delivery	socket
	notice exceeds	than your position	(message type 128)	connection
	total position	allows		
113	Silo Certificate	Silo Certificate	When adding a new	The user on the
	Number is not	Number is not	silo certificate	socket
	within the valid	within the valid	(message type 129)	connection
	range for this	range for this silo		
	silo			
114	Invalid	When loading a	When adding a new	The user on the
	multiplication	client, the	client (message type	socket
	factor	multiplication factor	102)	connection
		must be either 100,		
		125, 150, or 170		
115	Contact Details	Contact details	When adding a new	The user on the
	error	supplied are invalid	client (message type	socket
			102)	connection
117	Market Period	The current market		The user on the
	Rule error	period does not		socket
		allow for the sent		connection
		message type		
118	You have no	Indicates you do not		All connected
-	rights to	have sufficient		sockets
	perform this	rights setup to send		. ,
	operation	this message		
	300.0001	o moodago		

119	Auction Notifications: "Contract xxx is entering an auction period." "Auction on contract xxx has been extended for 2 minutes." "Auction on contract xxx has been extended for 5 minutes." "Auction on contract xxx has contract xxx has closed."	Indicates the begin and end of an auction period		All connected sockets
121	Cannot delete a certificate which is ready for delivery or delivered.	The certificate which you are trying to delete has already been delivered or is ready for delivery.	After send a delete silo certificate message (136)	The user on the socket connection
122	Client doesn't belong to the member	The member-client combination for which the margin multiplier is set is not correct	When sending a 150 message	To the dealer
123	A Member must specify a multiplication factor for a client.	The client sequence field is 0 and a member is sending the message	When sending a 150 message	To the dealer
124	Members cant set the multiplication factor higher than what the clearing member specified	The multiplication factor for the client is higher than what was specified.	When sending a 150 message	To the dealer
125	Member Sequence must be filled in.	The member sequence is not sent with the message	When sending a 150 message	To the dealer
126	Multiplication factor cant be less than 1	The users is trying to set a multiplication factor that is less than 1	When sending a 150 message	To the dealer
1000	Generic Exception			

12.2 Market Period Announcements

Number	Message	Reason
102	Market online in 5 minutes	
102	Market online in 2 minutes	
102	Market online in 1 minute	
102	Market online (Download only)	Market has moved into a

		and the second of the Paris Co.
		session where no trading is
400	Made to a second to find the	possible only, file downloads.
102	Market opens in 5 minutes	
102	Market opens in 2 minutes	
102	Market opens in 1 minute	
102	Market open for trading	Market has moved into a
		session where trading is
		allowed.
102	Market closes in 5 minutes	
102	Market closes in 2 minutes	
102	Market closes in 1 minute	
102	Market closed (Admin period)	Market has moved into a
		session where no on-screen
		trading is possible only report
		only activity and deal
		management activities.
102	Market offline in 5 minutes	
102	Market offline in 2 minutes	
102	Market offline in 1 minute	
102	Market offline	Market has moved into a
		session where no system
		interaction is possible.
102	Market Open Order period in 5	
	minutes	
102	Market Open Order period in 2	
	minutes	
102	Market Open Order period in 1 minute	
102	Start of Market Open Order period	Market has moved into a
	•	session where pre-open
		trading is possible. During this
		period orders can be placed
		on the order book in
		preparation for market open

13. Appendix A: Links to algorithms

13.1 Encryption URL

http://www.schneier.com/blowfish-download.html

13.2 Compression URL

 $\underline{\text{http://www.programmersheaven.com/download/2215/download.aspx}}$

14. Distribution

List the names and divisions/departments of the persons to whom this document will be distributed. It is not necessary to include designations.

Name	Department
M. Janke	STT
Glenda De Wet	JSE
Arlette Macfarlane	JSE
Matthias Kempgen	JSE

15. Glossary

Term	Definition		
Α	Alpha only		
ACK	Acknowledgement		
AN	Alpha numeric		
В	The field is made up of 1 or more bytes of		
	type U		
С	Single character ASCII equivalent		
D	Intel/IEEE floating point 8 byte format		
FF	Hex for 255		
FOK	Fill or Kill		
1	Intel Integer format; the length is defined		
LZH	Compressed file format		
JSE DERIVATIVES MARKETS TRADING	Multiple Instrument Trading System		
SYSTEM REPLACEMENT			
MTM	Market to Market		
N	Numeric only - Default for types I.U.D		
NACK	Negative Acknowledgement		
NOB	Number of bids		
P	Pascal type string with leading length byte,		
	maximum length is the defined length – 1. All		
	strings in JSE DERIVATIVES MARKETS		
	TRADING SYSTEM REPLACEMENT are		
	represented in this manner		
TCP / IP	Transmission Control Protocol / Internet		
	Protocol		
TOK	Take or Kill		
U	Intel unsigned integer; the length is defined		
URL	Uniform Resource Locator		
XOR	Mathematical term for exclusive disjunction		
Information Subscriber	Those entities which will be subscribing to		
	the public data for their own use, and onward		
	redistribution to their external clients.		

16. Sign-Off

All parties signing this document acknowledge that they have read, understood and are committed to this document, including all attached schedules and diagrams.

Name:		Name:		_
Designation:		Designation:		
Project Role:	Project Sponsor	Project Role:	Project Owner	
Signature:		Signature:	_	
Date:		Date:		
Name:		Name:		
Designation:		Designation:		
Project Role:	A. N. Other	Project Role:	A. N. Other	
Signature:		Signature:		
Date:		Date:		