

Market Notice

Number:	Y1180
---------	-------

Date: 21 June 2013

<u>Currency Derivatives Market – 15h00 Rand Future Fixing</u>

There has been a request from the C.I.S (Unit Trusts) to become more involved in the Currency Derivatives Market. However in order for the C.I.S to become more involved they have raised a requirement for a 15h00 Currency valuation to make their involvement in the market possible.

Discussions took place during the Currency Derivatives Advisory Committee Meeting (held on the 27th of March 2013), and it has been agreed that the exchange will disseminate a second Currency **Rand Future Fixing Price** at 15h00 South African time.

The 15h00 Rand Future Fixing prices for all the listed currency pairs and expiries on Nutron will be displayed:

- ✓ Dollar/Rand;
- ✓ Euro/Rand and
- ✓ Pound/Rand;
- ✓ Australian Dollar/Rand
- ✓ Canadian Dollar/Rand
- ✓ Swiss Franc/Rand
- ✓ Japanese Yen/Rand
- √ New Zealand Dollar/Rand

The future price will be calculated as follows: The arithmetic average of each trade on the underlying spot price for a 5 minute period between 14h55 and 15h00 daily. Thereafter the average of the forward points at 15h00 is added to this average price to determine the closing value.

With effect from **Monday**, **24**th **of June 2013**, these currency future prices can be found on the Currency Derivatives Markets webpage as well as the Currency Derivatives trading system Nutron.

To access these prices on the **Currency Derivatives Webpage**, please click on the following link: http://www.jse.co.za/Markets/Currency-Derivatives-Market/Forex-Future-Early-Valuations.aspx



Company Secretary: GC Clarke

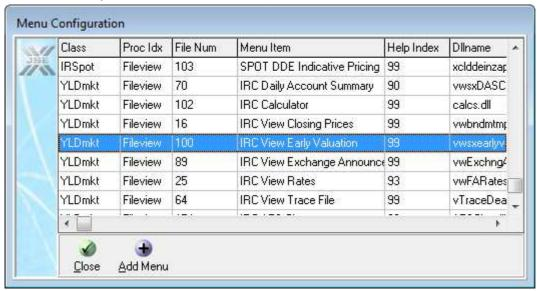
To view the 15h00 Rand Future Fixing price on Nutron:

Firstly the new config file will need to be copied to running directory in Nutron and this can be done as follows:

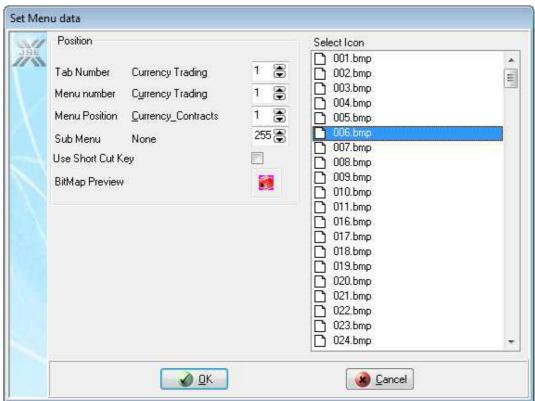
Please click on the following link: <u>Early Valuations Patch</u> and copy the cfg file to your running directory; click on "About"; "About" and then "Running Directory" and replace it with the new cfg file.

Once the file has been copied please, click on "Config", "Add views"

Select "IRC Early Valuation" and click on "add menu"



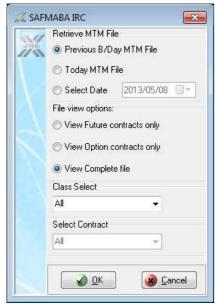
Select an icon and click "ok"



Just after 15h00 the following message will appear, informing the market that the **Rand Future Fixing** price is ready for download.



Under the main Nutron window, click on the icon "IRC Early Valuation" and the following screen will be displayed:



Select the appropriate criteria (as below) and click on "Ok"



The following screen will then be displayed, with the 15h00 future rand fixing:

Date	Contract	Closing Price	Volatility	Contract Name	Contract Dat
2013/05/31	14 JUN13 AU\$ / R	9.68710	000 000.0000	ZAAD	14 JUN13
2013/05/31	16 SEP13 AU\$ / R	9.75090	000 000.0000	ZAAD	16 SEP13
2013/05/31	13 DEC13 AU\$ / R	9.81240	000 000.0000	ZAAD	13 DEC13
2013/05/31	17 MAR14 AU\$ / R	9.87830	000 000.0000	ZAAD	17 MAR14
2013/05/31	14 DEC15 AU\$ / R	10.32690	000.00	ZAAD	14 DEC15
2013/05/31	14 JUN13 CAD / R	9.71350	000 000.0000	ZACA	14 JUN13
2013/05/31	16 SEP13 CAD / R	9.81970	000 000.0000	ZACA	16 SEP13
2013/05/31	14 JUN13 CNH / R	1.63030	000 000.0000	ZACR	14 JUN13
2013/05/31	16 SEP13 CNH / R	1.64260	000 000.0000	ZACR	16 SEP13
2013/05/31	14JUN13€/R	13.06450	000 000.0000	ZAEU	14 JUN13
2013/05/31	16 SEP13€/R	13.24480	000 000.0000	ZAEU	16 SEP13
2013/05/31	13 DEC13 € / R	13.41440	000 000.0000	ZAEU	13 DEC13
2013/05/31	17 MAR14 € / R	13.59800	000 000.0000	ZAEU	17 MAR14
2013/05/31	14 JUN13 CHF / R	10.49560	000 000.0000	ZAFR	14 JUN13
2013/05/31	16 SEP13 CHF / R	10.64450	000 000.0000	ZAFR	16 SEP13
2013/05/31	14JUN13£/R	15.23010	000 000.0000	ZAGB	14 JUN13
2013/05/31	16 SEP13 £ / R	15.42250	000 000.0000	ZAGB	16 SEP13
2013/05/31	13 DEC13 £ / R	15.60370	000 000.0000	ZAGB	13 DEC13
2013/05/31	17 MAR14 £ / R	15.79870	000 000.0000	ZAGB	17 MAR14
2013/05/31	14 JUN13 ¥ / R	0.09920	000 000.0000	ZAJY	14 JUN13
2013/05/31	16 SEP13 ¥ / R	0.10050	000 000.0000	ZAJY	16 SEP13
2013/05/31	14 JUN13 NZ\$ / R	8.11180	000 000.0000	ZANZ	14 JUN13
2013/05/31	16 SEP13 NZ\$ / R	8.17880	000 000.0000	ZANZ	16 SEP13
2013/05/31	14 JUN13 \$ / R MAXI	10.00980	000 000.0000	ZAUM	14 JUN13
2013/05/31	16 SEP13 \$ / R MAXI	10.14180	000 000.0000	ZAUM	16 SEP13
2013/05/31	13 DEC13 \$ / R MAXI	10.26470	000 000.0000	ZAUM	13 DEC13
2013/05/31	14JUN13\$/R	10.00980	000 000.0000	ZAUS	14 JUN13
2013/05/31	16 SEP13 \$ / R	10.14180	000 000.0000	ZAUS	16 SEP13
2013/05/31	13 DEC13 \$ / R	10.26470	000 000.0000	ZAUS	13 DEC13
2013/05/31	17 MAR14 \$ / R	10.39590	000 000.0000	ZAUS	17 MAR14
2013/05/31	13JUN14\$/R	10.51300	000 000.0000	ZAUS	13 JUN14
2013/05/31	15 SEP14 \$ / R	10.55360	000 000.0000	ZAUS	15 SEP14
2013/05/31	12 DEC14 \$ / R	10.59160	000 000.0000	ZAUS	12 DEC14
2013/05/31	14 DEC15 \$ / R	11.35000	000.00	ZAUS	14 DEC15
2013/05/31	14 JUN13 YUAN/R	1.48660	012.21	ZACY	14 JUN13
<u>@</u>					

If you have any questions, please feel free to contact the Currency Derivatives team on currencies@jse.co.za.

Warren Geers
GM – Bonds and Financial Derivatives
Yield-X

Tel: +27 11 520 7470 Fax: +27 11 520 7458

E-mail Address: warreng@jse.co.za

Distributed by the Company Secretariat +27 11 520 7591